Appendix A

ACADEMIC PERFORMANCE

A school becomes a candidate for Charter Revocation if it fails to meet 2 of the 3 academic standards below:

Eagle Academy Public Charter School met 8 out of 10 academic performance targets.

Overall, Eagle Academy Public Charter School met this criterion.

Eagle Academy showed improvement in 5 out of 9 academic targets, performance data was constant on two targets and performance decreased for the remaining two targets.

Overall, Eagle Academy Public Charter School met this criterion.

Eagle Academy came within 80% of the two fifth year targets that were missed.

Overall, Eagle Academy Public Charter School met this criterion.

NON-ACADEMIC PERFORMANCE

A school becomes a candidate for a Charter Warning if it fails to meet 2 of the 4 non-academic standards below:

Eagle Academy has five non-academic targets. The school met 3 out of 5 targets. Of the two targets missed, only one (for which no data was reported) did not exceed 80% of the school-wide average.

Overall, Eagle Academy Public Charter School did not meet this criterion.

Eagle Academy Public Charter School's annual attendance target was 92% for kindergarten and 87% for pre-school and pre-k. The school had an average attendance rate of 91% for kindergarten which did not meet the target; and 88% for pre-school/pre-k which exceeded the target. Eagle missed the attendance target for kindergarten by 1%.

Overall, Eagle Academy Public Charter School did not meet this criterion.

Eagle Academy's enrollment is sufficient to sustain the fiscal viability of the school.

Overall, Eagle Academy Public Charter School met this criterion.

Although Eagle Academy consistently meets or exceeds its enrollment projections (98% and 100% for the last two years) the school's student re-enrollment rate has been 62% for 2006-07 and 64% for 2007-08 and thus, does not meet the criterion.

Overall, Eagle Academy Public Charter School does not meet this criterion.

ORGANIZATIONAL PERFORMANCE - GOVERNANCE

Category	Performance Level/Rating
Meetings and Board Structure	3
PCSB Action	2.5
Annual Reporting	3
Adequate Resources	3
Implementation of School Design	4
Leadership	3
Operating within Bylaws	2.5

ORGANIZATIONAL PERFORMANCE - COMPLIANCE

Category	Performance Level/Rating
Health and Safety Regulations	4
Certificate of Occupancy	4
Insurance Certificates	4
Background Checks	4
Inventory of School's Assets	4
Open Enrollment Process	4
NCLB Requirements	4

Executive Summary

Eagle Academy public Charter School has been in existence for six years. Eagle met the academic, non-academic and organizational performance standards. Eagle did not meet the standard for non-academic performance. The 5th year financial Management Analysis cannot be completed until the 2007-2008 audit is submitted to the PCSB. As such, the schools cannot be evaluated on its fiscal performance. However, based on the standards of the Charter Review Framework, the school is a candidate for charter revocation as it failed to meet the non-academic performance standard. The most recent Program Development Review took place last fall and a summary of the results is enclosed. (*See f 1.1*)

Academic

Eagle Academy public Charter School met 3 out of 3 academic performance standards, thus the school meets the standard for academic performance. The school has also attained the majority of their fifth year academic goals by meeting 8 out of 10 academic targets. The two missed targets (increase in the percentage of kindergarten students at proficiency or mastery of math skills and percentage of special needs students who demonstrate progress on their IEP reports) were within 80% of the fifth year target.

Non-Academic

Eagle Academy Public Charter School met 1 out of 4 non-academic performance standards, thus the school does not meet the standard for non-academic performance. Although Eagle did not meet the re-enrollment standard, the school consistently maintains an enrollment that makes it fiscally viable. Eagle also missed the required 92% attendance target for kindergarten students by one percentage point.

Organizational – Governance

Eagle Academy Public Charter School demonstrated fully functioning or exemplary performance in 5 of 7 categories; thus the school meets the standard for organizational performance. The board meets monthly to discuss school performance and other issues that affect the school. Minutes are submitted in a timely manner. Board minutes from previous years did not reference discussions and decisions about the challenges that confronted the school; however recent board minutes reflect discussions on school performance and other areas of charter accountability.

Organizational – Compliance

Eagle Academy Public Charter School demonstrated an exemplary level of compliance in all seven categories, and thus meets the standard for organizational/compliance. The school has demonstrated effective record keeping practices and inventory control procedures that meet accountability guidelines, and has greatly improved its processes for obtaining previous employment and background checks for new employees.

<u>Organizational – Fiscal Management</u>

Based on the information available, PCSB believes that the Eagle Public Charter School has solid fiscal management processes in place. The school's audit reports reflect sound accounting and internal controls policies. The school has done an extremely good job submitting all necessary documents to PCSB for review when required. Its annual budgets are extremely thoughtful and reflect careful planning and financial savvy. However, one of the low points of the FY08 financial audit pertained to the school's exposure to internal controls lapses in its federal award programs. The school must look to improve its internal controls capacities to steer clear of future audit findings and/or federal award violations. As with any not-for-profit organization, the school should also seek to continuously improve its fiscal management structures as well.

Fig 1.1 SUMMARY OF FINDINGS:

SUMMARY OF FINDINGS:	
Curriculum and Standards	
1.1 The school has a clearly defined, quality curriculum in place that aligns with the state standards and the school's mission and goals.	Adequate
a. The school has a clearly defined quality curriculum in place.	Adequate
b. The curriculum aligns with the state and/or national standards.	Adequate
c. The curriculum aligns with school's mission and goals.	Adequate
1.2 The school's curriculum is implemented with fidelity, and materials are available to support the implementation of the curriculum.	Adequate
a. The school's curriculum is implemented with fidelity.	Proficient
b. Materials are available to support the implementation of the curriculum	Adequate
1.3 There are clear and regular procedures in place to review and update the curriculum.	Limited
Instruction	
2.1 Instruction utilizes effective strategies that provide opportunities for student learning and active engagement in the learning process.	Adequate
2.2 The school has strategies in place to meet the needs of students at risk of academic failure or those not making reasonable progress toward achieving school goals.	Proficient
2.3 The school has strategies in place to meet the needs of English Language Learners and is in compliance with its implementation.	Limited
a. The school has strategies in place to meet the needs of English Language Learners.	Limited
b. The school is in compliance with its implementation.	Limited
2.4 Systematic strategies are in place to ensure that students with Individualized Education Plans (IEPs) are making progress in meeting school goals and IEP goals are in place.	Proficient
The school ensures that students with disabilities are served according to IEP objectives.	Proficient
 The school allocates resources (human or material) to address the needs of students with disabilities. 	Proficient
c. The school provides additional services and/ or accommodations for IEPs.	Proficient
2.5 Time is made available throughout the year for planning and professional development. Planning time is used effectively.	Proficient
a. Time is made available throughout the year for instructional planning.	Proficient
b. Planning time is used effectively.	Proficient
2.6 The school helps teachers meet accountability plan goals, and addresses any identified shortcomings in student learning.	Proficient
2.7 Extra support is in place to support new and struggling teachers and those not designated as "highly qualified".	Proficient

Program Development Review Summary (Continued)

Assessment	
3.1 The school has assessment and evaluation data; test results are made available regularly and in a usable format; and assessment data are reflected in the SIP, if applicable.	Adequate
The school has assessment and evaluation data, such as standardized and internal assessment results and accountability plan performance outcomes	Limited
b. Test results are made available regularly	Adequate
c. Test results are provided in a useable format	Adequate
3.2 The school tracks and reports student performance data to determine whether the school's academic and non-academic goals are being achieved.	Limited
3.3 Assessments and evaluation data are used to monitor student learning, instructional effectiveness, and instructional decisions. Ongoing, informal assessments are used to provide increased instructional opportunities.	Limited
Assessment and evaluation data are used to monitor student learning, instructional effectiveness and instructional decisions.	Limited
 Ongoing, informal assessments are used to provide increased instructional opportunities. 	Adequate
3.4 Procedures are in place to ensure accurate and timely identification and evaluation of students who have special needs are in place.	Proficient
School Climate	
4.1 Quality instruction is promoted through fostering an academic learning climate that and actively supports teaching and learning.	Exemplary
4.2 The school is a safe and orderly learning environment.	Proficient
4.3 Parents/guardians and students are satisfied with the school.	Proficient
Governance and Management	
5.1 The Board and school administrators govern and manage in a manner consistent with the school's design and mission.	Proficient
5.2 The Board and the school's administration ensure adequate resources to further the academic and organizational success of the school, including but not limited to adequate facilities, appropriate professional development, and services for special needs students, and additional funding.	Proficient
5.3 The Board has ensured strong and stable school leadership.	Proficient
School Improvement	
6.1 The school has strategies in place to meet the needs of students at risk of academic failure or students not making reasonable progress toward achieving school goals (inclusive of but not limited to identified NCLB sub-groups).	NA
6.2 Documented progress monitoring of school improvement activities is on-going.	NA

ACADEMIC PERFORMANCE STANDARDS						
Annual Target		Performance/Data Verified			Target Met?	
	Baseline	Year 3	Year 4	Year 5	Y	N
1.1 Students will demonstrate proficiency in emergent literacy skills as evidenced by average score of 75-85% on the Brigance Profile in literacy for PS & PK	74%	No data provided	79%	84%	X	
1.2 Students will demonstrate proficiency in numeracy as evidenced by average score of 75-85% on the Brigance Profile for PS & PK	61%	89%	79%	84%	X	
1.3 Students will demonstrate proficiency in emergent literacy skills on the Brigance as evidenced by average score of 80-90% on the Brigance Profile in literacy for kindergarten students.	91%	85%	86%	89%	X	
1.4a Average scores of 80-90% for Kindergarten students on Brigance Profile for numeracy	91%	83%	86%	89%	X	
1.4b 2% annual increase in percentage of kindergarten students at proficiency/mastery level in mathematical skills	82%	85%	85%	77%		X
1.5 85-90% of Pre-S/Pre-K students will demonstrate an average readiness score of 80-90%	61%	89%	90%	90%	X	
1.6 80-90% of Kindergarten students scoring at proficiency/mastery level in literacy/reading	83%	96%	72%	84%	X	
1.7 85-95% of Pre-S/Pre-K students will score proficient on social/emotional adjustment score	86%	96%	98%	91%	X	
1.8 85-95% of Kindergarten students will score proficient on social/emotional adjustment measure.	100%	100%	98%	98%	X	
1.9 75-85% of students receiving special education services will demonstrate adequate yearly progress on IEP progress reports	61%	80%	88%	69%		X
Attained majority of fifth year annual academic performance targets?					X	
Demonstrated improvement on a majority of academic goals over the two most recent years					X	
Came within 80% of its alternative assessment targets					X	

Comments: Eagle PCS serves children from Pre-school through Kindergarten and is not required to administer the DC-CAS assessment. Credit was given for academic performance for showing improvement in meeting the majority of academic targets for the two most recent years, and the targets missed were within 80% of the 5th year performance goal.

NON-ACADEMIC PERFORMANCE STANDARDS					
A	Performance	Target Met?			
Annual Target	Baseline	Year 5	Y	N	
2.1a 92% average rate of student attendance for Kindergarten	87%	91%		X	
2.1b 85% average rate of student attendance for Pre-S and Pre-K	87%	88%	Y		
2.2 30-50% of parents will participate in at least one event during the school year	78%	No data reported		X	
2.3 a 80-90% of parents responding to the Parent Satisfaction Survey will have an average score of 4 or above	97%	99%	X		
2.3b 80-85% of teachers will have an average score of 4 or above on a Staff Satisfaction survey.	82%	84%	X		

NON-ACADEMIC PERFORMANCE STANDARDS					
Performance/Data Verified		Data Verified	Target Met?		
Annual Target	Baseline	Year 5	Y	N	
School-wide average within 80% of annual targets? ¹				N	
Attendance targets met? ²				N	
Enrollment levels sufficient to sustain the economic viability of the school?			Y		
Re-enrollment of eligible students average 75% or higher for the past two years? ³					
2006 – 2007 re-enrollment rate = 62%				N	
2007 - 2008 re-enrollment rate = $64%$					

Comments:

Eagle Public Charter School has met three out of five non-academic fifth year targets and one out of four non-academic performance standards.

¹No data was reported for the parent participation target. Therefore the school missed this performance standard.

²The school exceeded the attendance target for Pre-school and Pre-k, but missed the 92 % target for kindergarten by 1%.

³Although the school has not met the 75% re-enrollment rate, enrollment for the past two years has been 98% and 100% and supports the economic viability of the school.

ORGANIZATIONAL PERFORMANCE STANDARDS: GOVERNANCE - MEETINGS AND BOARD STRUCTURE

4	3	2	1
Exemplary level of development and implementation	Fully functioning and operational level of implementation	Limited development and/or partial implementation	Low level or no evidence of development and implementation
The board holds regular meetings with sufficient membership to meet a quorum and submits copies of all minutes to the PCSB as required. The minutes reflect exceptional governance practices in areas such as policy making and oversight of academic and financial performance through the effective use of committees.	The board meets regularly and submits a majority of the minutes to the PCSB as required, which demonstrate sufficient membership to meet a quorum. The minutes reflect appropriate governance practices, such as policy making, and oversight of academic, operational, and financial performance. The minutes demonstrate the Board's awareness of the school's performance, and that appropriate action is taken, as warranted, with or without a committee structure in place.	The board meets sporadically and submits some of the minutes to the PCSB as required, which inconsistently demonstrate membership to meet a quorum. The minutes provide limited evidence of the Board's familiarity with the school's performance as it relates to academic, operational, and/or financial performance. Committees, if in place, play a limited role in the oversight of assigned responsibilities. The Board does not give full attention to all issues confronting the school, but focuses on only one or two.	The board meets infrequently, and most often with low attendance, and submits few, if any, copies of minutes to the PCSB as required. The minutes reflect poor governance practices in the face of serious academic, operational, and/or financial problems. In particular, the minutes do not reflect evidence of sound decision-making at the Board level to effectively address issues facing the school. Committees are not in place, or are not used effectively. The Board's composition and membership have not been modified to address the school's challenges.

COMMENTS: The Board of Trustees meets regularly on a monthly basis to discuss school performance and other issues that affect the charter. Minutes from previous years did not reference discussion and decisions about difficulties the school experienced related to lease/space and financial issues with other charter schools. Minutes from the 2007-2008 school year reflected discussions about PCSB reports on school performance as well as other areas of charter accountability. Although a teacher representative has been added to the school's Board of Trustees, the vacancy for a parent representative has not been filled.

ORGANIZATIONAL PERFORMANCE STANDARDS: GOVERNANCE - REQUIREMENT FOR PCSB ACTION

4	3	2	1
Exemplary level of development and implementation	Fully functioning and operational level of implementation	Limited development and/or partial implementation	Low level or no evidence of development and implementation
The school has demonstrated exceptional performance, thereby requiring no remedial action from the PCSB.	The school has demonstrated above average to average performance, requiring minimal remedial action from the PCSB. The school has provided satisfactory responses to the remedial action within the designated timeframe.	The school has demonstrated below average performance, requiring substantial and/or repeated remedial action from the PCSB. The school has provided weak and/or incomplete responses to the conditions set by the Public Charter School Board, thereby failing to adequately respond within the designated timeframe. Given time, the school is able to provide a satisfactory response.	The school has demonstrated failing performance, requiring increasingly substantial remedial action over an extended period of time from the PCSB for issues for which the school has not provided an adequate response. Examples of inadequate responses include failure to submit a response within the designated timeframe, weak and/or incomplete responses that fail to fully respond to the conditions.

COMMENTS: The school has required minimal remediation from the PCSB recently. In its first year of operation (2003-04), the school received two Notices of Concern regarding procurement procedures for failure to submit a contract package. These Notices of Concern were lifted in June 2004. The school was cited again in its second year of operation (2004-05) for a late audit report and failure to comply with GAAP principles for non-profit organizations. This notice was lifted in March 2005. There have been no recent Board Actions against the school.

ORGANIZATIONAL PERFORMANCE STANDARDS: GOVERNANCE - ANNUAL REPORTING

4	3	2	1
Exemplary level of development and implementation	Fully functioning and operational level of implementation	Limited development and/or partial implementation	Low level or no evidence of development and implementation
The board submits timely Annual Reports that fully describe the school's performance in relation to the targets established in its accountability plan. Quantitative evidence of performance is presented and aligned with all accountability plan targets.	The board submits timely Annual Reports that describe the school's performance in relation to the targets established in its accountability plan. Quantitative evidence of performance is presented and aligned with the majority of accountability plan targets.	Although not timely, the board submits Annual Reports within a reasonable amount of time from the due date that describes the school's performance in relation to the targets established in its accountability plan on a limited basis. Quantitative evidence of performance is available for some of the accountability plan targets and/or evidence is aligned with some of the accountability plan targets.	The board submits late Annual Reports that largely fail to describe the school's performance in relation to the targets in its established accountability plan. Quantitative evidence of performance is lacking substantially, either due to a failure to report performance or a failure to present evidence that is aligned with the accountability plan targets. School may have been required to submit an amended or supplemental report.

COMMENTS: There is no copy of the 2004-2005 Annual Report in the PCSB files or at the school. However, the Accountability Plan summary completed in December 2005 reflects verification of data that would have been reported in the 2004-05 Annual Report. There are no additional school reporting issues.

ORGANIZATIONAL PERFORMANCE STANDARDS: GOVERNANCE – ADEQUATE RESOURCES

4	3	2	1
Exemplary level of development and implementation	Fully functioning and operational level of implementation	Limited development and/or partial implementation	Low level or no evidence of development and implementation
The board and the school's administration deploy resources effectively to further the academic and organizational success of the school.	The board and administration deploy resources that further the academic and organizational success of the school.	The school's deployment of resources at times contributes to the academic and organizational success of the school.	There is little or no evidence that the school's board and administration work to deploy resources in a way that supports the academic and organizational work of the school.

COMMENTS: Teachers report they have adequate resources for instruction, special needs students are receiving services, and the school has received several grants.

ORGANIZATIONAL PERFORMANCE STANDARDS: GOVERNANCE - IMPLEMENTATION OF SCHOOL DESIGN

4	3	2	1
Exemplary level of development and implementation	Fully functioning and operational level of implementation	Limited development and/or partial implementation	Low level or no evidence of development and implementation
Administrators and board members have a strong understanding of the school design and refer to it regularly in managing and governing the school.	Administrators and board members understand the school design, but minimally use it to manage and govern the school.	Most board members and school administrators understand the school's design, but evidence of its use in the management and governance of the school is lacking substantially.	Board members and administrators fail to demonstrate an understanding of the school's design and/or they have failed to use the design in the management and governance of the school.

COMMENTS: PCSB documents (board minutes, correspondence, program reviews) as well as discussions and meetings with the Board and school leadership indicate there is a strong understanding of the school's design.

ORGANIZATIONAL PERFORMANCE STANDARDS: GOVERNANCE - LEADERSHIP

4	3	2	1
Exemplary level of development and implementation	Fully functioning and operational level of implementation	Limited development and/or partial implementation	Low level or no evidence of development and implementation
The board has established a school that maintains exceptional performance and stability through its school leader. Changes in the school leader either lead to exceptional performance or have not negatively impacted the school's exceptional performance.	The board has established a school that maintains above average to average performance and stability through its school leader. Changes in the school leader either lead to improved performance or have not negatively impacted the school's existing performance.	The board has established a school that maintains below average performance and lacks stability through its school leader. Changes in school leadership have not led to an appreciable improvement in performance.	The board has established a school that is unstable and maintains failing performance through its school leader. There have been no changes in school leadership in an attempt to improve performance.

COMMENTS: Changes in school leadership and administration has instituted stability and confidence among staff. Teachers are very much aware of the school's accountability plan.

ORGANIZATIONAL PERFORMANCE STANDARDS: GOVERNANCE - OPERATING WITHIN BYLAWS

4	3	2	1
Exemplary level of development and implementation	Fully functioning and operational level of implementation	Limited development and/or partial implementation	Low level or no evidence of development and implementation
The board's composition and operations are substantially in keeping with its bylaws. Bylaws are reviewed on a regular basis to ensure alignment between operations and bylaws. Appropriate changes are made as needed.	The board's composition and operations are substantially in keeping with its bylaws. Bylaws are reviewed occasionally to ensure alignment between operations and bylaws. Appropriate changes are made as needed.	The board's composition and/or operations are largely not in keeping with its bylaws. Bylaws are reviewed sporadically, if at all, but do not result in changes to ensure alignment between operations and the bylaws.	The board's composition and operations are not in keeping with its bylaws. Bylaws are not reviewed or consulted as it relates to the board's composition and operations.

COMMENTS: Although the Board is aware of the school's by-laws as reflected in the minutes, it currently has only one parent member on the school's Board of Trustees.

ORGANIZATIONAL PERFORMANCE STANDARDS: COMPLIANCE WITH APPLICABLE LAWS, RULES AND REGULATIONS

4	3	2	1
Exemplary level of development and	Operational level of implementation and	Limited development and/or partial implementation	Low level or no evidence of development and implementation
implementation	development	partial implementation	development and implementation
School has an exemplary record of	School has a record of substantial	School has a record of partial	School has a poor record of compliance
compliance with applicable laws,	compliance with applicable laws,	compliance with applicable laws,	with applicable laws, rules and
rules and regulations, maintains	rules and regulations, maintains	rules and regulations, maintains	regulations, has ineffective or non-
highly effective systems and	effective systems and controls for	inconsistently effective systems and	existent systems and controls in place
controls for ensuring that legal	ensuring that legal requirements	controls for ensuring that legal	for ensuring that legal requirements are
requirements are met, and is	are met, and is currently in	requirements are met, and is	met, and is currently out of compliance
currently in substantial	substantial compliance with	currently in substantial compliance	with relevant authorities.
compliance with relevant	relevant authorities.	with relevant authorities.	
authorities.			

COMMENTS: Eagle's five year compliance record demonstrated an operational level of implementation and development in all seven of the major compliance categories. The school has demonstrated that it can maintain a highly effective system for maintaining an inventory of all school assets and has improved its record of completing background checks for all employees and volunteers.

ORGANIZATIONAL PERFORMANCE STANDARDS: FISCAL MANAGEMENT – ACCOUNTING POLICIES

		1. Accounting Policies		
Above Average 5	Satisfactory 4	Watch – Improvements Required 3	Substandard – Probation 2	Poor – Revocation
School follows PCSB accounting guidelines. Guidelines include 1) using approved auditors as required; 2) following audit policies; 3) maintaining records under accrual basis of accounting; 4) and reporting financial statements according to GAAP.	With minor exceptions, school follows PCSB accounting guidelines.	The school has failed to follow PCSB accounting guidelines for one audit cycle. School has implemented a corrective plan.	The school has failed to follow PCSB accounting guidelines for more than one audit cycle and/or the school has committed a significant breach in one cycle. A corrective plan is in development.	The school has failed to follow all PCSB accounting guidelines for more than one audit cycle. A corrective plan was not developed or was never followed.

COMMENTS:

GRADE FOR ACCOUNTING POLICIES:

ORGANIZATIONAL PERFORMANCE STANDARDS: FISCAL MANAGEMENT – FINANCIAL REPORTING

		2. Financial Reporting a. Audited Statements		
Above Average 5	Satisfactory 4	Watch – Improvements Required 3	Substandard – Probation 2	Poor – Revocation
Audits are submitted on a timely basis. Annual audit receives an unqualified opinion with no findings. Management displays a high level of transparency and an interest in continuous improvement of financial management.	Audits are submitted on a timely basis. Annual audit receives an unqualified opinion with no findings. Management letter reflects minimal need for changes in financial management. Any changes are implemented immediately.	Audits are submitted on time or with slight delay due to specific circumstances. Audit findings show need for significant improvement; school implements changes immediately. Procedures are tracked to ensure compliance with auditor's recommendations.	At least one audit has been significantly delayed. Annual audit receives a qualified opinion. Audit report or management letter indicates significant financial problems; changes not implemented from prior year's findings. School develops realistic plan based on auditor's recommendations to be implemented over the next	Audits have been significantly delayed for more than one cycle and/or not submitted at all. Annual audit receives a qualified opinion for two years or more. Audit report or management letter indicates significant financial problems for which turnaround is not feasible; changes not implemented from prior year's management letter.
	Č I	recommendations.	based on auditor's	implemented from prior

ORGANIZATIONAL PERFORMANCE STANDARDS: FISCAL MANAGEMENT – FINANCIAL REPORTING

2. Financial Reporting b. Budgets and Interim Financials				
Above Average 5	Satisfactory 4	Watch – Improvements Required	Substandard – Probation 2	Poor – Revocation
Budgets and interim financials are submitted on time and follow the PCSB template. No significant problems identified in reports.	Budgets and interim financials are submitted on time and follow the PCSB template with few exceptions. Only minor spending variances or other problems are reported.	Budgets and interim financials are submitted late and/or do not follow the PCSB template. Significant variances or other problems are reported, but they have reasonable justifications and do not necessarily jeopardize the school's financial health.	Budgets and interim financials have not been submitted one or two times. Or, significant variances or other problems are reported without reasonable justifications. The school's financial health is potentially weakened.	Budgets and interim financials have not been submitted on several occasions. Or significant variances or other problems are reported, considerably jeopardizing the school's ability to operate as a going-concern.

ORGANIZATIONAL PERFORMANCE STANDARDS: FISCAL MANAGEMENT – FINANCIAL REPORTING

		2. Financial Reporting		
		c. Taxes and Insurance		
Above Average 5	Satisfactory 4	Watch – Improvements Required 3	Substandard – Probation 2	Poor – Revocation
Required IRS forms are filed and evidence of adequate insurance coverage is provided. All documentation is adequately maintained.	Required IRS forms are filed and evidence of minimal insurance coverage is provided. All documentation is adequately maintained, with minor exceptions.	Required IRS forms are filed, but have been late once or twice. Evidence of insurance is provided. Documentation is not properly filed or maintained.	Required IRS forms are consistently filed late. The school shows no evidence of adequate insurance coverage. Documentation is not properly filed or maintained.	Required IRS forms are not filed. The school does not have adequate insurance coverage. Adequate documentation is lacking.

GRADE FOR FINANCIAL REPORTING: Insurance	a. Audited Statements	b. Budgets and Interim Financials	с.	Taxes and
OVERALL AVERAGE				

ORGANIZATIONAL PERFORMANCE STANDARDS: FISCAL MANAGEMENT – INTERNAL CONTROLS

3. Internal Controls a. Establishment and Adherence to Internal Controls Policy				
Above Average 5	Satisfactory 4	Watch – Improvements Required	Substandard – Probation 2	Poor – Revocation
Based on PCSB review and annual audit, school has clear, written internal controls in place to provide checks and balances. Audit indicates that all internal control policies are followed.	School has clear, written internal controls in place to provide checks and balances, with minor exceptions. Weaknesses identified by PCSB or auditor are minor and can be addressed immediately.	School has some internal controls in place. Weaknesses identified by PCSB or an auditor can be addressed over the course of the fiscal year.	School lacks some major internal controls. Weaknesses identified by PCSB or auditor need one to two years to be addressed. School is developing a corrective action plan.	School lacks basic internal controls and there is evidence of financial mismanagement.

ORGANIZATIONAL PERFORMANCE STANDARDS: FISCAL MANAGEMENT – INTERNAL CONTROLS

	3. Internal Controls				
		b. Procurement			
Above Average 5	Satisfactory 4	Watch – Improvements Required 3	Substandard – Probation 2	Poor – Revocation	
School is in compliance with PCSB's contracting / procurement requirements.	School is in compliance with PCSB's contracting / procurement requirements, with minor exceptions noted.	School has had some violations of PCSB's contracting / procurement requirements over the course of the year. Violations were reasonably justified. Policies and procedures are in place to preclude future violations.	School has had consistent violations of PCSB's contracting / procurement requirements. A corrective plan is in development.	School has had consistent violations of PCSB's contracting / procurement requirements. Management lacks capacity to assure compliance.	

\mathbf{COM}	1ME	N	LS:

GRADE FOR INTERNAL CONTROLS:	a. Internal Controls Policy	_b. Procurement _	
OVERALL AVERAGE:			

ORGANIZATIONAL PERFORMANCE STANDARDS: FISCAL MANAGEMENT – TRANSPARENCY OF FINANCIAL MANAGEMENT

	4. Transparency of Financial Management a. Annual Budgets					
Above Average 5	Satisfactory 4	Watch – Improvements Required 3	Substandard – Probation 2	Poor – Revocation		
The schools prepares an annual operating budget, a cash flow projection and, when required, a capital budget by June 1 each year. Budget reflects thoughtful planning and detailed assumptions. These documents are certified by the Board of Trustees. Modifications are made as necessary and are submitted to PCSB.	With some exceptions, school regularly prepares annual operating budget, cash flow projection and, as required, a capital budget. Budget reflects thoughtful planning. These documents are certified by the Board of Trustees. Modifications occur as necessary and are submitted to PCSB.	The school does not consistently submit budgets and/or modifications of budgets to PCSB. Budget lacks planning and/or clear assumptions. There appears to be a lack of consensus or understanding of the budget by board members. Corrective plans are in process and will be implemented within a fiscal quarter.	Budgets are not submitted on time and/or do not have board's approval. Clear budget policies are in development.	School lacks budget policies and procedures. The board and staff lack capacity to implement standard budgeting procedures.		

COMMENTS:

·

ORGANIZATIONAL PERFORMANCE STANDARDS: FISCAL MANAGEMENT – TRANSPARENCY OF FINANCIAL MANAGEMENT

	4. Transparency of Financial Management b. Management Organizations					
Above Average 5	Satisfactory 4	Watch – Improvements Required 3	Substandard – Probation 2	Poor – Revocation		
School accurately discloses relationships with its management organization. Contracts are provided to PCSB and are deemed reasonable and fair.	School accurately discloses relationships with its management organization. Contracts are provided to PCSB and are deemed reasonable and fair with few exceptions.	School does not adequately disclose relationship with organization upfront. Information is provided at PCSB's request. Contracts are unclear or present concerns in terms of financial and /or management control. There are indications of poor relationship between school and management organization.	School does not disclose relationship with organization upfront. Information is not easily obtained by PCSB. There is evidence of poor relationship between school and management organization.	School does not disclose relationship with organization upfront. PCSB cannot obtain satisfactory information.		

ORGANIZATIONAL PERFORMANCE STANDARDS: FISCAL MANAGEMENT – TRANSPARENCY OF FINANCIAL MANAGEMENT

	4. Transparency of Financial Management c. Related Party Transactions					
Above Average 5	Satisfactory 4	Substandard – Probation 2	Poor – Revocation			
School accurately discloses transactions with related parties, as required by PCSB's guidelines.	School accurately discloses transactions with related parties, with minor exceptions.	School fails to disclose related party transactions. Information is provided at PCSB's request.	School fails to disclose related party transactions. Information is not easily obtained by PCSB. There is evidence of inadvertent mismanagement.	School does not disclose relationship with organization upfront. PCSB cannot obtain satisfactory information and/or there is evidence of unethical behavior and mismanagement.		

COMMEN	TS:

GRADE FOR TRANSPARENCY:	a. Annual Budgetsb. Management O	rganizations c.	Related Party Transactions
OVERALL AVERAGE			

ORGANIZATIONAL PERFORMANCE STANDARDS: FISCAL MANAGEMENT – FISCAL PRUDENCE

	5. Fiscal Prudence					
		a. Balanced Budget				
Above Average 5	Satisfactory 4	Watch – Improvements Required	Substandard – Probation 2	Poor – Revocation		
The school has a balanced budget, based on reasonable assumptions, for the upcoming fiscal year. Expenses are less than revenues, or there is a reasonable explanation for deficit spending. Budgeting is thoughtfully aligned with long-term financial goals.	The school has a balanced budget using reasonable assumptions. Expenses are less than revenues, or there is a reasonable explanation for deficit spending. Current spending plans will contribute to long-term financial goals.	The school has a balanced budget using some questionable assumptions. Expenses are greater than revenues for one or more years.	The school does not have a balanced budget or has one with questionable assumptions. Expenses have exceeded revenues more often than not.	The school has no prepared budget. Expenses consistently exceed revenues.		

ORGANIZATIONAL PERFORMANCE STANDARDS: FISCAL MANAGEMENT – FISCAL PRUDENCE

		5. Fiscal Prudence b. Debt Capacity		
Above Average 5	Satisfactory 4	Watch – Improvements Required 3	Substandard – Probation 2	Poor – Revocation 1
According to financial statements, school takes on debt only with very thoughtful planning and well within its debt service capacity. Standard policies are in place to prevent unnecessary and/or onerous borrowing.	According to financial statements, school stays within its debt service capacity as required by the lender. Standard policies are in place to prevent unnecessary and/or onerous borrowing.	According to financial statements, school has significant debt and has exceeded its debt service capacity, potentially violating loan covenants. School and lender are implementing remedies. Polices were in place and were followed but extraordinary circumstances led to the current situation.	According to financial statements, school has significant debt and/or has defaulted on its loan. Lender has school on a watch list. School and lender are discussing remedies. Polices were not in place or were not followed.	According to financial statements, school has significant debt and defaulted on its loan. The lender has called the loan. No remedies are possible.

ORGANIZATIONAL PERFORMANCE STANDARDS: FISCAL MANAGEMENT – FISCAL PRUDENCE

5. Fiscal Prudence					
	c	. Appropriate Spending Decis	sions		
Above Average 5	Satisfactory 4	Watch – Improvements Required 3	Substandard – Probation 2	Poor – Revocation 1	
School makes spending decisions appropriate for the management of educational programs. Salaries and occupancy costs, in particular, are in line with industry comparables. Minor variances from industry standards are well explained and justified.	School makes spending decisions appropriate for the management of educational programs. Salaries and occupancy costs are slightly out of line with industry comparables, but with reasonable justifications.	School makes some inappropriate spending decisions, inadvertently. Salaries and occupancy costs are out of line with industry comparables but still have sufficient justifications. A corrective plan is being implemented.	School has a record of inappropriate spending decisions, with some reasonable justification. Salaries and occupancy costs are considerably out of line with industry comparables. A corrective plan is in development.	School has a record of inappropriate spending decisions which adversely impact programming, with no rational justifications. There is evidence of unethical behavior and fiscal mismanagement. Salaries and occupancy costs are egregiously out of line with industry comparables. No corrective plan is feasible.	

ORGANIZATIONAL PERFORMANCE STANDARDS: FISCAL MANAGEMENT – FISCAL PRUDENCE

5. Fiscal Prudence					
		d. Investment Decisions			
Above Average 5	Satisfactory 4	Watch – Improvements Required 3	Substandard – Probation 2	Poor – Revocation 1	
According to financial statements, school has significant liquid assets and manages them prudently, prioritizing safety over level of return. Clear written policies with board approval address how assets should be invested.	According to financial statements, school has minimal liquid assets and manages them prudently, prioritizing safety over level of return. Clear written policies with board approval address how assets should be invested.	According to financial statements, school has minimal liquid assets but their management is questionable; investment decisions appear somewhat risky.	According to financial statements, school has minimal to no liquid assets. Any assets invested are in high-risk/questionable areas.	According to financial statements, school has no liquid assets or minimal assets with no track record of investment decisions.	

GRADE FOR FISCAL PRUDENCE:	a. Balanced Budgetb.	. Debt Capacity _c.	Appropriate Spending _
d. Investment Decisions			
OVERALL AVERAGE			

Appendix B

Focus on 3rd Grade Performance

Interventions During the 2012-2013 School Year

During the 2011-2012 school year, 3rd graders at Eagle Academy PCS took the DC CAS for the first time and students scored at 25% proficient or advanced in Math and at 40% proficient in ELA. Upon receiving these scores, Eagle Academy immediately mobilized to put significant supports in place to improve 3rd grade performance. Currently, Eagle Academy's teachers and leaders are offering an array of supports to close learning gaps and continue pushing student achievement in the weeks leading up to the DC CAS. These supports include but are not limited to:

- The implementation of enVisionMATH, a common-core aligned math curriculum that incorporates not only drill mastery but also critical thinking, in grades K-3.
- Entering into a partnership with the Achievement Network ("ANet"), a high-quality interim assessment provider, to administer four DC-CAS-aligned ELA and Math assessments per year to second and third grade. ANet also provided teachers and leaders with significant coaching on Common-Core aligned data-driven instruction.
- Student-friendly school culture programming to increase engagement such as SOAR sweatbands, celebrations for demonstrating targeted academic behaviors, an upcoming PREP Rally for 3rd grade students, DC CAS parent meetings, and inclassroom celebrations for students who have shown academic improvement.
- Hiring a TenSquare consultant, and former school leader in NY, for 15 hours a
 week to support the 3rd grade with ELA instruction, short text analysis, DC CAS
 aligned question stems, writing, and culture initiatives
- Implementing co-teaching in all three third grade classes with an increased focus on differentiating instruction for below-grade level students. Co-teaching professional development was offered at the launch of this staffing structure.
- Outside evaluation with CLASS and ELLCO twice a year (pre and post).
- Four hours of after-school tutoring for all bubble students.
- Strategic and focused support for teachers on how to teach students to analyze short texts modeled after those that appear on the DC CAS.
- Extensive exposure to different text genres that may appear on the DC CAS.
- Weekly quizzes to track student progress toward meeting DC CAS assessed standards.
- Clear and concrete strategies to build critical reading and writing skills.
- Special "SOAR Work" time each day to practice ELA skills.
- Focused identification of Math skills that students need to improve and targeted re-teaching of these skills.
- Videotaping support for all teachers (PreK-3 Grade 3) to encourage reflective teaching practices.
- Additional technology for all teachers and students (PreK-3 Grade 3) including iPads, Netbooks, Computer Stations, Smartboards or Promethean Boards.
- Technology-based reading program (Lexia) and math program (iXL) for all students.

 Full-time support staff including six instructional coaches, a STEM coach, two speech and language pathologists, one occupational/physical therapist, two school psychologists.

Eagle Academy PCS recently hired a new principal, Jeffrey Cline, who will oversee this program and will be accountable for its successful implementation at the 3400 Wheeler Road, SE campus. Mr. Cline has over 12 years experience as a principal in Fort Wayne, Indiana. He has a Masters degree in Elementary Education and a Certificate in Elementary Administration and Supervision. He has a strong track record for turning around urban elementary schools.

Predictive Data

With these key supports in place, Eagle Academy PCS has seen some promising predictive data points for improved performance on the 2013 DC CAS as described below:

Consistent improvement in ANet scores as follows:

Percentage of 3rd Grade Students at 60% correct or higher on ANet Interims

	Interim 1	Interim 2	Interim 3	Interim 4
ELA: Eagle	12	22	35	29
ELA: The Network	17	32	43	37
Math: Eagle	8	35	41	53
Math: The Network	29	37	35	48

As shown above, Eagle Academy's scores have increased with every ANet administration (except for ELA Interim 4 in which the entire network dipped by 6%). It is important to note that the 60%-as-proficient benchmark is higher than the benchmark ANet has found to be correlated with proficiency on DC CAS. Most likely, therefore, a higher percentage of Eagle Academy's students will reach proficiency than those listed in the table above.

- After ANet administration 4, the team calculated that if students who reached the 60% benchmark and students who were "on the bubble" of passing reach proficiency, the school will achieve a proficiency percent of 51% in ELA and 71% in Math, which is significantly higher than last year's scores.
- Strong ANet performance in second grade. Eagle Academy's teachers who are
 participating in ANet are learning critical skills to incorporate data-driven
 instruction into their classrooms, thereby ensuring that the second-graders are
 better-prepared for 3rd grade DC CAS than ever before. As the academically
 strong second graders enter third grade in fall, 2013, they will have a stronger
 academic base for DC CAS success in the spring.

Percentage of 2nd Grade Students at 60% correct or higher on ANet Interim

	Interim 1	Interim 2	Interim 3	Interim 4		
ELA: Eagle 2 nd	25	45	41	57		
Math: Eagle 2 nd	43	35	69	73		

Appendix C

District of Columbia Public Charter School Board Application

Submitted on June 4, 2001

by

Eagle Academy Public Charter School Board of Trustees

District of Columbia Public Charter School Board

Contents

	Executive Summary	4
A.	Educational Plan	6
	Mission and Purposes of Proposed Public Charter School	6
	2. Academic Design	14
	3. Student Performance	55
	4. Support for Learning	56
8.	Business Plan	61
	Planning and Establishment	61
	Governance and Management	63
	3. Finance	65
	4. Facilities	67
	5. Recruiting and Marketing	67
C.	Plan of Operation	69
	Student Policies and Procedures	69
	2. Human Resource Information	74
	3. Arrangements for meeting District and Federal Requirements	80
	4. Implementation of the Charter	82
D.	Public Charter School Accountability Plan	84
₩.	Certifications	91
F.	Budget	91
	Appendix A: Curriculum	95
	Appendix B: Board Biographies	119
	Appendix C: Board Documents	120
	Appendix D: Forms	122
	Assurances Form	
	Public Charter School Two-Year Operating Budget Worksheet	
	Public Charter School Five-Year Estimated Budget Worksheet	
	Monthly Cash Flow Projection	

Applicant Information Sweet

Application to Become a Public Charter School in the District of Columbia

Submitted to:

District of Columbia Public Charter School Board

1436 U Street, N.W., Suite 401

Washington, DC 20009

 Request for Approval: This application is a request for approval to establish and operate a Public Charter School as provided in the District of Columbia School Reform Act of 1995.

2. Applicant Information:

Name of Proposed Public Charter School: Eagle Academy Public Charter School

Name of Entity Applying for Charter Status: Eagle Academy Public Charter School

Address:

7515 Hill Burne Drive, Landover, MD 20785

Contact Person

Cassandra Wms. Pinkney

Daytime Telephone 202-442-8787

Email address

Address

7515 Hill Burne Drive, Landover, MD 20785

Name of Person Authorized to Negotiate Cassandra Wms. Pinkney

Authorized Signature

Date*&*_/

Type of Application (Check One):

Conversion of an Existing Public School Conversion of an Existing Private School

x New Public Charter School

If conversion, name the school being converted. Do you wish to retain the existing school site?_Yes_No

4. Projected Age Range and Number of Students Expected to Enroll:

a. In 2002-2003 From age 3 to grade 1: Number of students 232

b. At Full Capacity

From age 3 to grade 1 Number of students 1088

Proposed 2001-2002 Budget Total: \$

6. LEA Status: Will the school elect to be treated as a Local Education Agency (LEA) for purposes of Part B of IDEA and Section 504 of the Rehabilitation Act of 1973? Yes No X

Executive Summary Eagle Academy Public Charter School

Eagle Academy Public Charter School (PCS) will serve children from the age of three (Pre-School) through Grade 1. According to the United States Census Bureau's 2000 Census Report, there are approximately 30,000 children ages three through seven in the District of Columbia. The three and four year olds are not in public school nor are there enough pre-school programs to accommodate the children who want to be in school. Most of these children are not involved in any formal educational structure.

The mission of Eagle Academy Public Charter School is to have each student ready socially, emotionally, personally, and academically to succeed in elementary school.

The philosophy of Eagle Academy Public Charter School is that each child develops at her/his own pace and the educational program must support the student's learning when the student is ready. How quickly a student learns something is not indicative of how capable a student is. Students who master the fundamentals of reading and mathematics and learn to enjoy their ability to solve problems will succeed in school academically. Students must also learn to work with others effectively and to participate positively in building a school community. Each student must also learn to appreciate himself or herself as an individual.

Eagle Academy PCS will develop eight Eagle Academy Centers of approximately 116 students at each location during the first five years. All classrooms will be inclusive with the exception of one classroom per center that will be reserved for non-categorical children whose IEP requires a separate distinct program. Eagle Academy PCS will work with Howard University Medical School, Health Services for Children with Special Needs (HSCSN), the Charter School Consortium (FOCUS), and the Charter School Special Education Consortium to identify appropriate places to locate Eagle Academy centers. Eagle Academy PCS hopes to work with DCPS also but has not yet explored a cooperative relationship. For the 2002 to 2003 school year, Eagle Academy PCS will open one Eagle Academy Center on Minnesota Avenue in Ward 7 and another Eagle Academy Center west of the Anacostia River in a location yet to be determined.

The student population Eagle Academy PCS will serve is primarily low-income. DCPS has 68% of its population on free or reduced lunch. Charter schools have approximately 69%, Eagle Academy PCS expects approximately 75% of its students to be in this category. The percentage of Limited English Proficiency (LEP) students in charter schools significantly exceeds the percentage in DCPS. Eagle Academy DCPS will have approximately 20% of its student population in the LEP category.

Special education students with physical disabilities from age 3 (pre-school) through Grade 1 have difficulty finding placements in the public school system that can accommodate or will accommodate their special medical needs. Dr. Margaret Mastal, Director of Grants and Research for Health Services for Children with Special Needs (HSCSN), reports that there are not enough spaces in the public schools to accommodate special education children with medical needs in this age range. Most of these students should be in an inclusive classroom.

Dr. Mary Tierney, Director of Medicine and Public Health at the American Public Health Association and formerly Chairperson of the Pediatrics Department of DC General Hospital,

¹ Jeffrey R. Henig, et al., "Making a choice, making a difference? An evaluation of charter schools in the District of Columbia." The Center for Washington Area Studies, The George Washington University, 1999.

² Ibid.

reports that early childhood (age 3 through Grade 1) special education students with medical needs are often kept from inclusive placements in regular public schools because the school staff does not know how to facilitate the medical need.

Devine White, Coordinator of Prenatal/Pediatric Care at Howard University Hospital, wanted a charter school for young children because she knows the importance of early intervention. Ms. White directs Project ROSE, which is a medical early intervention program in all of the hospitals in the District. She works closely with young families and has found a significant need for early childhood education rather than day care. She knows a number of families whose children are not special needs but who would benefit from a strong early childhood education program.

Eagle Academy PCS will provide services to meet the medical needs of these children and also provide them with inclusive classrooms in which to learn.

Increasing evidence supports the benefits of beginning children's education early. Children who do not learn to read well have at least one major characteristic in common, lack of phonemic awareness. Each child may have additional personal issues, but lack of phonemic awareness is the one characteristic that each non-reader possesses. All good readers have phonemic awareness. The higher the reading level or skill, the greater the phonemic awareness.

There is evidence to support a lack of awareness of numeric functions as one of the characteristics of people who do not perform well at mathematics. Students who understand the concrete correspondence of numbers and the way numbers interact are good mathematics students. The foundation for understanding numeric functions begins early and must be learned before the student can progress.

Eagle Academy will use a curriculum and instructional program that involves active learning and allows for students to have different levels of readiness. The curriculum and instructional program selected is Academic Play, which is new and developed for use in inclusive classrooms for this age group. Academic Play encourages children to learn fundamental facts and skills through play. The activities are developmentally appropriate and can be tailored to each student's level so that each student is experiencing genuine accomplishment.

By having a repetitive skill and knowledge curriculum with opportunities for in-depth exploration, Eagle Academy PCS students can be assured of learning the reading skills repertoire essential for school success. The mathematics program is similarly constructed. Students do not think of themselves as learning to read or learning to do mathematics, they think they are participating in a thematic play activity that requires students to learn math and reading to have fun. All content areas are included in the curriculum: science, literature, social studies, language arts and mathematics.

Academic Play also requires parents to participate. Parents must be ready to sing with their children, read to their children, count with their children, identify colors, listen, and support their child. Each teacher will work with the parents to achieve the parent support the child needs.

A. Educational Plan

1. Mission and Purposes of the Proposed Public Charter School

a. Educational Needs of the Target Student Population:

Eagle Academy Public Charter School (PCS) will serve children from the age of three (Pre-School) through Grade 1. According to the United States Census Bureau's 2000 Census Report, there are approximately 30,000 children ages three through seven in the District of Columbia. There are very few three and four year olds in public school nor are there enough pre-school programs to accommodate the children who want to be in school. Most of these children are not involved in any formal educational structure.

There is a large body of research whose findings support that early intervention through a pre-school program increases student academic performance in middle and high school for children from low-income families, urban and rural. The latest studies from Chicago, Illinois and California reinforce the importance of formal educational programs for children beginning at age three. To maximize the intervention effect, the intervention should be as early as possible. Several medical studies show that intervening before and after birth with mother and infant had enormous effects on student academic achievement, child health, and family stability. The Eagle Academy Public Charter School will offer an educational program that includes a seamless coordination of services for children already engaged in intervention programs. Eagle Academy PCS will also follow each of its students who finish first grade at the school for at least two more years.

Eagle Academy PCS will develop eight separate school locations of approximately 132 students each. Each school will be established in an area that has a documented need for preschool education through grade 1 and a need for inclusive classrooms to accommodate special needs children. Each Eagle Academy Center will have one classroom set aside for noncategorical special education children. All other classrooms will be inclusive. Eagle Academy PCS will work with Howard University Hospital, Health Services for Children with Special Needs (HSCSN), the Charter School Consortium (FOCUS), and the Charter School Special Education Consortium to identify appropriate places to locate Eagle Academy Centers, Eagle Academy PCS hopes to work with DCPS also but has not yet explored a cooperative relationship. For the 2002 to 2003 school year, Eagle Academy PCS will open one Eagle Academy Center on Minnesota Avenue in Ward 7 and another Eagle Academy Center west of the Anacostia River in a location yet to be determined. All children in the District of Columbia will be recruited to attend Eagle Academy PCS and the Centers will be located to serve the entire District. Ward 7 has the highest infant mortality rate in the District and the second highest Low birth weight for infants. (Ward 8 has the highest.) Ward 7 is also threatened with destabilization of many of its families because of the closing of DC General Hospital. Many families are employed directly and indirectly by the hospital.

The student population Eagle Academy PCS will serve is primarily low-income3, DCPS has

³ Jeffrey R. Henig et al., "Making a choice, making a difference? An evaluation of charter schools in the District of Columbia." The Center for Washington Area Studies, The George Washington University, 1999.

68% of its population on free or reduced lunch. Charter schools have approximately 69%. The younger the population is, the higher the percentage of students on free or reduced lunch. Eagle Academy PCS expects approximately 75% of its students to be in this category. The percentage of Limited English Proficiency (LEP) students in charter schools significantly exceeds the percentage in DCPS. Eagle Academy PCS anticipates that approximately 20% of its student population will be in the LEP category.

Students in the District from low-income families begin school without the academic, social, and psychomotor readiness skills necessary to succeed. They have not had the opportunities for developmental enrichment available to many other children. By any assessment measure District kindergartners begin below grade level when they start school. The families of these children have the least amount of means to support themselves. Large numbers of children come from single parent families. The parent(s) must often work long hours to pay for basic necessities. The children begin life with low birth weight, which often translates into special needs.

Special education students with physical disabilities from age 3 (pre-school) through Grade 1 have difficulty finding placements in the public school system that can accommodate or will accommodate their special medical needs. Dr. Margaret Mastal, Director of Grants and Research for Health Services for Children with Special Needs (HSCSN), reports that there are not enough spaces in the public schools to accommodate special education children with medical needs. These children are often accommodated in inappropriate placements that can service the special medical needs. Most of these students should be in an inclusive classroom.

Dr. Mary Tierney, Director of Medicine and Public Health at the American Public Health Association and formerly Chairperson of the Pediatrics Department of DC General Hospital, reports that early childhood (age 3 through Grade 1) special education students with medical needs are often kept from inclusive placements in regular public schools because the school staff does not know how to facilitate the medical need. When confronted with medical needs of students, school staff worry about legal issues surrounding the medical need rather than what would be needed to service the medical need. As the issue is raised from one level of administration to the next, the student sits without service. HSCSN and similar groups are providing placements that can accommodate the medical disability; but the age group is often younger (HSCSN typically serves children from 0 to 2 years old) and the education is not inclusive.

Davene White, Coordinator of Prenatal/Pediatric Care at Howard University Hospital, wanted a charter school for young children because she knows the importance of early intervention. Ms. White directs Project ROSE, which is a medical early intervention program in all of the hospitals in the District and is funded by the District's Department of Health. She works closely with young families and has found a significant need for early childhood education rather than day care. She knows a number of families whose children are not special needs but who would benefit from a strong early childhood education program.

Eagle Academy PCS will provide services to accommodate the medical support the special needs children require to learn in an inclusive classroom. Eagle Academy PCS will coordinate its efforts with Howard University Hospital to ensure that medical staff, primarily nurses, are available to service the student's needs and to train school staff regarding the medical needs of the children. Eagle Academy PCS health staff will work with families and medical agencies to

^{&#}x27;Ibid.

support the services these students need.

Increasing evidence supports the benefits of beginning children's education early. Children who do not learn to read well have at least one major characteristic in common, lack of phonemic awareness. Each child may have additional personal issues, but lack of phonemic awareness is the one characteristic that each non-reader possesses. All good readers have phonemic awareness. The higher the reading level or skill, the greater the phonemic awareness.

There is evidence to support a lack of awareness of numeric functions as one of the characteristics of people who do not perform well at mathematics. Students who understand the concrete correspondence of numbers and the way numbers interact are good mathematics students. The foundation for understanding numeric functions begins early and must be learned before the student can progress.

Students entering the District of Columbia Public School Systems, traditional and charter, are behind the national average kindergarten age group when they enter. As students progress through the traditional DCPS system, they continue to lag behind. Education Week cited the District of Columbia as providing the second most financial support for their students among the 50 states and DC, but pointed out that the DCPS was last in reading and mathematics test scores for fourth, eighth, and eleventh grade students.

Eagle Academy PCS will use a curriculum and instructional program that involves active learning and allows for students to have different levels of readiness. The curriculum and instructional program selected is Academic Play, which is new and developed for use in inclusive classrooms for this age group. Academic Play is based upon 30 years of work with preschool, pre-kindergarten, and kindergarten children in inclusive classrooms. The curriculum is thematic and allows children to master the various academic skills and knowledge within the context of thematic structured play. Children move at their own rate. If they are not ready to learn a particular concept this week or this month, it will be re-introduced later in the program so that the child masters the concept or skill when the child is ready.

Academic Play encourages children to learn fundamental facts and skills through play. Learning the alphabet by singing the alphabet song is fairly typical. During or after learning the song, the children must be able to associate the letter in the song with sight recognition of the letter. Some children may learn this in a few weeks, some children may learn this over two years. The curriculum is structured so that children have many opportunities in learning activities to acquire the knowledge and skill. The activities are developmentally appropriate and can be tailored to each student's level so that each student is experiencing genuine accomplishment. Each student is recognized for his/her accomplishments. The system of recognition allows students who have different rates of growth to be successful together in the same classroom. The staff knows that rapid academic skill acquisition at this age is not indicative of how well the child will perform later nor is it indicative of how intelligent the child is.

By having a repetitive skill and knowledge curriculum with opportunities for in-depth exploration, Eagle Academy PCS students can be assured of learning the reading skills repertoire essential for school success. The mathematics program is similarly constructed. Students do not think of themselves as learning to read or learning to do mathematics, they think they are participating in a thematic play activity that requires students to learn math and reading to have fun. All content areas are included in the curriculum: science, literature, social studies, language arts and mathematics.

Academic Play has also included an extra year of pre-kindergarten for children who are not Eagle Academy Public Charter School 6/1/01 ready for kindergarten. The extra year is needed for many children who are not socially ready to enter kindergarten or may not be academically ready to enter kindergarten. A rubric for assessing when students may move from pre-kindergarten to kindergarten (graduate) is being developed. Each child placed in the Advanced Pre-Kindergarten program will have an educational program designed to meet the specific developmental needs of the child.

Academic Play also requires parents to participate. Parents must be ready to sing with their children, read to their children, count with their children, identify colors, listen, and support their child. Each teacher will work with the parents to achieve the parent support the child needs.

Small schools work better for young children. Each Eagle Academy Center will have approximately 132 students. Eagle Academy PCS will grow with the addition of each Eagle Academy Center. Two will be opened in the first year and two in the second year. By opening four centers in two years, Eagle Academy PCS will provide the educational programs and services that the children need and gain experience in operating the charter. Eagle Academy PCS will also have the experience and "track record" to seek NAEYC accreditation.

Eagle Academy PCS will open two more in the fourth year and will open the final two in the fifth year. We want our children to have excellent facilities. Our understanding of the facilities situation of other charter schools and our discussions regarding financing capabilities within the District leads the Board of Trustees to believe that the slower development of facilities is the best strategy for having the opportunity to establish excellent facilities and to acquire financing for these facilities.

b. Mission and Philosophy:

The mission of Eagle Academy Public Charter School is to have each student ready socially, emotionally, personally, and academically to succeed in elementary school.

The philosophy of Eagle Academy Public Charter School is that each child develops at her/his own pace and the educational program must support the student's learning when the student is ready. How quickly a student learns something is not indicative of how capable a student is. The educational program must create opportunities for each child to develop at his/her own pace however rapid or slow that pace may be. Students who master the fundamentals of reading and mathematics and learn to enjoy their ability to solve problems will succeed in school academically. Students must also learn to work with others effectively and to participate positively in building a school community. Each student must also learn to appreciate himself or herself as an individual. All of this can take place in the context of structured play and problem solving activities. Students with special needs must be part of the regular school community. Education requires that regular education and special education students learn to work together and appreciate each other's differences.

b. Educational Focus:

Eagle Academy Public Charter School has an educational focus: early childhood learning. This requires Eagle Academy PCS to be thematic; every week is a different theme that is for the whole school. Pre-Schoolers and first graders will study at age-appropriate levels but using the same theme. The other educational focus of the school is inclusive education. Students with disabilities can often outgrow apparent problems with the correct support at school and at home.

Students with disabilities can learn to grow educationally and to interact appropriately with peers. This allows the student with the disability to learn to accept the disability while continuing to accept the challenge of growing and learning.

d. Goals:

Academic Goals:

- Students will achieve the District of Columbia Standards for Pre-School, Pre-Kindergarten, Kindergarten, and Grade One.
- Students will learn to speak Standard English clearly and effectively as measured by formal oral assessments given three times per year and by teacher observation in classroom presentations and informal interaction with other students in a classroom setting.
- Students will demonstrate appropriate developmental achievement on the District-wide assessment used by the District of Columbia Public Schools for all cognitive, social, and psychomotor skills.
- Students eligible to take the district-wide assessment will have average test scores above District of Columbia Public Schools' averages.
- 5. All students will read at least at grade level by the end of First Grade.
- 6. All students will pass all courses every year.
- 7. All students will be able to integrate the various content areas with one another.
- Students will develop an appreciation for cultural differences as demonstrated by planning and participation in at least three multicultural events each year in the school community and/or local community.
- Students will demonstrate respect for cultural differences in their daily lives in their school community and the external community as observed and recorded by the instructional staff and parents.
- 10. Students will develop an informed aesthetic appreciation and participate in at least one of the fine and performing arts.
- All students achieving the above standards includes Limited English Proficiency and classified students.

Pre-School (3 Year Old) Academic Goals:

- Students will learn to speak in sentences talking to peers, to teachers and other adults, to a
 group (e.g., circle time, show and tell), and will use proper pronunciation of consonant
 sounds appropriate for the age level (i.e., speech development charts).
- Students will recognize the shapes of letters that form the alphabet and know that the alphabet is composed of letters.
- Students will be able to identify the four basic shapes: circle, square, rectangle, and triangle.
- 4. Students will be able to recognize and name the numerals 1 through 10 and know the ordinal numbers, first, second, third and last.
- 5. Students will learn to recognize a calendar, day, week, and month.
- Students will learn the seasons and the change of seasons in terms of how nature changes and how we change our dress to match.

- Identify and name colors: red, orange, yellow, green, blue, purple, black, brown, white, and pink.
- 8. Students will understand relationships: size small/large, big/little; Tactile: hard/soft, smooth/rough.
- Students will develop skills to listen, work cooperatively in a group, wait their turn, and socialize effectively with other children and adults.
- Students will develop the skills to sequence items, identify relationships, and build upon previous knowledge.
- 11. Students will participate in multicultural activities in the classroom and express enjoyment with practices and/or foods that are culturally diverse.
- 12. Students will express a desire to work with other children with whom they are different in some aspect.

Pre-Kindergarten (4 Year Old) Academic Goals:

- Students will learn to use proper pronunciation of consonant sounds appropriate for the age level (i.e., speech development charts), dictate stories, label items, and rhyme words, phrases, and sentences.
- Students will recognize and name the upper and lower case letters of the alphabet.
- 3. Students will recognize their own printed name, first and last, identify the letters in the name, and where appropriate (small motor skills readiness) properly print the first name.
- Students will be able to identify the six basic shapes: circle, square, rectangle, triangle, rhombus, and ellipse.
- 5. Students will be able to recognize, name, and print the numerals 1 through 20 and know the ordinal numbers, first, second, third, fourth, fifth, and last.
- 6. Students will learn to count the days of a week, months in the year, the seasons, and four national holidays.
- 7. Students will learn the seasons and the change of seasons in terms of how nature changes and how we change our dress to match.
- 8. Identify and name colors: red, orange, yellow, green, blue, purple, black, brown, white, and pink.
- Students will understand relationships: size small, medium, large, smaller, smallest, bigger, largest, short, tall, shorter, etc; and opposites: over/under, above/below, in/out, etc.
- 10. Students will develop skills to listen, work cooperatively in a group, wait their turn, and socialize effectively with other children and adults.
- Students will develop the skills to sequence items, identify relationships, and build upon previous knowledge.
- 12. Students will participate in multicultural activities in the classroom and express enjoyment with practices and/or foods that are culturally diverse.
- Students will express a desire to work with other children with whom they are different in some aspect.

Kindergarten Academic Goals:

- 1. The students read at least five, age-appropriate books or book equivalents each year.
- The student reads and comprehends informational materials to develop understanding and produces pictorial or oral work.

- 3. The student reads aloud, accurately (in the range of 60-70%), familiar material, and in a way that makes meaning clear to listeners.
- 4. The student participates in one-to-one conferences with a teacher, paraprofessional, or adult volunteer, in which the student initiates new topics, asks relevant questions; responds to questions with appropriate elaboration.
- 5. The student participates in group meetings, in which the student: displays appropriate turn-taking behaviors; actively solicits another person's comment or opinion; offers own opinion; responds appropriately to comments and questions; volunteers contributions;
- 6. The student prepares and delivers an individual presentation.
- 7. The student demonstrates an understanding of basic rules of the English language in oral work.
- 10. The student responds to non-fiction, fiction, poetry, and drama using interpretive, critical, and evaluative processes.
- 11. The student demonstrates understanding of a mathematical concept by using it to solve problems e.g., adds and subtracts whole numbers.
- The student produces evidence that demonstrates understanding of geometry and measurement concepts.
- 13. The student demonstrates logical reasoning in mathematics.
- 14. The student produces evidence that demonstrates understanding of properties of objects and material.
- 15. The student produces evidence that demonstrates understanding of characteristics of organisms.
- 16. The student produces evidence that demonstrates understanding of properties of earth materials.
- 17. The student produces evidence that demonstrates understanding of objects in the sky.
- 18. The students demonstrates knowledge of the history of their family and school community;
- 19. The student will demonstrate skills in differentiating value choices in daily events.

Grade One Academic Goals:

- 1. The students read at least twenty-five, age-appropriate books or book equivalents each year.
- 2. The student reads and comprehends informational materials to develop understanding and produces written (pictorial allowed) or oral work.
- 3. The student reads aloud, accurately (in the range of 85-90%), familiar material, and in a way that makes meaning clear to listeners.
- The student write a report or a narrative that responds to a book and a personal idea.
- 5. The student participates in one-to-one conferences with a teacher, paraprofessional, or adult volunteer, in which the student initiates, asks questions; responds; uses language cues; confirms understanding by paraphrasing the adult's directions or suggestions.
- 6. The student participates in group meetings, in which the student: displays appropriate turn-taking behaviors; solicits another person's comment; offers own opinion; volunteers contributions; gives reasons in support of opinions.
- 7. The student prepares and delivers an individual presentation.
- 8. The student demonstrates a basic understanding of the rules of the English language in written and oral work.

- 9. The student analyzes and subsequently revises work.
- The student responds to non-fiction, fiction, poetry, and drama using interpretive, critical, and evaluative processes.
- 11. The student produces evidence that demonstrates understanding of arithmetic and number concepts: Adds and subtracts whole numbers
- 12. The student demonstrates an understanding of the base ten place value systems and uses this knowledge to solve arithmetic tasks:
- 13. The student estimates, approximates, or uses exact numbers, as appropriate, in calculations.
- 14. The student describes and compares quantities by using concrete and real world models of simple fractions.
- 15. Describes and compares quantities by using whole number up to 50.
- 16. The student produces evidence that demonstrates understanding of geometry and measurement concepts; that is, the student.
- 17. The student demonstrates logical reasoning throughout work in mathematics, i.e., concepts and skills, problem solving, and projects.
- 18. The student demonstrates conceptual understanding by using a concept accurately to explain observations and make predictions and by representing the concept in multiple ways (through words or pictures).
- The student produces evidence that demonstrates understanding of properties of objects and material.
- 20. The student demonstrates conceptual understanding by using a concept accurately to explain observations and make predictions.
- 21. The student produces evidence that demonstrates understanding of: characteristics of organisms.
- 22. The student demonstrates scientific inquiry and problem solving by using thoughtful questioning and reasoning strategies, common sense and conceptual understanding
- 23. The student demonstrates competence with the tools and technologies of science
- 24. Students will use a variety of intellectual skills to demonstrate their understanding of major ideas, eras, themes, developments, and turning points in the history of the United States, District of Columbia and Tri-State Region.

Non-Academic Goals (Age 3-Grade 1):

- 1. The attendance rate for all students will exceed 90%.
- All special needs students will be evaluated and have an IEP written within 90 days of being identified.
- All students will develop positive values that will be applied to their personal and educational lives.
- 4. All students will develop work habits that will support their educational growth, and their effective engagement with peers, family, school community, and broader community.
- 5. Students will have high expectations for themselves.
- Students will demonstrate respect for themselves, their peers, families, and community.
- 7. Students will learn to take responsibility for themselves and for their actions.
- 8. Students will learn to work and play with those who are culturally different.
- 9. Students will learn to share, respect others' possessions, and be part of a group.
- Students will grow emotionally: develop self-restraint, express feelings, adjust to Eagle Academy Public Charter School 6/1/01

transition and change, develop a sense of humor, and establish independence.

- Students will demonstrate appropriate large muscle development and small muscle development.
- 12. Students will learn to listen to adults, to peers, and to follow directions.

Organizational Goals (Age 3-Grade 1):

- 1. The School will implement the Academic Play whole school design;
- The School will maintain the structure and integrity of the Academic Play Program throughout the year:
- 3. The school will implement a content integrated curriculum that allows students to transfer learning from one content area to another.
- The School will complete Special Needs Assessments and have Individualized Education Program written for every known classified student by September 15.
- The school will have an active, participating parent association before the opening of school.
- 6. Each teacher will make a minimum of two home visits to each student during the school year.

Governance Goals (Age 3-Grade 1):

- The Board will comply with all federal, state, and local laws for charter schools and non-profit organizations.
- 2. The Board will certify that there are at least two parent members on the Board of Trustees.
- The Board will implement an effective, efficient administrative structure for the operation and growth of the school.
- 4. The Board will establish policies that will enable the school to achieve its goals.
- 5. The Board will approve policies and procedures for financial management.
- The Board will approve policies and procedures for educational management.
- 7. The Board will engage in appropriate contracts to ensure the successful implementation of Academic Play, quality professional development for staff, early identification of learning and physical disabilities of students, and the supportive materials and resources necessary for the success of the school's staff and students.

2. Academic Design

a. Student Content and Performance Standards:

Academic Standards (Age 3-Grade 1):

The Board reviewed curriculum school designs for early childhood programs. The Board reviewed the literature and narrowed the decision to Academic Play.

Academic Play curriculum focuses on the concepts and skills that students must master to be successful in future academic programs. The Academic Play program is based on developing students' cognitive, affective, and psychomotor abilities. The Academic Play program contains the intended learning outcomes for children⁵ (the curriculum); the physical design of the classrooms and school facility; the instructional practices for achieving the goals and objectives to reach the standards; the support materials needed for the program; and a reference list of the

Johnson, Mauritz. 1986. Curriculum Development for Effective Schools, University of Chicago Press. Eagle Academy Public Charter School 6/1/01

places to order all materials. Each week has a theme for the entire school. All learning revolves around the weekly theme.

Limited English Proficient (LEP) students will be expected to achieve the same standards as all other students. The Eagle Academy PCS will use a language immersion program to enable students to achieve mastery of English quickly. All students will remain together for the morning program. In the afternoon, the Limited English Proficient students will engage in intensive ESL classes focused around the regular academic program. The multi-cultural component of the curriculum of the school will help the student's values and sustain their own culture while mastering spoken and written Standard English.

Every classroom will be inclusive. Academic Play is designed to allow each child to develop at his/her own pace. Developmental rates vary greatly in early childhood. The curricular structure supports the varied development of children without labeling children. Teachers track the skill performance in a student portfolio and can decide when a particular child is ready to master a previously taught skill. With the weekly thematic approach, the introduction of different challenges for different students can be accomplished seamlessly.

Academic Play requires the involvement of parents. Parents will have homework to do with their children each night. Parents will be required to read to their child, listen to the child's recount of the day's events, help a child learn a song, sing some rote learning songs with the child, support the one-to-one correspondence of objects and numbers, and provide similar support daily. The school sends home a daily report to the parents. A similar form will allow the parent to send a daily report to the teacher.

The precise steps for achieving the following standards are as follows:

- 1. Establish and adopt clear, achievable standards.
- 2. Hire staff committed to those standards.
- 3. Train staff in the pedagogical practices to facilitate student achievement.
- 4. Train staff in the appropriate school climate practices to achieve those standards.
- 5. Orient and train parents regarding the schools standards, daily instructional practices including homework, the extended day, and the extended school year.
- 6. Keep parents informed on a regular basis regarding the progress of their child(ren) and the progress of the school staff in achieving the standards.
- 7. Ensure the administrative staff is "paying attention to details" to ensure the climate and pedagogical practices are being implemented appropriately.
- Select appropriate texts, software, support material, and field trips to achieve the standards.
- 9. Establish the appropriate fiscal and administrative processes to support the school.
- 10. Establish weekly academic feedback in the forms of portfolio assessments that are developed and maintained by the teacher and shared with the Head Teacher.
- 11. Ensure that there is clear, constant communication between and among all staff working with the students and that this information is coordinated so that the parents know what is happening to the student and why.
- Conduct rigorous accountability audit twice per year to assess progress and to identify areas of strength and areas that need improvement.

Each of the above steps is explained in detail in this application. The application will serve as the resource guide for implementing the charter and will serve as the basis for conducting the accountability plan.

Special education students will be expected to attain the same performance standards as the Eagle Academy Public Charter School 6/1/01

regular education population. Special education students will need additional support and more time to match these standards, but all special needs students except the most severely handicapped will be expected to perform at high levels of achievement. The Eagle Academy PCS will implement an inclusion program with a resource room to support the special education students. The Board intends to contract with Educational Support Systems to conduct all assessments and specialized support services for students and to implement an immersion training program for all teachers.

Early Childhood Education Program

Eagle Academy PCS intends to work with Academic Play in field-testing their program. The Academic Play curriculum requires that the discrete subject matters be integrated for the students and that the instructional program integrate the pedagogy into the students' natural learning processes. The following sections are segregated so that the adult reader can be assured that each child will receive a challenging academic program, which will encourage the child to learn at a very high level. The implementation of the program integrates all of these areas throughout the day for each child.

To begin the Pre-School and the Pre-Kindergarten Program, Eagle Academy PCS will use the Standards developed by the District of Columbia Public Schools. Where DCPS Standards are not available, Eagle Academy PCS has consulted content area sources such as the National Council of Teachers of English National Standards to use. The Board has also used Standards and Curriculum from national early childhood resources. The following standards for mathematics, science, reading, and social studies are adapted and adopted from the District of Columbia Public Schools for Pre-Kindergarten (see Appendix A for Performance, Essential Skills, and Technological Skills as they relate to standards):

Mathematics:

- 1. Number and Operation: The student interprets multiple uses and forms of numbers and how they relate to each other, fluently uses computational tools and strategies, estimates when appropriate, and solves real-life problems.
- Patterns, Functions and Algebra: The student generalizes patterns and functional relationships, uses symbols to represent mathematical situations, analyzes change in real and abstract situations, and solves real-life and career-related problems.
- 3. Data Analysis, Statistics, and Probability: The student collects, organizes, represents, evaluates and interprets data; makes a prediction based on data, applies basic understandings of chance and probability, and solves real-life and career-related problems.
- 4. Measurement: The student selects and uses appropriate tools and units for systems of measurement, applies a variety of techniques to determine measurements, and solves reallife and career-related problems.
- Geometry and Spatial Sense: The student analyzes characteristics of two- and threedimensional geometric objects, uses visual and spatial reasoning to analyze mathematical situations, and solves real-life and career-related problems.

Reading/English/Language Arts

 Language as Meaning Making: Students comprehend and compose a wide range of written, oral and visual texts.

- Language as Literature: Students respond in many ways to a rich variety of literary texts and relate texts to life.
- 3. Language for Research and Inquiry: Students use language and symbol systems (e.g., timelines, maps, graphs, and charts) to define problems and organize information.
- Language for Social Communication: Students use language in a variety of social contexts, participate in a number of language communities, and understand the social and cultural influences on text.

Science

- 1. Life Science: Observe, investigate, describe and classify living things; explain life cycles, diversity, adaptations, structure and function of cells and systems reproduction, heredity, interdependence, behavior, flow of energy and matter and changes over time.
- Physical Science: Observe, investigate, describe and explain the structure, properties and changes in properties of matter; forms of energy, its transfer actions, interactions and conservation; motions and forces; chemical reactions; interactions of energy and matter.
- 3. Earth and Space Sciences: Observe, investigate, describe and explain the properties, structure, and origin of the earth system, the solar system and the universe.
- 4. Earth and Space Sciences: Observe, investigate, describe and explain changes in the earth and sky with time, energy in the earth system and geochemical cycles.

Social Studies

- 1. Students will understand and provide examples of various family units
- Students will know the personal safety rules and be able to demonstrate them.
- 3. Student will understand himself in relation to family, community, world in which he/she lives.
 - 1. History: Identify key terms associated with family and describe ways that family members, and teachers influence students' daily lives.
 - Civics: Identify major activities and customs associated with family and how those activities enrich each person's life.
 - 4. Associate the classroom as a form of family
 - 5. Geography: Extend the concept of interrelatedness with location of classroom to a neighborhood, to a city, and to the world at an age appropriate level.

Art:

- Colors: The student identifies multiple colors and how they relate to each other, fluently
 uses combination of colors to represent ideas or objects, and applies to various media.
- 2. Tools: The student uses a variety of art tools (crayons, finger paint, paste, scissors, various forms of sparkles, pre-printed objects) to express relationships.
- 3. Media: The student expresses ideas in two dimensional and three dimensional media.
- 4. Relationship: The student selects and uses appropriate tools and units from other content areas as part of the art process; the student uses art as a way to understand and express other content areas.
- Multicultural: The student selects and uses appropriate tools and materials to express understanding of and/or enjoyment of another cultural.

Music

- Sequence, Story, and Memorization: The student will learn to sing new songs from memory through repetition and will choose appropriate times to engage in song activity.
- 2. Rhythm: The student will keep rhythm through clapping, bouncing, tapping, playing Eagle Academy Public Charter School 6/1/01

instrument, and maintaining the appropriate beat to the words sung.

- 3. Instruments: The student will learn to use a variety of percussion instruments and ringing instruments to express emotions, ideas, or to respond to student and teacher requests.
- 4. Content Integration: Student will use music as a way to learn to count, identify objects, share socially, speak Standard English, learn history, learn culture(s), and achieve other goals in other content areas.
- Multicultural: The student selects and uses appropriate instruments and materials to
 express understanding of and/or enjoyment of another cultural or people who are different
 from that child.

All children will know the alphabet and be able to associate the symbol of a letter with the pronunciation of the letter; all children will be able to count to 20 and will be able to associate the symbol of numbers from 1-20 with the pronunciation of that number; students will know that numbers can be combined to make new numbers; children will know that living things come in a variety of forms, e.g., insects, bugs, animals, plants, people.

Non-Academic Standards (Pre-School and Pre-Kindergarten):

The non-academic standards are part of the regular content of the Pre-School and Pre-Kindergarten curriculum and are fundamental to growth in the traditional content areas and to the appropriate development of the child as a good adult citizen. (A sample summary is in Section b. Curriculum.) These standards apply to all students: regular education, LEP, and special needs.

Physical Education

- Fine Motor Skills: The student will learn to manipulate a pencil, crayon, small toys, and scissors to achieve pre-set goals; students will learn to print; student will learn to cut vertical and horizontal lines and free style.
- Gross Motor Skills: The student will learn to do the following: run, jump, hop on each foot, climb, skip, catch a ball, throw a ball, walk a fine line, bounce a ball, walk a balance beam.
- 3. Attentive skills: The student will learn to sit in a group quietly for 15 to 20 minutes.

Social/Emotional Development

- 1. Social Development: The student will learn to share, take turns, learn rules, follow rules, and cooperate wit peers and adults.
- Emotional Development: The student will learn to express feelings appropriately, practice self-control, and demonstrate self-confidence.
- 3. Self-Help skills: The student will learn to take care of belongings, take care of school property, dress one's self, e.g., buttoning, snapping, zippering, matching button levels.
- Multicultural skills: The student will learn to form friendships with peers who are different and to trust adults who are different.

Non-Academic Standards (K-Grade 1):

The non-academic standards are as follows: problem solving, communication techniques, information techniques, learning and self-management tools and techniques. (A sample summary is in Section b. Curriculum.) These standards apply to all students: regular education, LEP, and special needs.

b. Curriculum: (See Appendix A for a sample of each curriculum) Overview:

The Eagle Academy Public Charter School, will offer Pre-School through Grade 1 students the Academic Play educational programs in which students will master reading and mathematics early in their academic careers in order to maintain high academic growth in all content areas. Eagle Academy PCS will contract to provide a whole school development program with staff training and grade level materials in English/Language Arts, Mathematics, Science, and Applied Learning to ensure that all students develop mastery of academic and non-academic knowledge, skills and abilities.

The Eagle Academy PCS curriculum is challenging, problem-based, and uses the best practices of successful early childhood programs and practices. The program will engage experienced early childhood consultants to train staff and implement a problem-based, student-centered curriculum. The pre-reading program will develop phonics skills, letter recognition, and letter relationship abilities. The pre-mathematics program will develop number recognition, number association, and letter relationship abilities.

The Eagle Academy PCS will use computers in the educational program. Each classroom will be equipped with three computers and a networked printer."

School Curriculum, Ages 3 & 4

The Eagle Academy Public Charter School will use a problem-centered, activity based curriculum to develop each student through the student's own interests and observations and to prepare each student to be successful when the child enters the regular school.

Literacy and Language Arts

The early childhood curriculum is literacy based. Children are read to frequently. There are many books of various types about the room and children are encouraged to look at the books and to handle them. The idea is not that children will read when they are three or four years old but that they will become familiar with and enjoy books as part of their life. Students will anticipate and request that books be read to them. They will mimic reading even though they cannot read. They will learn the flow of words on a page.

All children will know the alphabet and be able to associate the symbol of a letter with the pronunciation of the letter; all children will be able to count to 20 and will be able to associate the symbol of numbers from 1-20 with the pronunciation of that number; students will know that numbers can be combined to make new numbers; children will know that living things come in a variety of forms, e.g., insects bugs, animals, plants, people.

The lessons will be developed from the material with which children are familiar. Teachers will observe the children's interest and activities while they play and interact and use those interests and activities to shape the teachers' pedagogical practices that will engage the children in learning new skills and new content. Teachers will be required to be observant and use the children's expressed interests to move the children toward new patterns of behavior and new interests.

Play is a vital part of a child's life and so it will be at school. Children learn best when they learn at play. Teachers will help children learn to improve their play so that it is more structured and thereby provides more joy and sense of accomplishment to the child. Children will learn the structure to academics, the world, and to life using structured play.

Certain types of material, which will encourage play with those objects, will dominate

Northwest Educational Technology Consortium. (April 23, 1997). "Technology plans—resources online." http://www.netc.org. Accessed, December 1, 1997.

sections of the room. There will be an area for toys, art material, blocks and building item, books and literacy, and finally, for living, e.g., play kitchen area, pets, growing things.

Typical Pre-School Day

The students will arrive in the classroom at 8:30 AM. Students will locate and identify storage space for personal belongings and engage in open play. Circle time shall begin at 8:50 AM with children being seated on the carpeted part of the floor in a semi-circle or in the lap of an aid. The children face the display area for nametags, calendar, weather, and basic concepts charts. Circle time begins with attendance, which includes simple math such as counting the number students who are present and figuring out who and how many children are missing. This is followed by activities in which every child participates in the following activities: name recognition, name spelling, calendar activities, weather conditions, the *Pledge of Allegiance*, and the singing of *America*.

The first day of the week, "helper" responsibilities are assigned. Children are encouraged to relate experiences or tell "news" from outside of the classroom during circle time. The children will learn to take turns, share, listen, ask questions, and speak in front of a group. Children will engage in language experience exercises that will continually reinforce the learning of the alphabet. At 9:10 circle time is concluded and "theme, Letter, or Number learning time" commences with the introduction of the topic for the day.

Between 9:40 and 10:00 children will have bathroom time and snack. They will learn behavior expectations for walking in line, good hygiene habits, bathroom "monitor" and snack "helper" responsibilities, counting and measuring supplies, and meal time etiquette (manners). The children gather at assigned seats at desks or tables for a snack which consists of fruit juice and crackers or cookies. Children learn to sit quietly, eat properly, and drink properly. Socially proper manners are taught formally and informally during this session. (During the 9:30 to 10:30 period, students in the English as a second language program will receive 15 minutes of instruction to prepare them for the mathematics activities.)

At 10:00 students will engage in art activities that incorporate the language lesson and writing as well, e.g., how to hold a crayon or pencil. Students will be given both structured and unstructured materials to develop their creativity and also help to shape their small motor skills. Following directions and listening skills are taught and reinforced during this time. Children will learn their colors and the composition of colors over time.

Center time will follow art at 10:30. This time may be combined with art to allow time for children to participate in small groups or one-on-one with the teacher or assistant if necessary for art, while the remainder of the group has center time. During center time the children will learn to play cooperatively with their peers.

At 10:50 the children will exit the classroom for 30 minutes of outdoor play. The outdoor play is proceeded by discussion of proper social behavior; e.g. taking turns, sharing, safety, and similar concepts that can be made concrete by playground activities and experiences. During inclement weather, planed activities to encourage large muscle development will take place.

Following outdoor play (11:20 – 11:40), the children gather in a circle on the floor for a formal music lesson. Students may sing a song with the counting numbers or count the number of objects the teacher is holding. The students will then engage in activities that involve one-to-one correspondence or concrete practices that help form the number concept. Children may then move to their desks to color or do other activities that reinforce and practice what they have just

learned. They will form a circle at the end to share their work and help each other internalize the concept. All content areas are interconnected during the "Circle" activities. Children will use art, music, and physical activities to learn reading readiness and mathematics readiness. Everything is interconnected especially at this age. Children are taught transference from one content area to another because all the lessons use the knowledge universe of children upon which children grow their learning and understanding.

The morning will conclude with 20 minutes set aside for a story.

The hour from 12:00 to 1:00 is designated for lunch and outdoor play. Children will learn to become independent by preparing their table place for eating (placing items from their lunch container on the table, storing their containers), cleaning up, and disposing of trash. Proper table manners are stressed. Following lunch the children go outside for unstructured play.

Prior to quiet-time/nap time (1:00-2:15) the children will be toileted.

The children will be awakened by 2:15, toileted, and be given a snack.

At 2:35 the children will participate in activities designed to enhance and reinforce the theme, letter or number for the week. These activities may include cooking, science experiments, games, finger plays and poems, or be designed to encourage abstract thinking.

Children will be encouraged to bring items for Show and Tell (3:00-3:30) that will be compliment the theme, letter, or number for the week. An example might be an item that "begins with" the letter of the week. During this time children will develop the social and verbal skills necessary to speak in front of a group and share information. If time allows, the class may participate in a music time designed to allow the children to choose and lead songs previously learned.

Prior to dismissal, the children will be read a story or participate in a literature based experience. This may include "acting out" stories, use of the felt board, and characters or tape-stories

At 3:50 the children will be directed to gather their personal belongings, put of outer garments, and prepare to leave for the day or move on to the aftercare program.

Pre-Kindergarten Sample Curriculum (See Appendix A)

Reading and Language Arts

Language as Meaning Making

Performance Standards

The student:

- 1. demonstrates phonemic awareness of orally blending
- demonstrates print awareness;
- 3. explores directionality of print;
- 4. identifies some letters of the alphabet;
- 5. identifies first name in print;
- 6, recognizes correspondence of spoken word to printed word;
- 7. names familiar labels, signs, book titles;
- 8. recognizes that print conveys a message;
- 9. turns pages in a book left to right;
- 10. demonstrates phonemic awareness, orally blending sounds;
- 11. identifies sounds that are the same and different;
- 12. names rhyming picture;

- 13. explores hearing likeness/differences in sounds;
- 14. uses pictures, letters, and words to communicate meaning;
- 15. draws/writes to convey a message and attempt to read it back;
- 16, produces random letters and letter-like forms.

Essential Skills

The student:

- 1. names initial and final consonants, vowels, word syllables:
- 2. recites poems, stories and finger plays;
- 3. selects books for a variety of purposes (informational, enjoyment or theme related);
- explores phonetic, sound/symbol correspondence, words and sentence structure to connect language as meaning making:
- 5. determines cause and effect relationship in text;
- 6. "reads" and comprehends the equivalent of 30 books;
- speaks for a variety of purposes (to inform, to express personal opinion, expressively/creatively e.g., poems, finger plays, story retells);
- names story elements (e.g. characters/events);
- 9. increases sight vocabulary words;
- 10. asks and responds to questions with appropriate elaboration;
- 11. relates correspondence of spoken word to printed word;
- 12. produces rhymes;
- 13. draws pictures to convey an idea;
- 14. writes some letters randomly;
- 15, uses multiple cues to gain meaning of words.

Technology Integration

The student:

- 1. names and uses input devices (e.g., mouse, keyboard, remote control);
- communicates about technology using developmentally appropriate terms;
- 3. uses computer software to reinforce and enhance learning letters and sounds.
- 4. names and uses output devices (e.g., monitor, printer):
- 5. uses and recognizes the functions of the various keys on the computer;
- 6. demonstrates appropriate care and handling of technology equipment and software.
- 7. communicates about technology using developmentally appropriate terms.
- 8. uses computer software to reinforce and enhance learning letter and sounds
- 9. names and uses output devices (e.g., monitor, printer)

Language as Literature

Performance

The student:

- 1. responds to non-fiction, fiction, poetry;
- identifies recurring themes across works;
- 3. considers the differences among genres;
- 4. explains the reasons for a character's actions, taking into account the situation and basic motivation of the character:
- 5. differentiates between reality and fantasy, fiction/non-fiction.
- 6, makes inferences and draws conclusions about contexts, events, characters, and settings:

- 7. relates literary texts to his/her life, or the lives of others, and to retell a story;
- 8. asks appropriate questions about events, characters, and setting;
- 9. shows that print conveys meaning.

Standards Essential Skills

The student:

- 1. listens to, views, and experiences culturally diverse texts about families;
- 2. illustrates stories with comprehension;
- 3. dramatizes stories, finger plays, and poems;
- 4. predicts story and listens to a variety of genre (fiction, nonfiction, poetry, drama, rhymes, songs);.
- 5. names beginning, middle and end of a story;
- 6. identifies main ideas;
- 7. retells in correct sequence;
- 8. compares texts, poems and stories;
- 9. demonstrates orientation to book concepts:
- 10 identify the author;
- 11. identify the title;
- 12, identify the illustrator;
- 13. differentiates between real and make believe.

Technology Integration

The student:

- demonstrates a positive attitude towards technology use that supports and enhances reading and writing;
- 2. identifies various technologies;
- 3. demonstrates proper care and handling of technology;
- 4. identify his/her published works using technology;
- 5. listens to CD-ROM videotape laser disc stories;
- 6. demonstrates using technology to name, identify, apply listening skills;
- 7. uses technology to apply
 - 1. alphabet skills
 - 2. story reading
 - 3. story writing

Language for Research and Inquiry

Performance Standards

The student:

- 1. produces an oral report that expresses ideas that convey meaning;
- 2. demonstrates the ability to speak in a sentence, shows and tells, personal experiences;
- speaks; expressively/creatively (e.g., poems, finger plays, story retells);
- relates ideas and messages (e.g., one-on-one small/large group);
- 5. uses pictures, letters, and words to communicate meaning;
- 6. dictates ideas to be written down;
- 7. draws/writes with a practical intent (e.g., list and labels).

Essential Skills

The student:

1. generates and expresses ideas in a sentence;

- 2. describes people, places, things, and actions;
- 3. interprets picture/story ideas;
- 4. draws/writes/dictates a story;
- 5. uses pictures, letters, and words to communicate meaning;
- 6. draws to convey a message or idea;
- 7. speaks clearly to be easily understood:
- 8. speaks in complete sentences with subject/verb agreement;
- demonstrates oral language skills by providing specific details about specific information using language and symbols.

Technology Integration

The student:

- 1. names and uses word processing terms (e.g., cursor, load, save, print);
- 2. identifies keys on a keyboard which contain letters and numbers;
- demonstrates proper care and handling of technology.

Language for Research and Inquiry

Performance Standards

The student:

- 1. demonstrates a basic understanding of the rules of the English language in oral work;
- dictates orally expressive/creative intent (e.g., picture stories, personal narrative);
- 3. participates in activities that develop language use, grammar, and sentence construction;
- 4. identifies and uses conventions of language (decoding and encoding, writing, spelling);
- 5. constructs and generates sentences orally:
- 6. dictates language experience stories in own words;
- 7. identifies and uses vocabulary appropriate for the contexts.

Essential Skills

The student:

- 1. uses pictures, words or symbols to describe/name people, places, things, and actions;
- 2. revises language to make it more effective in communicating the intended message;
- 3. illustrates with drawings;
- 4. matches like/same objects:
- 5. finds the one that is different in an array;
- 6, matches words and symbols that are same or different.

Technology Integration

The student:

- 1. names and uses input devices (e.g., mouse, keyboard, remote control);
- 2. names and uses output devices (e.g. monitor, printer);
- uses technology for publication of work.

Language for Social Communication

Performance Standards

The student:

- 1. participates in one-to-one conference with a teacher, paraprofessional, or adult volunteer, in which the student:
- responds to questions/comments with appropriate elaboration;
- 3. demonstrates the ability to speak for a variety of purposes (to inform, persuade, and relate

to others):

- 4. initiates new topics in addition to responding to adult-initiated topics;
- demonstrates a basic understanding of the rules of English language in written and oral forms and uses language appropriately for varied purposes;
- 6. uses language to communicate ideas in a variety of social contexts.

Essential Skills

The student:

- follows two or more steps in oral directions and responds appropriately to both verbal and nonverbal cues);
- 2. generates and responds appropriately to questions;
- 3. participates in small and large group discussion;
- 4. connects print to picture to convey meaning;
- 5, speaks and uses correct word choice or order;
- speaks in complete sentences;
- 7. listens and takes turns;
- 8, connects text and personal experiences;
- 9. identifies and exhibits appropriate behavior:
- 10. interacts with others;
- 11. draws/writes with expressive/creative intent (e.g., picture stories, personal narratives);
- 12. monitors/self-corrects oral language use;
- 13, connects texts and personal experiences;
- 14. uses language to express independent, critical thinking.

Technology Integration

The student:

- 1. dictates orally a message that can be transcribed by an adult on the computer;
- 2. uses developmentally appropriate multimedia resources (e.g., interactive books, educational software) to support learning;
- 3. works cooperatively and collaboratively with peers;
- 4. uses the computer to compose, send, retrieve, read, respond to and forward data;
- 5. uses information from an existing database and developmentally appropriate software.

MATHEMATICS

Number and Operation

Performance Standards

The student

- 1. counts and recognizes number symbols;
- 2. describes and compares quantities by using concrete and real world models of whole numbers;
- 3. describes equal and unequal portions;
- 4, applies appropriate strategies to solve problems.

Essential Skills

The student:

- 1. uses one-to-one correspondence to compare sets of objects;
- 2. classifies sets of up to 5 objects as "more than", "less than" or "as many as";
- 3. counts by rote to 20;

- 4. counts up to 10 objects;
- 5. recognizes numerals through 10;
- 6. models equal and unequal parts of wholes using concrete objects.

Technology Integration

The student:

- 1. identifies various technologies;
- 2. demonstrates proper care and handling of technology;
- 3. demonstrates familiarity with the computer keyboard;
- 4. begins to use the mouse and/or keypad;
- 5. demonstrates familiarity with basic calculator keys;

Patterns, Functions and Algebra

Performance Standards

The student:

- 1. recognizes patterns in the environment;
- 2. builds simple patterns;
- 3. communicates and reasons mathematically;
- 4. applies appropriate strategies to solve problems.

Essential Skills

The student:

- 1. sorts objects by a single attribute:
- 2. repeats simple action and object patterns.

Technology Integration

The student:

- 1. identifies various technologies;
- 2. demonstrates proper care and handling of technology;
- 3, demonstrates familiarity with the computer keyboard;
- 4. begins to use the mouse and/or keypad;
- 5. demonstrates familiarity with basic calculator keys.

Data Analysis, Statistics, and Probability Performance Standards

The student:

- 1. uses concrete graphs to describe data;
- applies appropriate strategies to solve problems.

Essential Skills

The student:

- 1. collects and displays real-life data using concrete graphs;
- 2. interprets simple, concrete graphs.

Technology Integration

The student:

- 1. identifies various technologies;
- 2. demonstrates proper care and handling of technology;
- 3. demonstrates familiarity with the computer keyboard;
- 4. begins to use the mouse and/or keypad;

The student:

- compares and orders objects from smallest to largest, heaviest to lightest and longest to shortest;
- identifies and tells the use of a clock, calendar and scales.

Technology Integration

The student:

- 1. identifies various technologies;
- 2. demonstrates proper care and handling of technology;
- 3. demonstrates familiarity with the computer keyboard;
- 4, begins to use the mouse and/or keypad;
- 5. demonstrates familiarity with basic calculator keys.

SCIENCE

Life Science: Organisms and Environments

Performance Standards

The student:

- 1. uses senses to explore the local environment; (listens for birds, crickets, etc.; examines leaves, flowers, insects; touches bark of tree, branches, etc.; including use of hand lens)
- uses and identifies senses used to observe organisms in the classroom and on school grounds. Tells about observations; (teacher, peer, adult)

Characteristics of Organisms

- 1. examines friends and family for physical similarities.
- 2. describes or records information using drawings/photographs, etc.;
- describes and identifies differences between organisms; (verbal descriptions, drawings, dictated findings)
- 4. observes and describes the differences between living things in their own environment;
- examines and cares for classroom pets, insects, and plants etc. Describes or records observations using, drawings/photographs etc.;
- 6. notices physical differences between these animals and themselves.

Essential Knowledge and Skills

The student:

- 1. uses senses to find out about surroundings and her/himself. Knows and identifies different senses;
- 2. chooses magnifiers to help see things that could not be seen without them;

Characteristics of Organisms

- 3. examines physical attributes of people to know that people have different external features, such as the size, shape, and color of hair, skin, and eyes;
- 4. observes organisms in the classroom over a time and notices that they need water, and food.

Technology

The student:

- 1. uses magnifiers to make careful observations of organisms;
- 2. uses the mouse or touch pad to examine related software;
- 3, uses computer software programs;
- 4, uses audio cassettes to listen to scientific information about plants, animals, and the senses:

Physical Science: Properties of Objects and Materials

Performance Standards

The student:

- uses senses to explore and tell about properties of objects in the classroom and on school grounds.
- Observes, investigates, collects, counts, compares, draws, tells about objects observed indoors and outdoors such as trees, leaves, branches, blocks, hats, shoes, water colors, etc.:
- 3. matches a circle, square, and triangle to similar two and three-dimensional objects; Position of Objects and Materials
- 4. pushes and pulls objects to investigate and describe the movement of objects when pushed or pulled. (carts, cylinders, tubes, books, chairs, etc.):
- distinguishes real from fanciful attributes given to objects in stories, movies, poems, CD-ROMS, etc.

Essential Knowledge and Skills

The student:

 observes and manipulates objects to know they can be described in terms of their physical properties; (color, size, shape, texture, etc.)

Position of Objects and Materials

- investigates moving objects to know that the way to change the position of something is to give it a push or a pull;
- explains differences in stories that sometimes give things attributes they really do not have.

Technology Integration

The student:

- 1. uses magnifiers to make careful observations of objects;
- uses computer software programs about objects and the way things move:
- 3. builds a toy that can be pushed or pulled; (Rolls a marble down a paper ramp to push an object in front of it.)
- 4. uses audio cassettes to listen to science-related stories about objects and the way things

Earth and Space Sciences: Objects in the Sky

Performance Standards

The student:

- 1. observes and describes the sun and the moon throughout the school year; (drawing journals of the moon, sundials, shadows)
- 2. observes the sun and shadow of trees, plants, cars, at different times of the day and at different times of the year;
- 3. uses non-standard measurement to measure his or her shadow at different times of the day and tells about the change in movement of her/his shadow;

Changes in Earth and Sky

- 1. observes and tells about the weather each day;
- 2. uses symbols, drawings, letters or words to record daily weather on a calendar;
- describes clothing worn in different kinds of weather.

Essential Knowledge and Skills

Objects in the Sky

The student:

 observes the sun and moon throughout the year to know that the sun can be seen only in the daytime, but the moon can be seen sometimes at night and sometimes during the day; Changes in Earth and Sky

2. observes the weather to know weather changes somewhat from day to day.

Technology Integration

The student:

- 1. uses the mouse or keypad and the computer keyboard to interact with software related to the sun and the moon:
- 2. uses CD-ROM-based multimedia software and videos to obtain information about the sun and the moon and weather:
- 3. uses audio-cassettes to listen to stories related to the sun and the moon, night and day, and weather.

SOCIAL STUDIES

Chronology and Space in Human History

Performance Standards

The student:

- 1. identifies individual differences among family members, classmates, members of community, and people in the global community;
- 2. displays a positive self-concept and self-esteem;
- 3. reads and constructs simple picture time lines;
- 4. explains how communities change over time (using pictures, stories, and field trips);
- 5, measures calendar time by days, weeks, months and years.

Essential Skills

The student:

- 1. connects events and people to the here and now (e.g. M. L. King Day, President's Day, July 4th, Thanksgiving);
- 2. investigates family and friends in relationship to self:
- 3. identifies similarities and differences among individuals and families;
- 4. identifies the city in which he/she lives;
- 5. describes the characteristics of other peoples (e.g. African-American, Native American, Latino, Asian);
- 6. recognizes changes in relation to his/her own life and growth;
- 9.charts growth of self and others;
- 10. names and shows days of week in correct order.

Technology Integration

The student:

- 1. works cooperatively when using technology;
- demonstrates appropriate care and handling of technology equipment and software;
- 3. names and uses input and output devices (e.g., mouse, keyboard, remote control).

Historical Inquiry, Analysis and Judgment

Performance Standards

The student:

- 1. listens to and comprehends simple stories and follows simple directions;
- 2. distinguishes between fact and fiction;
- 3. formulates questions about stories, people, places, and events in history.

Essential Skills

The student:

- 1. practices and acquires the habit of listening to and following events of stories;
- 2. memorizes historical poetry and songs;
- 3. retells simple stories.

Technology Integration

The student:

- 1. becomes familiar with the keyboard;
- 2, uses functions of the various keys on the computer.

Scientific, Technological, and Economic Change

Performance Standards

The student:

- 1. explains basic economic concepts of needs, wants, scarcity, choice, money and division of
- 2. identifies ways in which peoples lives have changed from long ago to now;
- 3. exchanges money for goods and services (e.g. plays store).

Essential Skills

The student:

- 1. listens to and retells stories about inventions and discoveries;
- 2. matches descriptions of work that people do and gives examples;
- 3. identifies basic needs of people (food, clothing, and shelter) and wants;
- 4. practices using play money to purchase goods and services.

Technology Integration

The student:

- 1. uses input devices (e.g., mouse, keyboard, remote control) and output devices to operate computers successfully;
- uses developmentally appropriate multimedia resources (e.g., interactive books, educational software) to support learning;
- 3. works cooperatively when using technology.

Social Diversity and Social Change

Performance Standards

The student:

- 1. identifies pictures of people and artifacts of different cultures;
- 2. describes ways in which people live, work and play;
- demonstrates an understanding of simple geographic thinking.

Essential Skills

The student:

- 1, takes responsibility for certain classroom chores;
- 2. takes care of his/her own things (pencils, crayons, clothing, paper);

- 3. compares likeness and differences in families, ethnic groups, and societies;
- 4. listens to stories about immigrant children;
- 5. explains classroom rules and procedures;
- 6. creates a simple map of the classroom;
- 7. identifies basic global features (continents and oceans);
- 8. distinguishes between age appropriate maps and globes;
- 9. identifies basic directions (north, south, east and west).

Technology Integration

The student:

- 1. communicates about technology using developmentally appropriate terms;
- 2. works cooperatively and collaboratively with peers;
- 3. uses and recognizes the functions of the various keys on the computer.

Religious, Ethical, and Philosophical Forces in History

Performance Standards

The student:

- 1. applies the principles of the Golden Rule as expressed in major religions and ethical teaching (family, community, school);
- 2. formulates ideas of what is appropriate and inappropriate behavior in different situations;
- 3. illustrates making and changing rules:
- 4. exhibits acceptable classroom behavior;
- 5. describes different types of religious practices (e.g., holidays, celebrations).

Essential Skills

The student:

- 1. listens to, discusses, and makes up stories and fables, such as Acsop's, in which characters treat one another in fair and unfair ways;
- identifies examples of honesty, courage, and patriotism;
- makes judgments of what is "right" and "wrong" behavior in the classroom and on the playground;
- 4. cooperates with and helps others;
- 5. makes and follows rules;
- 6. lists behaviors that are considered good and those that are considered not good.

Technology Integration

The student:

- 1. uses input devices (e.g., mouse, keyboard, remote control) and output devices;
- 2. works cooperatively when using technology;
- 3. demonstrates appropriate care and handling of technology equipment and software.

Cultural History: Tradition, Creativity, and Diversity

Performance Standards

The student:

- 1. demonstrates an appreciation of cultural differences;
- 2. describes features in his/her natural and cultural environment;
- identifies similarities and differences of habits, patterns of living, and culture (e.g. celebrations, languages, foods, life styles) using simple stories, pictures and narratives.

Essential Skills

The student:

- 1. recognizes traditions, values and beliefs (e.g. holidays, family celebrations);
- 2. recognizes elements of culture through pictures and artifacts;
- 3. describes self as member of family, ethnic group, cultural groups and communities.

Technology Integration

The student:

- 1. uses input devices (e.g., mouse, keyboard, remote control) and output devices:
- 2. works cooperatively when using technology;
- 3. demonstrates appropriate care and handling of technology equipment and software.

School Curriculum Kindergarten:

The Eagle Academy Public Charter School will use the Academic Play curriculum for its core subjects.

Language Arts Standard

1. Reading

Reading is a process, which includes demonstrating comprehension and showing evidence of a warranted and responsible interpretation of the text. For most kindergartners the "reading" process will be listening to literature being read to them and showing evidence of comprehension by their oral response or by drawing pictures or by circling answers on a response sheet. As they near the end of kindergarten, most kindergartens will be beginning readers and able to read some text in some books. In providing evidence of a responsible interpretation, students may make connection between parts of a text, other experiences and make extensions.

- 1.1. The students read at least five, age-appropriate books or book equivalents by the end of the year. The student must have listened to at least 20 books or book equivalents outside of regular class time. Such reading should represent a diverse collection of material from at least three different literary forms and from at least five different writers.
- 1.2. The student reads (and/or listens) and comprehends informational materials to develop understanding and produces written or oral work that:
 - 1, restates or summarizes information;
 - relates new information to prior knowledge and experience;
 - 3. extends ideas;
 - 4. makes connections to related topics or information.
- 1.3. By the end of the year, the student reads aloud, accurately (in the range of 60-80%), familiar material, and in a way that makes meaning clear to listeners by:
 - 1. self-correcting;
 - using a range of cueing systems, e.g., phonics and content clues, to determine pronunciation and meanings;

2. Writing (with alphabet or pictures)

Writing is a process through which a writer shapes language to communicate effectively.

- 2.1. The student produces a report
- 2.2. The student produces a response to literature.
- 2.3 The student produces a narrative account.

2.4. The student produces a narrative procedure that engages the reader.

3.0. Speaking, Listening, and Viewing

Speaking, listening, and viewing are fundamental processes which people use to express, explore, and learn about ideas. The functions of speaking, listening, and viewing include gathering and sharing information; persuading others; expressing and understanding ideas; coordinating activities with others; and selecting and critically analyzing messages. The contexts of these communication functions include one-to-one conferences, small group interactions, and large audiences and meetings.

- 3.1 The student participates in one-to-one conferences with a teacher, paraprofessional, or adult volunteer, in which the student:
 - 1. initiates new topics in addition to responding to adult-initiated topics;
 - 2. asks relevant questions;
 - 3, responds to questions with appropriate elaboration;
 - 4. uses language cues to indicate different levels of certainty or hypothesizing, e.g., "what if..." "very likely..." "I'm sure/unsure/whether...";
- 3.2 The student participates in group meetings, in which the student:
 - 1. displays appropriate turn-taking behaviors;
 - 2. actively solicits another person's comment or opinion;
 - 3. offers own opinion forcefully without dominating;
 - 4. responds appropriately to comments and questions;
 - 5. volunteers contributions and responds when directly solicited by teacher or discussion leader.
 - 6. gives reasons in support of opinions expressed;
 - 7. clarifies, illustrates, or expands on a response when asked to do so; asks classmates for similar expansions.

4.0 Conventions, Grammar and Usage of the English Language

Having control of the conventions and grammar of the English language means having the ability to represent oneself appropriately with regard to current standards of correctness (e.g., spelling, capitalization, subject-verb agreement). Usage involves the appropriate application of conventions and grammar in both written and spoken formats.

- 4.1 The student demonstrates a basic understanding of the rules of the English language in oral work. The student demonstrates control of:
 - 1. grammar;
 - 2, sentence construction;
 - 3. usage.

5.0 Literature

- 5.1. The student responds to non-fiction, fiction, poetry, and drama using interpretive, critical, and evaluative processes; that is, the student:
 - 1. identifies recurring themes across works;
 - 2. examines the reasons for a character's actions;

6.0 English As a Second Language

- 6.1. Students demonstrate ability to communicate in their second language. Students will:
 - 1. Use their second language to engage in conversations, express feelings and emotions and exchange opinions and information
 - 2. comprehend and interpret spoken language on diverse topics.
- 6.2 Student will develop multicultural understandings. Students will:
 - 1, use important cultural traits of various cultures.
 - 2. demonstrate knowledge of various cultural traditions.

Mathematics Standards

1.0 Arithmetic and Number Concepts

The student demonstrates understanding of a mathematical concept by using it to solve problems. All three ways of demonstrating understanding—use, represent, and explain—are required to meet this standard.

The student produces evidence that demonstrates understanding of arithmetic and number concepts:

- 1.1 Adds and subtracts whole numbers, with and without calculators; that is:
 - 1. adds, i.e., joins things together, increases;
 - 2. subtracts, i.e., takes away, compares, finds the difference;
 - 3. computes answers mentally, e.g., 2+5, 4-3;
- 1.2 Estimates, approximates, or uses exact numbers.
- 1.3 Describes and compares quantities by using concrete and real world models of simple fractions:
 - 1. finds simple parts of wholes;
 - 2. recognizes simple fractions, e.g., 1/4 of something;

2.0 Geometry and Measurement Concepts

The student demonstrates understanding of a mathematical concept by using it to solve problems and explaining it to someone else.

The student produces evidence that demonstrates understanding of geometry and measurement concepts; that is, the student:

- 2.1 Gives and responds to directions about location, e.g., by using words such as "in front of," "right," and "above".
- 2.2 Visualizes and represents two-dimensional views of simple rectangular three-dimensional shapes, e.g., by showing the front view and side view of a building made of cubes.
- 2.3 Uses several types of figures (triangles, squares, rectangles, and circle).
- 2.4 Solves problems by showing relationships between and among figures.
- 2.5 Extends and creates geometric patterns using pictorial models.

3.0 Problem Solving and Reasoning

The student demonstrates logical reasoning throughout work in mathematics, i.e., concepts and skills, problem solving, and projects; demonstrates problem solving by using mathematical

concepts and skills to solve problems; and solves problems that make demands on all three aspects of the solution process: formulation, implementation, and conclusion.

4.1 Formulation:

- 1. Given the basic statement of a problem situation:
 - makes the important decisions about the approach, material, and strategies to use:
 - uses previously learned strategies, skills, knowledge, and concepts to make decisions;

4.2 Implementation

- 1. The student makes the basic choices involved in planning and carrying out a solution:
 - 1. invents and uses a variety of strategies and approaches to solving problems and uses or learns approaches that other people use, as appropriate:
 - 2. makes connections among concepts in order to solve problems;

5.0 Mathematical Skills and Tools

The student demonstrates fluency with basic and important skills by using these skills accurately and automatically, and demonstrates practical competence and persistence with other skills by using them effectively to accomplish a task:

- 5.1 Adds and subtracts whole numbers correctly:
 - 1. knows single digit addition and subtraction:
 - 2. adds and subtract numbers with two digits;
- 5.2 Estimates numerically.
- 5.3 Computes time (in hours and minutes) and money (in dollars and cents).
- 5.4 Uses +. -.

6.0 Mathematical Communication

The student uses the language of mathematics, its symbols, to communicate about mathematics by describing mathematical ideas and concepts and explaining reasoning and results:

- 6.1 Uses appropriate mathematical terms, vocabulary, and language, based on prior conceptual work.
- 6.2 Shows mathematical ideas in a variety of ways, including words, numbers, and models.

Science Standards

1.0 Physical Sciences Concepts

The student demonstrates conceptual understanding by using a concept accurately to explain observations and make predictions and by representing the concept in multiple ways (through words or pictures). Both aspects of understanding, explaining, and representing are required to meet this standard.

The student produces evidence that demonstrates understanding of:

1.1 Properties of objects and material, such as similarities and differences in the size, weight,

Eagle Academy Public Charter School 6/1/01

and color of objects and different states of materials.

1.2 Position and motion of objects and how sound is produced by vibrating objects.

2.0 Life Sciences Concepts

The student demonstrates conceptual understanding by using a concept accurately to explain observations and make predictions and by representing the concept in multiple ways (through words or pictures, as appropriate). Both aspects of understanding, explaining, and representing are required to meet this standard.

The student produces evidence that demonstrates understanding of:

2.1 Characteristics of organisms.

3.0 Earth and Space Science Concepts

The student demonstrates conceptual understanding by using a concept accurately to explain observations and make predictions and by representing the concept in multiple ways (through words, diagrams, graphs or charts). Aspects of understanding, explaining, and representing are required to meet this standard.

The student produces evidence that demonstrates understanding of:

- 3.1 Properties of earth materials, such as water and gases; and the properties of rocks and soils, such as texture, color, and ability to retain water.
- 3.2 Objects in the sky, such as sun, moon, planets, and other objects that can be observed and described; and the importance of the sun, moon, planets, and other objects that can be observed and described; and the importance of the Sun to provide the light and heat necessary for survival.

4.0 Scientific Thinking

The student demonstrates scientific inquiry and problem solving by using thoughtful questioning and reasoning strategies, common sense and conceptual understanding from Science Standards 1 to 3, and appropriate methods to investigate the natural world:

- 4.1 Asks questions about natural phenomena; objects and organisms; and events and discoveries.
- 4.2 Uses concepts from Science Standards 1 to 3 to explain a variety of observations and phenomena.
- 4.3 Uses evidence from reliable sources to construct explanations.
- 4.4 Works individually and in teams to collect and share information and ideas.

5.0 Scientific Communication

The student demonstrates effective scientific communication by clearly describing aspects of the natural world:

- 5.1 Uses facts to support conclusions.
- 5.2 Critiques written and oral explanations, and uses data to resolve disagreements.

6.0 Scientific Investigation

The student demonstrates scientific competence by completing observing and making inferences from observations:

- 6.1 An experiment, such as watching ice cubes change to water and then become ice cubes again in the freezer.
- 6.2 A systematic observation.

Social Studies Standards

Introduction to History and the Social Sciences

The standards for kindergarten students include an introduction to the lives of interesting people in history. During the course of their first year in school, students should learn basic concepts involving historical time sequence, geographic direction, and economic choices. They should use maps and globes to identify and locate some of the places and geographic features that are discussed in rich stories of history. Initial citizenship education should include the importance of following rules and respecting the rights of other people. Students should also have opportunities to learn about national symbols. They should learn how individuals acquire the economic goods and ser-vices they need and want. They should learn the concepts of self-control, justice, courage, heroism, and leadership.

1.0 History

1.1 The student will understand that history relates to events and people of other times and places by identifying examples of past events in legends and historical accounts, including Paul Revere's ride and the stories of Johany Appleseed, Booker T. Washington, and Betsy Ross; identifying examples of interesting Americans through exposure to biographies of important people of the past, including George Washington, Harriet Tubman, Abraham Lincoln, and Davy Crockett; and describing the people and events honored in commemorative holidays, including Columbus Day, Thanksgiving, Independence Day, President's Day, and Lee/Jackson/King Day.

2.0 Geography

- 2.1 The student will compare and contrast the relative location of people, places, and things by placing objects using near/far, up/down, left/right, behind/in front; and locating land and water on a map using north, east, south, and west.
- 2.2 The student will use simple maps, globes, and other three-dimensional models to become aware of the physical shape of our state and nation; and locate areas referenced in historically based legends and stories.
- 2.3 The student will identify symbols such as community symbols (traffic signs, traffic lights, street and highway markers, etc.); and map symbols (legend references to land, water, roads, and cities).

3.0 Economics

- 3.1 The student will match simple descriptions of work that people do and the names of those jobs with examples from the local community and historical accounts.
- 3.2 The student will identify basic economic concepts, including the difference between basic needs (food, clothing, and shelter) and wants (luxuries); the practice of exchanging money for goods; and examples of people saving for the future.

4.0 Civics

- 4.1 The student will demonstrate an understanding that being a good citizen involves important actions by taking turns, sharing, classroom chores, respecting what belongs to others, identifying examples of rules and the consequences of breaking them.
- 4.2 The student will identify traditionally patriotic symbols such as those associated with the District of Columbia.
- 4.3 The student will learn traditionally patriotic activities, including the Pledge of Allegiance and the Star-Spangled Banner.

Music Standards

1.0 Perform

- 1.1 The student will sing songs and play instruments.
- 1.2 The student will perform rhythm patterns that include sounds and silences.
- 1.3 The student will sing, play, or move at the appropriate time following a vocal/instrumental introduction.
- 1.4 The student will respond to music with appropriate movements.
- 1.5 The student will demonstrate the difference between a singing voice and a speaking voice.
- 1.6 The student will demonstrate steady beat.
- 1.7 Use body percussion, instruments, and movement.
- 1.8 Use children's literature, chant, and song.

2.0 Create

2.1 The student will employ creativity in a variety of music experiences.

3.0 Investigate

- 3.1 The student will recognize and demonstrate expressive qualities of music: fast/slow and loud/soft.
- 3.2 The student will identify classroom instruments by sight and sound.
- 3.3 The student will distinguish between tone colors.

4.0 Connect

- 4.1 The student will exhibit respect for the contributions of self and others in a music setting.
- 4.2 The student will demonstrate an understanding of the relationship between music and other disciplines.

Visual Arts Standards

The standards for kindergarten serve as building blocks for further visual arts instruction. The standards place emphasis on cognitive, affective, sensory, and motor development using a problem-solving approach. Students will learn that art is a personal expression, has value, teaches about other times and places, and connects in important ways to other areas of learning. Students will understand that their works of art are unique and valuable as self-expressions.

1.0 Visual Communication and Production

- 1.1 The student will create works of art that represent personal solutions to art problems.
- 1.2 The student will demonstrate self-expression through creation of works of art.
- 1.3 The student will identify and use colors, textures, line and line characteristics, shape, and patterns.
- 1.4 The student will create a work of art that commemorates a personal or historical event.
- 1.5 The student will make a work of art that depicts a specific animal or plant.
- 1.6 The student will create a self-portrait.
- 1.7 The student will identify objects within the environment that occupy space.
- 1.8 The student will identify spatial relationships—left, right, top, bottom, side, center, front, back, over, and under.
- 1.9 The student will describe the sequence of steps in the making of a work of art.
- 1.10 The student will manipulate three-dimensional art materials—pinch, pull, squeeze, twist, pound, and roll.
- 1.11 The student will demonstrate motor skills in painting, pasting, gluing, folding, cutting, modeling, printing, and stamping.

2.0 Cultural Context and Art History

- 2.1 The student will identify people who make art as artists (e.g., painters, sculptors, printmakers, architects, graphic designers).
- 2.2 The student will identify the purposes for creating works of art.
- 2.3 The student will discuss the concept that all cultures create works of art.

3.0 Aesthetics

- 3.1 The student will discuss and explain ideas and expressions in personal works of art.
- 3.2 The student will select a preferred work of art from among others and explain why it was chosen.
- 3.3 The student will discuss thoughts, experiences, and feelings expressed in works of art.

Physical Education Standards

Developing fundamental movement patterns is the primary focus of the kindergarten physical education curriculum. Children will be at various levels of maturity across all skills and should demonstrate continuous improvement in movement under very simple conditions. While developing fundamental skill patterns, the students will begin to learn key movement concepts

that help them perform in a variety of educational games, educational dances, and educational gymnastics. They will learn how their bodies react to vigorous physical activity. Students will learn to use safe practices, cooperate with and respect others, and follow classroom rules. Experiences in physical education will help them develop a positive attitude for leading a healthy, active lifestyle.

1.0 Skilled Movement

- 1.1 The student will demonstrate a minimum of two critical elements (isolated, small parts of the whole skill or movement) for locomotor, non-manipulative, and manipulative skills.
- 1.2 Demonstrate a minimum of two critical elements used in the locomotor skills of walking, running, hopping, jumping and landing, galloping, sliding, and skipping.
- 1.3 Demonstrate a minimum of two critical elements used in the non-manipulative movements of bending, pushing, pulling, stretching, turning, twisting, swinging, swaying, rocking, balancing, and rolling.
- 1.4 Demonstrate a minimum of two critical elements used in stationary manipulative skills (e.g., toss and throw to targets, bounce and catch, toss and catch, kick to target, strike with paddle, dribble, roll, trap, volley with hand).
- 1.5 Demonstrate a minimum of two critical elements used in manipulative skills while moving.
- 1.6 Demonstrate moving to a rhythm, using basic rhythmic patterns.

2.0 Movement Principles and Concepts

2.1 The student will demonstrate use of the movement concepts of directions, levels, pathways, and effort while performing locomotor skills.

3.0 Personal Fitness

3.1 The student will participate for short periods of time in moderate-to-vigorous physical activities that cause increased heart rate, breathing rate, and perspiration.

4.0 Responsible Behaviors

- 4.1 The student will use appropriate behaviors and safe practices in physical activity settings.
- 4.2 Demonstrate good listening skills when learning procedures and receiving instruction.
- 4.3 Demonstrate ability to share, and be cooperative and safe with others.

5.0 Physically Active Lifestyle

- 5.1 The student will participate in regular physical activity.
- 5.2 The student will explain why physical activity is good for health.

Health Standards

Kindergarten students recognize basic facts and concepts about their bodies and begin to acquire skills and practices that keep them safe and healthy. Students learn to seek help and advice from parents/guardians and other trusted adults and begin to learn how to seek reliable health information. They understand how to make good decisions about simple health issues, to respect others, follow school safety rules, and be responsible.

1.0 Knowledge and Skills

1.1 The student will explain that the body is a living and growing organism. Key concepts/skills include the importance of making healthy food choices; the effects of drugs and medicines; the five senses and major body parts (e.g., head, eyes, trunk, arms, legs); the need for physical activity.

1.2 The student will explain the concept of being healthy. Key concepts/skills include the impact of positive and negative emotions; personal hygiene practices; germs (e.g., bacteria, viruses) that

lead to common diseases (e.g., cold, flu).

1.3 The student will explain the concept of being safe. Key concepts/skills include the need for rules and practices; the differences between emergency and nonemergency situations; the choices that prevent injuries.

2.0 Information Access and Use

2.1 The student will identify sources of health and safety information. Key concepts/skills include a variety of information sources such as product-safety symbols, television, radio, print materials, and electronic media; individuals, including school nurses, family members, health care personnel, teachers, and public safety officials.

3.0 Community Health and Wellness

3.1 The student will explain the importance of seeking guidance from parents/guardians and other trusted adults. Key concepts/skills include the peaceful resolution of conflicts; the importance of sharing information; the student will identify expectations for personal behavior in school and social settings.

Grade 1

The Eagle Academy Public Charter School will use the Academic Play curriculum for its core subjects.

Language Arts Standard

1. Reading

Reading is a process, which includes demonstrating comprehension and showing evidence of a warranted and responsible interpretation of the text. Comprehension is usually portrayed by demonstrating an understanding of the text as a whole, identifying complexities presented in the structure of the text; and extracting salient information from the text. In providing evidence of a responsible interpretation, students may make connection between parts of a text, other experiences and make extensions.

- 1.1. The students read at least twenty-five, age-appropriate books or book equivalents each year. The materials should include traditional and contemporary literature (both fiction and non-fiction) as well as magazines, and textbooks. Such reading should represent a diverse collection of material from at least three different literary forms and from at least five different writers.
- 1.2. The student reads and comprehends at least three books (or book equivalents) about one issue or subject, or three books by a single writer, or three books in one genre, and produces evidence of reading that:

- 1. makes and supports warranted and responsible assertions about the texts;
- 2. supports assertions with evidence;
- 3. compares themes, characters, and ideas;
- 4. makes perceptive and well developed connections;
- 1.3. The student reads and comprehends informational materials to develop understanding and produces written (pictorial allowed) or oral work that:
 - 1. restates or summarizes information;
 - 2. relates new information to prior knowledge and experience;
 - extends ideas;
 - 4. makes connections to related topics or information.
- 1.4. The student reads aloud, accurately (in the range of 85-90%), familiar material, and in a way that makes meaning clear to listeners by:
 - 1. self-correcting when subsequent reading indicates and earlier miscue;
 - 2. using a range of cueing systems, e.g., phonics and content clues, to determine pronunciation and meanings;
 - 3. reading with a rhythm, flow, and meter that sounds age-appropriate.

2. Writing (with alphabet or pictures)

Writing is a process through which a writer shapes language to communicate effectively.

- 2.1. The student produces a report
- 2.2. The student produces a response to literature.
- 2.3 The student produces a narrative account.

3.0. Speaking, Listening, and Viewing

Speaking, listening, and viewing are fundamental processes which people use to express, explore, and learn about ideas. The functions of speaking, listening, and viewing include gathering and sharing information; persuading others; expressing and understanding ideas; coordinating activities with others; and selecting and critically analyzing messages. The contexts of these communication functions include one-to-one conferences, small group interactions, and large audiences and meetings.

- 3.1 The student participates in one-to-one conferences with a teacher, paraprofessional, or adult volunteer, in which the student:
 - 1. initiates new topics in addition to responding to adult-initiated topics;
 - 2. asks relevant questions;
 - 3, responds to questions with appropriate elaboration;
 - uses language cues to indicate different levels of certainty or hypothesizing, e.g., "what
 if..." "very likely..," " I'm sure/unsure/whether...";
 - 5, confirms understanding by paraphrasing the adult's directions or suggestions.
- 3.2 The student participates in group meetings, in which the student:
 - 1. displays appropriate turn-taking behaviors:
 - actively solicits another person's comment or opinion;
 - 3. offers own opinion forcefully without dominating;
 - responds appropriately to comments and questions;
 - volunteers contributions and responds when directly solicited by teacher or discussion leader;

- 6. gives reasons in support of opinions expressed;
- 7. clarifies, illustrates, or expands on a response when asked to do so; asks classmates for similar expansions.
- 3.3 The student prepares and delivers an individual presentation, in which the student:
 - 1. shapes information to achieve a particular purpose;
 - 2. shapes content and organization;
 - 3. uses notes or other memory aids to structure the presentation;
 - 4. engages the audience with appropriate verbal cues and eye contact;

4.0 Conventions, Grammar and Usage of the English Language

Having control of the conventions and grammar of the English language means having the ability to represent oneself appropriately with regard to current standards of correctness (e.g., spelling, capitalization, subject-verb agreement). Usage involves the appropriate application of conventions and grammar in both written and spoken formats.

- 4.1 The student demonstrates a basic understanding of the rules of the English language in written and oral work. The student demonstrates control of:
 - 1. grammar;
 - 2. sentence construction;
 - 3. spelling;
 - 4. usage.
- 4.2 The student analyzes and subsequently revises work. Strategies for revising include:
 - 1. adding or deleting details;
 - 2. adding or deleting explanations;
 - 3. clarifying difficult passages;
 - 4. sharpening the focus;

5.0 Literature

- 5.1. The student responds to non-fiction, fiction, poetry, and drama using interpretive, critical, and evaluative processes; that is, the student:
 - 1. identifies recurring themes across works;
 - 2. examines the reasons for a character's actions;
 - 3. critiques the degree to which a plot is contrived or realistic;
 - 4. makes inferences and draws conclusions about contexts, events, characters, and settings.

6.0 English As a Second Language

- 6.1. Students demonstrate ability to communicate in their second language. Students will:
 - 1. Use their second language to engage in conversations, express feelings and emotions and exchange opinions and information
 - 2. comprehend and interpret written and spoken language on diverse topics.
 - present information, concepts and ideas to an audience of listeners or readers on a variety of topics.
- 6.2 Student will develop multicultural understandings. Students will:
 - Luse important cultural traits of various cultures.

- 2. demonstrate knowledge of various cultural traditions.
- 6.3 Student will develop mastery of English in every category described above.

Mathematics Standards

1.0 Arithmetic and Number Concepts

The student demonstrates understanding of a mathematical concept by using it to solve problems, representing it in multiple ways (through numbers, symbols, or words, as appropriate), and explaining it to someone else. All three ways of demonstrating understanding--use, represent, and explain--are required to meet this standard.

The student produces evidence that demonstrates understanding of arithmetic and number concepts:

- 1.1 Adds and subtracts whole numbers, with and without calculators; that is;
 - 1. adds, i.e., joins things together, increases;
 - 2. subtracts, i.e., takes away, compares, finds the difference;
 - analyzes problem situations and contexts in order to figure out when to add or subtract.;
 - 4, solves arithmetic problems by relating addition and subtraction;
 - 5. computes answers mentally, e.g., 2+5, 4-3;
 - 6. uses simple concepts of negative numbers, e.g., on a number line, in counting, in temperature.
- 1.2 Demonstrates understanding of the base ten place value systems and uses this knowledge to solve arithmetic tasks:
 - 1. counts 1,10, or 100 more than or less than, e.g., 1 less than 80, 10 more than 130, 100 more than 200, 100 less than 400;
- 1.3 Estimates, approximates, or uses exact numbers, as appropriate, in calculations.
- 1.4 Describes and compares quantities by using concrete and real world models of simple fractions:
 - 1. finds simple parts of wholes;
 - 2. recognizes simple fractions, e.g., 1/4 of something;
 - uses beginning proportional reasoning and simple ratios, e.g., " about half of the people."
- 1.5 Describes and compares quantities by using whole number up to 50, that is:
 - connects ideas of quantities to the real world, e.g., how many people fit in the school's cafeteria;
 - 2. finds, identifies, and sorts numbers by their properties, e.g., odd, even.

2.0 Geometry and Measurement Concepts

The student demonstrates understanding of a mathematical concept by using it to solve problems, representing it in multiple ways (through numbers, symbols, or words, as appropriate), and explaining it to someone else. All three ways of demonstrating understanding use, represent, and explain are required to meet this standard.

The student produces evidence that demonstrates understanding of geometry and measurement concepts; that is, the student:

- 2.1 Gives and responds to directions about location, e.g., by using words such as " in front of," "right," and "above".
- 2.2 Visualizes and represents two-dimensional views of simple rectangular three-dimensional shapes, e.g., by showing the front view and side view of a building made of cubes.
- 2.3 Uses several types of figures (triangles, squares, rectangles, circle, and spheres).
- 2.4 Solves problems by showing relationships between and among figures.
- 2.5 Extends and creates geometric patterns using concrete and pictorial models.
- 2.6 Selects and uses units, both formal and informal as appropriate, for estimating and measuring quantities such as weight, length, and time.

3.0 Problem Solving and Reasoning

The student demonstrates logical reasoning throughout work in mathematics, i.e., concepts and skills, problem solving, and projects; demonstrates problem solving by using mathematical concepts and skills to solve problems; and solves problems that make demands on all three aspects of the solution process: formulation, implementation, and conclusion.

3.1 Formulation:

- 1 Given the basic statement of a problem situation:
 - 1) makes the important decisions about the approach, material, and strategies to use;
 - uses previously learned strategies, skills, knowledge, and concepts to make decisions;
 - uses strategies, such as using manipulative or drawing sketches, to model problems.

3.2 Implementation

- 1. The student makes the basic choices involved in planning and carrying out a solution:
 - 1. invents and uses a variety of strategies and approaches to solving problems and uses or learns approaches that other people use, as appropriate:
 - 2, makes connections among concepts in order to solve problems;
 - 3. solves problems in ways that make sense and explains why these ways make sense, e.g., defends the reasoning, explains the solution.

4.0 Mathematical Skills and Tools

The student demonstrates fluency with basic and important skills by using these skills accurately and automatically, and demonstrates practical competence and persistence with other skills by using them effectively to accomplish a task:

- 4.1 Adds and subtracts whole numbers correctly:
 - 1. knows single digit addition and subtraction;
 - 2. adds and subtract numbers with two digits:
- 4.2 Estimates numerically.
- 4.3 Measures length, height and weight accurately.
- 4.4 Computes time (in hours and minutes) and money (in dollars and cents).

- 4.5 Refers to geometric shapes and terms correctly with concrete objects or drawings, including, triangle, square, rectangle, side, edge, face, cube, point, line, and circle.
- 4.6 Uses +, ~.

5.0 Mathematical Communication

The student uses the language of mathematics, its symbols, to communicate about mathematics by describing mathematical ideas and concepts and explaining reasoning and results:

- 5.1 Uses appropriate mathematical terms, vocabulary, and language, based on prior conceptual work.
- 5.2 Explains solutions to problems clearly and logically, and supports solutions with evidence, in both oral and written work.
- 5.3 Comprehends mathematics from reading assignments and from other sources.

Science Standards

1.0 Physical Sciences Concepts

The student demonstrates conceptual understanding by using a concept accurately to explain observations and make predictions and by representing the concept in multiple ways (through words or pictures). Both aspects of understanding explaining and representing are required to meet this standard.

The student produces evidence that demonstrates understanding of:

- 1.1 Properties of objects and material, such as similarities and differences in the size, weight, and color of objects and different states of materials.
- 1.2 Position and motion of objects and how sound is produced by vibrating objects.
- 1.3 Light, heat, electricity, and magnetism, such as the variation of heat and temperature.

2.0 Life Sciences Concepts

The student demonstrates conceptual understanding by using a concept accurately to explain observations and make predictions and by representing the concept in multiple ways (through words or pictures, as appropriate). Both aspects of understanding explaining and representing are required to meet this standard.

The student produces evidence that demonstrates understanding of:

- 2.1 Characteristics of organisms, such as survival and environmental support; the relationship between structure and function; and variations in behavior.
- 2.2 Life cycles of organisms and that all plants and animals have life cycles.

3.0 Earth and Space Science Concepts

The student demonstrates conceptual understanding by using a concept accurately to explain observations and make predictions. Aspects of understanding, explaining, and representing are required to meet this standard.

The student produces evidence that demonstrates understanding of:

3.1 Properties of earth materials, such as water and gases; and the properties of rocks and soils,

such as texture, color, and ability to retain water.

- 3.2 Objects in the sky, such as sun, moon, planets, and other objects that can be observed and described; and the importance of the sun, moon, planets, and other objects that can be observed and described; and the importance of the Sun to provide the light and heat necessary for survival.
- 3.3 Changes in earth and sky, such as changes caused by weathering; and the patterns of movement of objects in the sky (sun and moon).

4.0 Scientific Thinking

The student demonstrates scientific inquiry and problem solving by using thoughtful questioning and reasoning strategies, common sense and conceptual understanding from Science Standards 1 to 3, and appropriate methods to investigate the natural world:

- 4.1 Asks questions about natural phenomena; objects and organisms; and events and discoveries.
- 4.2 Uses concepts from Science Standards 1 to 3 to explain a variety of observations and phenomena.
- 4.3 Uses evidence from reliable sources to construct explanations.
- 4.4 Evaluates different points of view using relevant experiences, observations, and knowledge; and distinguishes between fact and opinion.
- 4.5 Identifies problems: proposes and implements solutions; and evaluates the accuracy, design, and outcomes of investigations.
- 4.6 Works individually and in teams to collect and share information and ideas.

5.0 Scientific Tools and Technologies

The student demonstrates competence with the tools and technologies of science by using them to collect data, make observations; analyze results, and accomplish tasks effectively:

- 5.1 Uses technology and tools (such as rulers, computers, balances, thermometers, watches, and magnifiers) to gather data and extend the sense.
- 5.2 Acquires information from multiple sources, such as experimentation and print and non-print sources.

6.0 Scientific Communication

The student demonstrates effective scientific communication by clearly describing aspects of the natural world:

- 6.1 Represents data and results in multiple ways, such as numbers, drawings, and artwork.
- 6.2 Uses facts to support conclusions.

7.0 Scientific Investigation

The student demonstrates scientific competence by completing projects drawn from the following kinds of investigations:

- 7.1 An experiment.
- 7.2 A systematic observation, such as a field study.
- 7.3 A design, such as building a model or scientific apparatus.
 Eagle Academy Public Charter School 6/1/01

Social Studies Standards

Introduction to History and the Social Sciences

The standards for first-grade students include comparisons of everyday life and traditions in different places and times. First-grade students should construct simple maps and globes to identify continents and locate places in the District and around the world related to their comparative studies of life and culture. First graders should also construct time lines; study economic concepts of scarcity, productive resources, and consumption; learn the value of rights and responsibilities; and help to make and enforce class rules. The student should be encouraged to develop good character through stories that teach such virtues as honesty, truthfulness, kindness, self-discipline, and responsibility.

1.0 History

- 1.1 The student will compare everyday life in different places and times and recognize that people, places, and things change over time through such comparisons as current school and community with past school and community; and contemporary American life with American life in previous time periods.
- 1.2 The student will understand through biographies and stories the deeds for which our nation honors leaders from the past, including a variety of political, scientific, social, and military leaders, including Benjamin Franklin, George Washington Carver, Jane Addams, and John Paul Jones
- 1.3 The student will study the life of people and events associated with major holidays such as Thanksgiving and the Pilgrims, Independence Day, Flag Day, Veterans' Day, Memorial Day, etc. 1.4 The student will construct time lines to show sequence and change and will identify

2.0 Geography

examples of possible cause and effect.

- 2.1 The student will locate the local community, the District of Columbia, the United States, the seven continents, and the four oceans on a map and a globe.
- 2.2 The student will construct a simple map of a familiar area incorporating cardinal direction, scale, and map symbols.
- 2.3 The student will describe how climate, location, and physical surroundings affect the way people live, including their food, clothing, shelter, transportation, and recreation.
- 2.4 The student will use maps, pictures, and stories to compare the geography of the local community with that of other communities in the District of Columbia, the United States, and the world.

3.0 Economics

- 3.1 The student will describe the differences between human resources (people at work), natural resources (water, soil, wood, coal, etc.), and capital resources (machines, tools, etc.) used to produce different goods or services.
- 3.2 The student will explain the difference between goods and services and will describe how people are both buyers (consumers) and sellers (producers) of goods and services.
- 3.3 The student will explain that limits on resources require people to make choices about

producing and consuming goods and services.

3.4 The student will simulate the exchange of money for goods and services and will identify ways to save money.

4.0 Civics

4.1 The student will describe and compare the making of some class rules by direct democracy (e.g., the entire class votes on the rules) and by representative democracy (e.g., the class elects a smaller group to make the rules).

4.2 The student will identify the bodies of elected representatives responsible for making local.

District, and United States laws.

4.3 The student will name the President of the United States and recognize national symbols and traditions of the District and the United States such as flags, holidays, and the Pledge of Allegiance.

Music Standards

1.0 Perform

- 1.1 The student will sing songs and play instruments.
- 1.2 The student will perform rhythm patterns.
- 1.3 The student will respond to music with movement.

2.0 Create

2.1 The student will employ creativity in a variety of music experiences.

3.0 Investigate

- 3.1 The student will distinguish between melodic rhythm and steady beat by sight and sound.
- 3.2 The student will recognize when music changes from one section to a contrasting section.
- 3.3 The student will recognize and describe sudden changes in expressive qualities of music.
- 3.4 The student will identify high pitches and low pitches.

4.0 Connect

- 4.1 The student will exhibit respect for the contributions of self and others in a music setting.
- 4.2 The student will demonstrate an understanding of the relationship between music and other disciplines.

Visual Arts Standards

The standards for grade one continue to emphasize that the visual arts are about ideas.

Eagle Academy Public Charter School 6/1/01

Development continues in cognitive, sensory, affective, and motor domains. Standards will continue to emphasize the language of art. Art production will focus on increased communication, self-expression, and the depiction of stories and events. Students will learn that people have different responses to the visual arts.

1.0 Visual Communication and Production

- 1.1 The student will recognize and discuss various solutions to a single art problem.
- 1.2 The student will use the senses of vision, touch, and hearing as inspirations for works of art.
- 1.3 The student will identify and use primary colors, line and line variations, texture, shape, patterns.
- 1.4 The student will create works of art inspired by spoken and written stories and poems.
- 1.5 The student will create art from real and imaginary sources of inspiration.
- 1.6 The student will use past experiences and simulated situations as subject matter in works of art.
- 1.7 The student will demonstrate the ability to recognize size relationships.
- 1.8 The student will develop eye/hand coordination by drawing and constructing.
- 1.9 The student will observe and depict plants, animals, and people in a landscape work of art.
- 1.10 The student will demonstrate motor skills by weaving, tearing, and folding.

2.0 Cultural Context and Art History

- 2.1 The student will recognize and describe how art is an integral part of one's own culture.
- 2.2 The student will identify and describe works of art that communicate feelings, ideas, and information.
- 2.3 The student will identify American cultural symbols and events depicted in art.

3.0 Aesthetics

- 3.1 The student will discuss the reasons why works of art have value.
- 3.2 The student will describe and discuss ideas and emotions communicated in works of art.

Health Standards

Students in grade one learn about their body's systems and various health topics. They begin to understand how their decisions can impact their health and well-being now and in the future. Students begin to relate choices with consequences. They begin to examine the influence of the media on health decisions and to identify ways to access reliable information. They exhibit respect for self, others, and the environment.

1.0 Knowledge and Skills

1.1 The student will identify the major body systems and explain their connection to personal Eagle Academy Public Charter School 6/1/01

51

health. Key concepts/skills include the cardiovascular system; the digestive system; the skeletal system; the muscular system; the nervous system.

- 1.2 The student will explain that good health is related to health-promoting decisions. Key concepts/skills include personal hygiene, including care of one's teeth; personal safety behaviors; the harmful effects of misusing medicines and drugs; sleep habits; physical activity and healthy entertainment; proper nutrition.
- 1.3 The student will explain the need for specific rules and practices to promote personal safety and injury-free situations. Key concepts/skills include bus and automobile safety; pedestrian safety; playground safety; fire safety; home safety; water safety; bicycle, in-line skating, skateboard, scooter, and other self-propelled vehicle safety; the need for protective gear.
- 1.4 The student will demonstrate healthy mental and emotional development. Key concepts/skills include cooperation with others; adaptation to change; expression of ideas and thoughts to create positive relationships; the differences between positive and negative emotions.

2.0 Information Access and Use

2.1 The student will identify the health care providers and agencies that influence personal health. Key concepts/skills include the role of community health care professionals; the purpose of community health care agencies.

3.0 Community Health and Wellness

- 3.1 The student will demonstrate responsible personal and social behaviors in the school community. Key concepts/skills include cooperative behavior; respect for others; adherence to school rules; acceptance of responsibility; respect for the property of others.
- 3.2 The student will explain that his/her personal decisions help contribute to a healthy environment. Key concepts/skills include the proper disposal of trash; the prevention of water pollution; the effects of pollution on drinking water and marine life; water conservation.

c. Methods of Instruction:

The methods of instruction used in Eagle Academy PCS are based on extensive research, which supports each pedagogical practice. There are unique strategies incorporated into the Academic Play program as well. Examples of teaching methods that will be used on a frequent basis in the Early Childhood program are as follows: cooperative learning, collaborative learning, peer tutoring and cross age tutoring, small group and large group instruction, project-based learning, simulations, play, manipulatives, games, and modeling.

The Eagle Academy PCS will use the following structural strategies:

- 1. Extended day The day will begin at 8:15 and end at 4:00 with opportunities for tutoring from 4:00-5:00.
- 2. Intervention Plan An individual plan will be developed for students experiencing academic needs as well as for those experiencing socio/emotional needs.
- Lower Student to Teacher Ratio There will be no more than 20 students to a teacher, class size equals 20:1 at the Kindergarten and Grade one; Pre-Kindergarten is 18:2; and Pre-School is 16:2.
- 4. Family Involvement Families will be expected to participate in their child's education

The pre-school program will use the following strategies to implement an activity based academic curriculum program: structured play, free play, drama, games, project-based learning, cooperative learning, puppets, field trips, personal experiences, choral response, songs, manipulatives, small group learning, story telling, language experience, and other strategies that fit within the constructivist model of learning. There is a strong emphasis on phonemic awareness and of phonemic skill development. This is part of the comprehensive reading readiness pedagogical strategies that prepare students for the Academic Play program in Kindergarten.

The LEP students will participate in an immersion program in which they are included in all morning classes with the regular students and then have an intense ESL program in the afternoon with ESL teachers. The Eagle Academy PCS will use a three prong ESL immersion program to enable students to achieve mastery of English quickly. All students will remain together for the morning program. In the afternoon, the Limited English Proficient students will engage in intensive ESL classes focused around the regular academic program. The last hour of the school day is set aside for special work. The multi-cultural component of the school's curriculum will help student's value and sustain their own culture while mastering spoken and written Standard English. The strategies used with LEP are proven, effective strategies that support student learning of English rapidly.

Gifted and talented students will be challenged to achieve their peak performance. The Academic Play system allows students to master performance standards. Students who demonstrate high performance are allows to move to new learning.

Classified students will be part of an inclusion program. Special education teachers will assist regular classroom teachers and support the classified student's learning.

The research on the above pedagogical practices strongly supports and associates them with high academic achievement among urban students. They are also associated with developing a supportive learning climate for all students. These strategies will support high student achievement and allow the charter to attain its goals.

The methods of instruction in the Early Childhood Program derives from the interests and needs of the child. Children love to play and it is from the children's play that the teachers will structure many lessons that look like play to the casual observer.

Children will pretend and act out a drama or role-play an incident. The teacher will read aloud to the children and the story will allow students to present their experiences to others and to structure them and analyze them so that they make a story others want to hear.

Children will sing. They will learn the alphabet while singing. They will learn to cooperate. They will learn to structure events while singing. They will learn to appreciate themselves and each other.

This type of pedagogical system is usually referred to as constructivist. The learning of the content is derived from the children's experiences. Children's experiences are broadened, allowing, a broader content to be taught.

Children will develop phonemic awareness through play, songs, silly poems, and Dr. Seuss Books. They will develop geometric concepts of set, length, and combination through play and games directed by the teacher. They will learn to take turns and to be patient. They will develop anticipatory sets through these experiences.

d. Students with Disabilities:

Eagle Academy PCS will enter a contract with Education Support Services (ESS), a private company that has been approved and recommended by the Charter School Special Education Consortium. ESS will begin working with Eagle Academy PCS prior to the recruitment of students and will recommend methods for identifying students with disabilities early in the process. Students with disabilities will be identified in five ways.

- Students who are enrolled from a referring agency such as Howard University Hospital
 program or health Services for children with Special Needs will already have an IEP from
 these programs. They will be reassessed for their new age level by ESS.
- When students register for Eagle Academy PCS, parents will complete a form and review it with a staff member that specifically addresses whether they have a child who is already identified as a special needs student. The existing IEP will be retrieved by ESS.
- 3. The above form will also identify students who may be in need of classification. These students will be informally evaluated by ESS staff to see if they should receive a complete evaluation. Evaluations will begin before school is open.
- 4. Students will also be identified by staff in interviews and by contacting their previous schools.
- After students enter school, teachers, administrators and ESS staff will identify students who appear to need a formal evaluation.

Every identified student will be evaluated by ESS and an IEP developed. The principal, classroom teacher, and the ESS child Study Team will work together to help the student achieve and the family to understand the IEP. Staff will be particularly conscious of involving the parents in each step of the process.

Eagle Academy PCS principal will ensure that the IEP developed by ESS is implemented in the classroom.

Regular special education services will be delivered by the classroom teacher in cooperation with a special education teacher and ESS staff. Special services such as speech therapy, occupational therapy, and others will be delivered by ESS.

Nancy Opalak, President of ESS, has agreed to service the school with her standard contract, which covers all the specialized services plus the evaluations.

e. Strategies for Providing Intensive Academic Support:

The Board expects that most of our children will be well below grade level standards, which is one of the reasons for selecting Academic Play. Academic Play is designed to engage students in constant developmental processes through play activities. Phonemic awareness, proper pronunciation and enunciation will be stressed with fun songs, rhymes, sayings, and practices.

There is time structured in the afternoon for intensive one-on-one tutoring by teachers and aids. There are two aids for the Kindergarten and Grade One instructional who will provide support so that students who need intensive one-on-one instructional programs can receive them. Each Eagle Academy center will have a full time special education teacher who will work with the instructional staff to ensure that all children who need individualized programs receive them

Modified from the New Jersey Goals and standards for English as a Second Language, 1999, NJSDE Eagle Academy Public Charter School 6/1/01

whether they are classified or not.

3. Student Performance

a. Student Assessment:

Academic Play schools use multiple types of assessments: portfolio, observations, and performance. Kindergarten and First Grade students will take the district-wide assessment along with the DCPS students. Academic Play assesses the non-academic goals through observation, performance, and the student portfolio.

Baseline assessment will begin in September. The school will participate in the DCPS fall testing program. Outcomes for the school will be reviewed by the school administrator. Each teacher will receive the scores of each of the teacher's students. Professional staff meetings will be held to help the teacher understand what the scores mean, how they relate to the weekly assessments and their assessments. Teachers will select appropriate strategies and content to improve student performance. The performance results will be tracked by each teacher with a monthly summary of each student given to the school administrator.

Baseline performance for Pre-School and Pre-Kindergarten will be determined by two devices: the tests cited in the Education Plan and the portfolios kept by the teacher, i.e., Child Observation Record and Peabody Picture Vocabulary.

Measurement of students will initially be with the Child Observation Record and Peabody Picture Vocabulary. Teachers will begin building individual student portfolios from the first class.

b. Basis for Promotion and Graduation:

Students must achieve grade level mastery before the student can move into the next grade's work. For the First Grade students the primary performance criteria are the scores in reading and mathematics. For Kindergarten students they must demonstrate mastery of the academic concepts of the curriculum for the grade level. Beginning reading skills are absolutely required before the student may begin first grade work.

Pre-Kindergartners must have phonemic awareness, that is, know the alphabet and the sounds associated with each letter and 12 of the letter blends before moving to Kindergarten. These students must also demonstrate appropriate maturity as judged by their teachers in consultation with the child's parents.

The basis for promotion and graduation in the pre-school program will be student mastery of the skills and competencies defined in the curriculum for each level. Students must be prepared academically, socially, and emotionally, to enter school. Students must demonstrate specific behaviors or sets of behaviors in each area to be promoted to kindergarten and from kindergarten to first grade.

c. Student Intervention:

Students who are not reaching grade level performance in mathematics and reading will be identified early through the baseline assessment and teacher observation of performance in the classroom.

Parents are also involved in the educational process of the their children. The school will contact the parent or guardian and identify strategies the parent can do at home with their student. For example, students are required to read with an adult at home for 20 minutes each

day. The parent can be taught how to work on specific problems the child might have.

There is no way to predict if a student will become dependent upon remediation. Research shows that students who receive special help frequently, prefer to be given the process for teaching and monitoring themselves. We will incorporate these strategies into each student's program as necessary. If this does happen, the classroom will assemble a team consisting of the parents, the school counselor, and an administrator to decide on a course of action.

Students will also have the summer school program to bring their academic performance up to grade level norms.

4. Support for Learning

a. Parent Involvement:

Parents will participate in the governance of the school and in their child(ren)'s education. The education of children at the Eagle Academy PCS is a family program and parents/guardians must be consistently involved in their child's learning. A parent and teacher organization will be formed that will be run by parents. The staff is expected to attend these meetings. The parent officers of this organization will meet monthly with the principal regarding school concerns. This group elects two parent members to the Board of Trustees to represent the parents.

When parents register their child for school, their role in the child's education will be discussed. Parents will be required to attend a meeting with their child's teacher before school begins and at least three more times during the year. During the first meeting, before school opens in the August, parents will be taught the types of things the school expects them to do with their child, e.g., allow the child to read aloud to the parent for 20 minutes each day.

The parent will receive written communication each day from the teacher that provides information on that day's activities. The parent will also receive a checklist of activities to do with the student at home. The parent will check the activities completed and send it to school with the child in the morning.

Parents of LEP students will be advised of the extra programming for their students. If the parents are Limited English Proficient, the school will provide an after school program to work with the parents of the children to improve their English. These will be standard ESL adult classes. There are other schools offering ESL programs, e.g., Carlos Rosario PCS, and parents will be advised of these opportunities as well. If Eagle Academy PCS offers its own adult ESL program, the curriculum and materials will be submitted to the DCPCSB for approval before classes begin.

b. Community Participation:

Eagle Academy PCS has a high level of community participation. The Board of Trustees already has one parent as a founding member, Shonn Gilkes. Ms. Gilkes has a three year old son who requires medical attention several times each day. He can function well in an inclusive setting with appropriate medical support which does not have to administered by a medical professional. She has not been able to find an appropriate inclusive classroom placement for her child and the DCPS does not offer any.

Dr. Margaret Mastal is Director of Research and Evaluation and the former Chief Operating Officer of Health Services for Children with Special Needs (HSCSN). This group works with a large number of children ages 0 through two who have special medical needs. They focus on providing assistance to the family as well as the child so that the family can function effectively

and inclusively as a unit. Dr. Mastal will help the Eagle Academy PCS extend the same type of family support to the children ages three through six who enter an Eagle Center from HSCSN.

Davene White, Coordinator of Neonatal/Pediatric Care represents a key link with the broader, low-income community who have children ages 0 through three. Ms. White's program works with many organizations and has several centers throughout the District. Ms. White will help the Eagle Academy PCS to link with many of the families who need a strong educational program for their children.

Cassandra Williams-Pinkney is Chairperson of the Eagle Academy PCS and also Director of Early Childhood Special Education Services for District of Columbia Public Schools. Ms. Williams-Pinkney is also a direct link to the community the Eagle Academy PCS desires to serve. She works with parents on a daily basis and also with the professionals within the traditional school system. She knows that there are literally hundreds of special needs children ages three through six in inappropriate educational placements. She also believes there are several thousand children who are not participating in the traditional education system because there is no before or after school care for their children. Several studies have pointed to a drop in enrollment in Head Start because Head Start does not provide before and after school care for children. Many children are being cared for in inappropriate settings or make-do settings. She is founding Eagle Academy PCS to provide public school placements that are appropriate for regular education and special education children.

Eular Robinson is the Clinical Administrator for the Department of Mental Health—Public Care Service Agency. They work with families throughout the District that have mental health problems. The Public Care Service Agency's representation on the Board is because they need appropriate placements for children from these families. The most critical need is for children ages three through six. They need a school that will take an interest in the child's situation and the needs of the family unit. The Eagle Academy PCS is designed to be cooperative in these efforts.

Paul Baldassari at Sun Trust Bank provides a link to the District's financial community. The Board of Trustees will need financial advice and direction particularly in starting the school. Mr. Baldassari has excellent connections within the financial community to seek advice and support for the charter.

As the Board seeks advice to select sites for the growth of the Eagle Academy PCS centers, Board members and/or staff will contact appropriate members Council Representatives, ANC chairpersons, religious leaders, local business leaders, additional social service agencies, and DCPS school officials and local principals. We will be especially vigorous in seeking the involvement of senior citizens in the support of the school, especially before and after school programs.

From these groups, the Board will develop a Community School Advisory group that will meet monthly with the principal. This group's role will be to advise on educational issues, community concerns, and the growth of the school. By developing good lines of communication with the organizations in the community, the School hopes to develop constructive support for the education of our students.

The school will also work with the Children's museum to plan visits and other educational activities. The school administrator and teachers will seek out individuals who will visit classrooms to discuss their job, a show and tell for adults so that children have some sense of career.

c. School Organization and Culture:

The Eagle Academy PCS will be organized to support student participation in the school community and to allow students to assume responsibility for their own behavior. Everyone wants to belong to a group. Our students will want to belong to the school community and learn to act in ways that support one another.

Each class is designed so that students will learn to share what they know and learn to learn from each other. The Academic Play program uses student participation as an important tool in the learning community. By learning together in a supportive, active classroom environment, students will learn to share with others until the whole school is linked with the sense of community. By using a common theme each week for the entire school around which students will learn, the teachers, the principal, the support staff, and the students are all bound in one community where they learn and support each other's learning.

The standard for all the school will be excellence. Teachers must learn to be excellent teachers and persons with their students. Students must strive for excellence in their scholarship and in their civic and ethical behavior. Every student will be challenged with age appropriate activities and also achieve age appropriate and readiness appropriate recognition.

The longer school day, the longer school year, the before school and after school support programs, the during school support programs, and summer school convey to each student that we believe they can achieve in every aspect of their life and we will do everything we can to help them. They will learn they are responsible for their own learning and they are responsible to help others learn. We are all part of one caring, sharing, and supporting learning community.

d. Extracurricular Activities:

Extra curricular activities for these students will be age appropriate. The Board will not make a decision on extra curricular activities until administrative staff is selected. The Board believes that programs that allow children to link with senior citizens would be very useful. Students could share artwork with seniors as well as performing simple children's songs. In the after school program, children will be offered a program of dance, gymnastics, art, and club activities. For children whose parents are available, there will a once per week after school program where the parents learn effective strategies for supporting their children's learning and developing a supportive home environment. This will be taught by a combination of school staff and cooperating agencies' staff.

Before school programs will focus upon academic readiness including singing and drawing activities that contain an academic theme.

e. Safety, Order, and Student Discipline:

Prior to the opening of Eagle Academy PCS, the Board of Trustees will approve a Code of Conduct for the School. The Code of Conduct will set forth the initial policies of the Board and be applicable to students, faculty, staff, and visitors to the school site. Parents and faculty will have input into the Code of Conduct. Parents and teachers will be responsible for the enforcement of the Code. Some policies contained in the Code of Conduct will stem from federal, state, or local laws and regulations and cannot be changed. The majority of policies contained in the Code will, however, reflect the founder's vision as to rules and policies necessary to establish an appropriate academic tone, focus, and environment.

The Code of Conduct will be key to creating an environment conducive to learning at the School. Eagle Academy PCS's Code will clearly define expectations and school discipline Eagle Academy Public Charter School 6/1/01

policies, focusing on character behaviors that are keys to success in school and life; e.g., responsibility, perseverance, respect, kindness, truth, citizenship, courage, self-discipline, and fairness. Expectations for appropriate conduct will be taught by relating student actions to character virtues as found in history, literature, and other disciplines. Students will be encouraged to model the character virtues in their every action and thereby to develop the habits that characterize a civil society.

The Code will explicitly describe various means by which the school will recognize appropriate conduct. The founders believe that daily interactions between staff and students provide the best opportunities for encouraging appropriate behavior and promoting the development of good habits. Staff will be expected to interact with students in a positive manner at all times, and to maintain a high ratio of acknowledging good conduct and performance as contrasted to correcting misbehavior or overly focusing on inadequate performance.

All students, regular education and classified, will have the opportunity to participate in school activities. No school activities are exclusive, they are all built around an inclusive model. The Board will be advised by ESS on problems and issues that may arise in this area. The advice will always be focused on how to make the school's activities fully inclusive.

f. Professional Development for Teachers, Administrators, and Other School Staff:

All staff will participate in a minimum of 20 training days per year. All staff will participate in an intensive two-week (10 day) training program prior to the opening of school. The training will focus upon developing a cohesive educational delivery system for the Academic Play program. It is important that teachers understand the Board's expectation of them and the Board's expectation of its students. The teachers will help to form the learning culture of the school community. The teachers must have the same high expectations, the same goals for the students, the same openness to involving parents in the learning process, and the same strong commitment to multiculturalism and diversity in the classroom lessons.

All staff will be trained in the operation and purpose of the academic Play program. Leslie Scafidi, the developer of Academic Play, will train the staff in implementing the program. She will work closely with the administrative team prior to the two seeks of training so that the training program is jointly implemented.

The Executive Director, Center Teacher Leaders, and Special Education Coordinator, will begin training in May and June with visitations to an Academic Play pre-school program that has inclusive classes operating. They will develop the staff training program in July and have it approved by the Board and reviewed by the Academic Play representative. Staff training and professional development will continue throughout the year.

Continual professional development is a prominent feature of Academic Play. Teachers will focus upon two areas: developing and implementing instructional strategies that involve children actively and support individual intellectual growth, and implementing IEPs. The Eagle Academy PCS has set aside funds to encourage teachers to continue their professional development at a college or university.

g. Structure of the School Day and Year:

The school calendar will be for 190 days and also a summer school program in July:

EAGLE ACADEMY PUBLIC CHARTER SCHOOL 2002-2003 SCHOOL CALENDAR

2002

August 12 - August 23 Teacher Orientation/Staff Development

August 26 First Day of School for Students

September 11 & 18 Staff Development (half days) Children present

September 25 Back to School Night

October 8 Columbus Day Holiday/School Closed

Staff Development (Day Care available)

October 16 & 23 Staff Development (half days) Children present

November 6 Summary of Student Progress for first 10 weeks

November 11 Veterans' Day Holiday/School Closed

November 6-14 Student Progress Report due to parents

at Parent Conference

November 13 & 20 Staff Development (half days) Children present

November 28/29 Thanksgiving Holiday/ School Closed

December 23 & 24 Staff Development (half days) Children present

December 24-31 Winter Break

2003

January 1 New Year's Day

January 2 Students return from Winter Break

January 14 M. L. King's Birthday/School Closed

(Day Care available)

January 8 & 22 Staff Development (half days) Children present

January 29 Summary of Student Progress for 2nd 10 weeks

February 3-14 Student Progress Report due to parents

at Parent Conference

February 19 Staff Development; Children present

February 21 Presidents' Day School Closed (Day Care available)

March 12 & 26 Staff Development (half days) Children present

April 11 Summary of Student Progress for 3rd 10 weeks

April 14-25 Student Progress Report due to parents

at Parent Conference

April 16 & 30 Staff Development (half days) Children present

May 7 & 21	Staff Development (half days) Children present
May 27	Memorial Day Holiday/School Closed
June 17, 18, & 19	Staff Development (partial days) Children present
June 17	Graduation Program for 3 and 4 year olds
June 18	Graduation Program for Kindergartners
June 19	Graduation Program for First Graders
June 20	Last day for Students
June 20	Summary of Student Progress for 3rd 10 weeks
June 23-27	Student Progress Report due to parents at Parent Conference (Day Care available)

Summer School - July 2003

June 30	Summer School Begins
July 4	Independence Day - School closed
August 1	Last Day for students
August 1	Last Day for Teachers
August 4-22	Day Care available 7:00 AM to 6:00 PM

The school will operate from 8:30 to 4:00 each day. The school will be open for a pre-school program at 7 a.m. and will also have an after school program until 6 p.m.

B. Business Plan

1. Planning and Establishment

a. Profile of Founding Group:

The Founding Board is composed of seven members representing diverse, important interests for the development of a charter school. The Board was developed to ensure experience and knowledge in education, budget, new school issues, governance, and finance.

Cassandra Williams-Pinkney represents the educational profession on the Board. Ms. Williams-Pinkney is the Early Childhood (ages 3-6) Director of Special Education for District of Columbia Public Schools. She has developed and directed early childhood programs and is an experienced administrator. She has helped to recruit instructional staff, developed and implemented budgets, and evaluated early childhood programs.

Paul Baldassari is an officer and financial Advisor at the Sun Trust Bank. He is experienced in working with businesses and has expertise in start-ups. He has served as an advisor to several non-profits and is active in community service.

Shonn Gilkes is a parent of a special needs three year old child who will be a student in the school.

Dr. Margaret Mastal is an experienced, very successful non-profit executive. She brings excellent skills and non-profit experience to the public charter school. Her organization will also serve as a vital recruitment link for children applying to the Eagle Academy PCS. Dr. Mastal has

written and received many grants.

Dr. Mary Tierney has served as a medical executive in hospitals and other non-profit organizations. She brings expert knowledge regarding the developmental needs of children this age as well as business expertise. She has extensive contacts within the medical community and the social service community who service this age group. She has written and received many grants.

Davene White is the Coordinator of Neonatal/Pediatric Care at Howard University Hospital. She is in charge of several clinics throughout the District that service children ages 0 through 3. Ms. White directed a telephone fund raising event for one of her programs that brought in \$75,000 in one day. She is an experienced and successful grant writer. She brings immense expertise regarding the needs of this age group and also extensive contacts in the political, finance, and health community.

Eular Robinson, LICSW, is the Clinical Administrator in the Department of Mental Health – Public Care Service Agency. She is an experienced non-profit administrator and has extensive contacts in the social service community and the political community. She has received many grants.

b. Planning Process:

The idea for this charter school began with a conversation among Dr. Margaret Mastal, Dr. Mary Tierney, and Nancy Opalack. They were trying to find a way to provide inclusive classroom placements for special needs children ages 3, 4, 5, and 6. They also were concerned about children in this age group who had medical needs, e.g., catheters, tracheotomies, phlegm expulsion. The public school district is reluctant to accommodate this type of child because they are worried about the medical issues.

The group then brought in Cassandra Williams-Pinkney, Director of Special Education Services for Early Childhood for DCPS. After much discussion, the group decided that a public charter school that could service the specific needs of unique neighborhoods would be the best way to meet these needs.

The group also believed that it was important that they know whether families without special needs children also needed a school for this age group. They read the statistics of how well prepared children are for school who enter kindergarten and discovered that these children were already behind in every category. They invited Davene White to join them because she works with families who have health needs but are not necessarily special needs. Ms. White supported the finding that low-income families need earlier intervention for their children to succeed in school.

One of the group attended the District of Columbia's Charter School Resource Center's Training Sessions and brought all of the information to the Board's regular meetings for discussion. Board members worked to complete the application.

Another Board member also began to attend the FOCUS Charter School consortium meetings.

Cassandra Williams-Pinkney brought on a parent of one of her students who could obtain an appropriate placement, Shonn Gilkes. Ms. Williams-Pinkney also invited a banker who was active in community service organization and very knowledgeable about properties and non-profits financials, Paul Baldassari.

The founding Board also invited Eular Robinson to the Board because of the extensive work

she does with families throughout the District.

The Board also initially met with executives from Child and Family Services who expressed support and requested to be notified of Board meetings. None have attended any meetings and are not considered founding Board members. The Board had an excellent lawyer who moved out of the Metropolitan area. The Board will continue to seek a member from the legal community.

c. Corporate Structure and Nonprofit Status of the School:

The Eagle Academy Board of Trustees is incorporated as a non-profit corporation in the District of Columbia. Articles of Incorporation and Bylaws are in Appendix C. The school has prepared a 501©3 application which it expects to submit to the Internal Revenue Service and to be approved.

2. Governance and Management

a. Board of Trustees:

The present members of the Board of Trustees were selected for their demonstrated interest in education, the professional skills and education they bring to the Board, their demonstrated commitment to the DC community, and their experience as Board members in other large organizations (\$2202(9), DC School Reform Act).

The Board of Trustees has elected the following officers: Chairperson; Vice-Chairperson; Treasurer; and Secretary.

This is the Founding Board and all members will serve until a permanent Board of Trustees is established within 60 days of the opening of the first year of school. It is expected that all Founding Board members will continue as members of the permanent Board. Members' terms are normally three years but will be staggered so that only three members of the Board terms are up at any one time. The additional parent member will be elected by the parent teacher organization of the school (\$2205, DC School Reform Act). (See Appendix C)

It is the responsibility of the Board of Trustees to:

- 1. Approve all policies and procedures of the school.
- 2. Exercise legal responsibility for all matters pertaining to the school:
- 3. Approve and supervise all contracts.
- 4. Ensure that operations of the school are in compliance with all laws and regulations.
- Encourage the involvement of teachers and parents in the governance, operations, and plans of the charter.
- Establish fiscal policies and procedures and provide oversight.
- 7. Develop appropriate communications avenues for administration, staff, parents, and students.
- Conduct public meetings.
- 9. Ensure that an accountability system is in place to track the progress of all students and publish a general report annually on the status of the school.

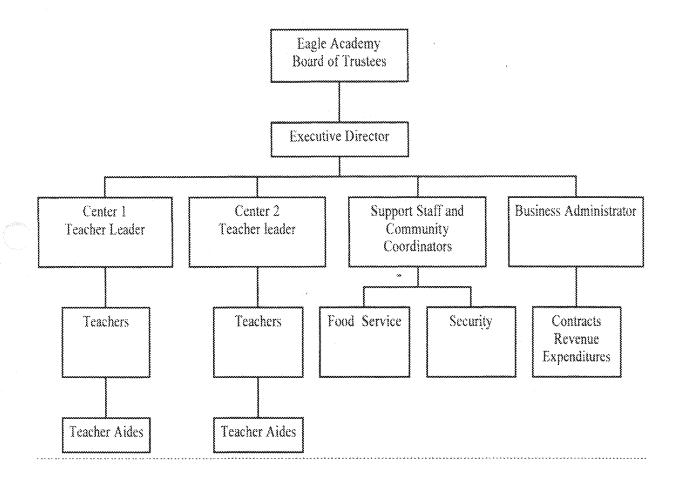
b. Rules and Policies:

The Eagle Academy Board of Trustees will set all rules and policies governing the operation of the charter. The Board itself is governed by its Bylaws, which are in Appendix C. In addition the Board will pass individual resolutions that will affect the operation of the charter. For example, the Board wants the community to have access to the facility but the rules are not in place yet. Individual resolutions will cover issues such as emergency procedures, committee

structure, hiring practices, and many other issues.

The process for establishing rules and policies is clearly delineated in the Bylaws. Many examples of rules and policies are in this application. We will use our own experience to devise these policies as well as the experience of other charters.

Eagle Academy Public Charter School Organization Chart



c. Administrative Structure:

The administrative structure of the school shows a clear delineation of roles and responsibilities.

The Board is responsible for the school and for establishing policies, procedures, and structures that will facilitate the ends of the school. The Board directly evaluates the Executive Director of the school and the Business Administrator.

The Executive Director reports directly to the Board and is responsible for implementing the Eagle Academy Public Charter School 6/1/01 policies, procedures, and structures that the Board has established and ensuring that the school operates to achieve the ends of the Board. The Executive Director shall have the power to sign contracts and to approve all orders at the direction of the Board.

The Business Administrator is responsible for the financial management of the school. This position reports directly to the Executive Director for day-to-day operations and reports directly to the Board of Trustees through monthly or semi-monthly reports or otherwise directed by the Board. The Business Administrator is responsible for the monitoring of and review of all contracts for the Board of Trustees. The Business Administrator shall have the authority to place all orders and to issue checks at the direction of the Board either directly or through the authority of the Executive Director. This position is responsible for establishing the financial systems for the school, conducting internal audits quarterly, and arranging for the annual audit to be conducted by an independent, District based, CPA firm.

The Center Teacher Leader is responsible for the implementation of the Academic Play and the day-to-day operations of the school. The Center Teacher Leader reports directly to the Executive Director. Each Teacher Leader is responsible for the evaluation of all staff that work in that Teacher Leader's school.

All Center staff report to the Teacher Leader and are responsible for implementing the philosophy and programs of the school.

Parents will form an organization with teachers that will have one of the two parents representing the school on the Board.

A Community Advisory Board will also be formed composed of parents, representatives from the District's business community, and community leaders. They will meet with the Executive Director once per month and have direct access to the Board in one of the monthly meetings. The role of this CAB is twofold: 1) to report to the Board and Executive Director concerns and interests of the community that the school may not be addressing; and 2) to represent and support the school in its relationships with the community. CAB may present opportunities in the community for service by the students that would be beneficial to their educational development. The CAB will facilitate the flow information to the school that allows that administration and Board to plan appropriately. CAB may also present community perceptions that need to be addressed.

d. School Management Contracts:

The Eagle Academy PCS Board of Trustees has decided not to become involved with education management companies.

3. Finance

a. Anticipated Sources of Funds:

The Board expects to receive additional funds from the Title X Planning Grant this year at \$110,000 and an additional Title X at \$70,000 by October of next year. These two grant totals are based on previous charter schools planning grants and planned federal and local budgets.

The Board will also apply for \$10,000 planning grant from the Walton Foundation.

The Board will operate a before and after school program. The Department of Child and Family Services has documented the need for before and after school programs in the District as a whole. One of the problems the regular public schools are encountering as well as the Head Start programs is a demand by parents for before and after school care that has not been provided

to this point. Head Start is losing clientele to private programs that provide before and after school care. An estimated 7,000 more slots are needed. A discussion with Barry Moore, Intake Administrator and with Beverly Williams, Placement Administrator, for Child and Family Services (Receivership) pointed to the need for quality before and after school care particularly for special needs children with inclusive settings. Parents may pay individually or in many cases, the Department of Human Services will pay. This will generate \$539,000 in the first year. The Department believes that the program will be oversubscribed because there is already an unmet need in the District.

The before school and after school programs will be used to provide quality educational experiences for children beyond the school program or in support of the school program.

The Board has built a budget that can operate effectively without external sources. The Board will seek additional funds through the grants process.

b. Planned Fundraising Efforts:

The Board expects to receive a Title X Planning Grant for \$110,000 and an additional \$10,000 grant from the Walton Foundation.

The composition of the Board gives hope to receiving some grants from foundations. The Board has identified 16 sources of potential funds to whom the Board intends to apply during the next three months. The Board will continue to identify foundations and other private resources that might help this charter school. Because the charter school has strength on its Board for special needs health issues and also family health issues, the Board believes that health interest foundations may by interested in supporting this charter school, e.g., Robert Wood Johnson Foundation.

c. Financial Management and Accounting:

Five of the Board members are expert in the field of financial management of non-profit organizations. They will recommend a CPA firm to help select appropriate financial software package that will allow the Board and its Business Administrator to track expenditures and account balances.

Paul Baldassari who is an expert in finance with Sun Trust Bank will chair this sub-committee of the Board.

d. Civil Liability and Insurance:

The Board members will research the insurance issue and recommend appropriate coverage. The Board will have at least the minimum recommended.

Insurance Coverage

General Liability	\$2,000,000
Directors and Officers Liability	\$3,000,000
Umbrella Coverage	\$5,000,000
Property/Lease Insurance	100 percent of replacement cost
Boiler and Machinery Insurance	\$1,000,000 (if appropriate)
Auto Liability Insurance	\$1,000,000
Workers Compensation	As required by law

e. Provision for Audit:

The Eagle Academy PCS Board of Trustees will conduct annual audits by a Certified Public Accountant of the financial operations of the school. The CPA will be licensed in the District of Columbia. The Board will conduct its business in compliance with Generally Accepted Accounting Practices (GAAP).

Mr. Baldassari's sub-committee will advise the Board on firms that would perform competent work at non-profit prices.

4. Facilities

a. Identification of Sites:

The Eagle Academy PCS Board of Trustees has identified Garden Memorial Presbyterian Church on Minnesota Avenue as a possible site for one of its Eagle Academy Centers. The Board is evaluating four other possible sites, two in Ward 5, for its second Center.

b. Site Renovation:

Garden Memorial Presbyterian church was used as a pre-school center by the United Way for many years. It has been renovated recently to house a charter school for one year. We anticipate that very few renovations will be necessary to house a Center.

c. Financing Plans for Facilities:

Because the Board intends to lease facilities, extraordinary financing will not be necessary.

d. Building Maintenance:

The Eagle Academy PCS will select a maintenance firm. The Board will contract with a qualified contractor to conduct inspections and ensure that all applicable codes are met.

5. Recruiting and Marketing

a. Outreach to the Community:

Eagle Academy Public Charter School has four members on the Board who represent organizations with extensive programs within the community who serve on the Board because the services of this school, Eagle Academy PCS, are important to their present and recently past clients. Families of children with special needs will have orientation programs established for them through Howard University Hospital, HSCSN, DMH, and DCPS Early Childhood Special Education. Howard University Hospital's Project ROSE is in every hospital in the District and will reach parents seeking the inclusive classrooms.

The Kinship Care Program has also offered to reach its members and clients with the options the Eagle Academy PCS presents. DC Healthy Families Agency has offered to organize its parents for an orientation program. These organizations are willing to work with Eagle Academy PCS to ensure a strong relationship between the families and the Eagle academy PCS staff.

Eagle Academy PCS Board also intends to recruit through faith-based organizations and other charters who do not operate pre-school programs. The Eagle Academy must form relationships with DCPS and other elementary charters to whom our students will go when they finish first grade.

The Eagle Academy PCS Board of Trustees will publicize the school in the local community by having a representative attend local meetings of various community groups, civic and neighborhood associations, CDC's, and other organizations; post notices of the approved charter school in common places and with community organizations, e.g. Boys and Girls clubs, religious buildings, other faith based organizations, senior citizens centers, and the above groups. Signs Eagle Academy Public Charter School 6/1/01

and notices that will be in English and Spanish.

The Board intends to invite the community to discuss the charter school. We will hold joint meetings through groups such as the Ward 7 City Council Representative, Advisory Neighborhood Commission, and Business Association in the Wards in which the Centers will be located. We intend to obtain the names of the officers of local PTO's and invite them and their members to meetings about the new charter.

The Board also intends to do a door-to-door campaign in the immediate neighborhood as well as leafleting shopping areas. All printed material will be in English and Spanish. The Board will solicit civic and social groups to help with the publicity. Seniors organizations often have members who enjoy helping reach young people.

The Board will also work with DC newspapers and other media and provide press releases regarding the approval of the charter and each major step of its development. We believe that new charters are newsworthy and there will be particular interest in this charter. The Board will work closely with the Spanish newspaper to ensure that Spanish-speaking people throughout the city know Eagle Academy PCS's programs.

b. Recruitment of Students:

The Board will establish registration dates during March, April, and May. Two thousand homes in the immediate neighborhood of the identified Eagle Academy Center (e.g., Minnesota Avenue Garden Memorial Presbyterian Church) will be leafleted with door hangers in which parents are told about the registration dates and provided information on what to do to register their students. The recruitment material and registration information will be in Spanish and English. The Board will solicit the involvement of youth and/or seniors groups to leaflet as a fund raising activity. It will be organized and conducted so that all participants are ensured of their safety.

The Board will hold recruitment sessions with organizations that serve the youth and/or young parents of the community. In addition the Board will announce registration dates and close of registration in broad media outlets so that the public knows. The Board will ensure that the announcements are in Spanish and English.

The official end to registration is April 20.

If the school is oversubscribed, a lottery will be held May 3 to determine who is admitted to the school. The only students eligible for the lottery are those who have completed the application process in full. If three students in one family apply, when one student is admitted, all siblings are also admitted. This policy will hold unless near the end of the lottery all spaces in a grade level are filled. The siblings not admitted will be given first preference should an opening occur.

If the school is not oversubscribed, students will be admitted on a first-completed application basis. When a grade level is filled, no more students will be admitted. The school will continue to accept applications for a waiting list. While urban charter schools experience less student migration than regular public schools, migration is still high enough in urban charter schools to justify a waiting list.

If significantly fewer students apply than anticipated, the effect on the viability of the charter school will be negligible. The school is already designed as a small school. The Academic Play curriculum was chosen because it works well with small class size and small school size. The educational effect may be enhanced and that will serve as a means to attract more students. The

Board will adjust its staffing and space requirements to match the enrollment. The Board will continue to recruit throughout the year. A surplus is built into the budget to account for such an occurrence. In addition, there is a shortage of space in the District of Columbia for parents to place their three and four year olds while they work. There is also a shortage of space for children in before-school and after-school care programs. That program could be expanded to generate funds to offset losses in enrollment. The school intends to operate 12 months per year and by offering day care services in the summer with its open spaces, the school would generate additional funds. In terms of educational programs and in terms of financial viability, the Board is prepared.

The Board does not believe that the school will be under-subscribed.

c. Future Expansion and Improvements:

Age/Grade	Year 1	Year 2	Year 3	Year 4	Year 5
Level					
Age 3	64	96	128	192	256
Age 4	72	94	144	216	288
Grade K	40	100	120	160	240
Grade 1	40	60	120	160	240
Level 3 SE	16	24	32	48	64
Total	232	374	544	766	1088

The Eagle Academy PCS plans to operate eight Eagle Academy Centers. The present facility plan is to lease space in existing facilities that conform to District requirements. Eagle Academy will continue to lease space for each of its new Eagle Academy Centers. We will also seek partnerships with an existing charter school or with erecting new facilities in which we might lease space. We also intend to discuss facility space with DCPS.

While charter schools are not required to have certified staff, the Board will seek certified teachers for its programs. The Board will continue to participate in the local recruitment programs in the City and at colleges and universities in the region. The Board will require all non-certified teachers to become certified as appropriate.

The Board will already have contracts established for food service, special services, field trips, and other school related operations, which will allow the school to grow with the least amount of disruption. The Board is experienced in the growth of organizations serving youth and will plan appropriate procurement practices for the expansion.

Curriculum consultants will be employed who are expert in early childhood education and Academic Play.

The Board intends to involve the community in the expansion plans and to work closely with the DCPCSB to ensure that the plans are adequate.

C. Plan of Operation

1. Student Policies and Procedures

a. Timetable for Registering and Admitting:

July 15-October 15: The Board will publicize the possibility of a charter school. Board representatives will continue to meet with community groups informing them that an Eagle Academy Public Charter School 6/1/01

application has been submitted and encouraging and structuring their involvement in the school.

October 15 - February 1: The Board will prepare the marketing material to recruit students. The Board will secure the help of local community groups for the door-to-door leafleting. All registration materials including those items to help identify special needs students and students who need to be evaluated for possible classification will be prepared. The selection of temporary help and the training of the help will be planned.

February 1 —March 1: The Board will complete final organization of materials and group support. The part-time and volunteer staff will be trained in registration procedures.

December 1-April 15: Disseminate information about the Eagle Academy PCS: 1) educational program, 2) the application procedure, 3) the admissions process, 4) location of applications, 5) where and when to register. At least the following resources will be used:

- 1. Home Leafleting
- 2. Local Newspapers,
- 3. Local Radio Stations,
- 4. Local Public Television.
- 5. Public School District Notices
- 6. Direct contact with local PTO officers
- 7. Posters at Community Centers
- Meetings held jointly with local civic groups, e.g., CDC, EDC, Neighborhood Association
- 9. Joint public meeting with City Council Representative
- 10. Distribution of material through local faith-based organizations
- 11. Distribution of material through local offices of the Department of Human Services
- 12. Leafleting at community events; e.g., festival, youth sporting events

March 1-April 1: Each application will be reviewed for completeness, eligibility of students, e.g., appropriate grade levels, district residency, documentation

March 15-April 15: Notify parents of status of their application: eligibility, date of lottery, date of final notification.

April 20: Lottery will be conducted by an independent Accounting firm.

A random lottery process will be activated when the number of eligible applicants exceeds the number of enrollment slots available for a grade level. The lottery will place all eligible applicants, per grade level, into one pool and then select applicants in a non-discriminatory manner. The lottery will be held on April 20, 2002.

April 25: Parents are notified of their child's admission or placement on a waiting list.

If the school is not oversubscribed, the recruitment and registration of students will continue until all positions are filled and there is a waiting list.

b. Policies and Procedures for Selection, Admission, Enrollment, Withdrawal, Suspension, and Expulsion of Students:

Selection: The policy of the Eagle Academy PCS Board of Trustees is that the School is open to all students who are residents of the District of Columbia. Students will be admitted on a first-come, first-admitted basis unless the school is oversubscribed in which case a lottery will be

held. There are no admission requirements except for residency in the District of Columbia. There will be no preferential treatment given any student based on intellectual ability or skills, athletic ability, or any factor prohibited by law or regulation.

Admission and Enrollment: Students will be admitted when they have furnished acceptable proofs of residency in the District of Columbia as prescribed by statute. Acceptable proofs of residency are specified by the District of Columbia and no other forms may be substituted. All documentation will be verified and photocopied and placed in the student's file. The District will conduct an audit of this file in September. The Board members are experienced in meeting this requirement and all student files will pass the audit. Students will be enrolled following the lottery. If a lottery is necessary, students will be notified as described in the previous section. If no lottery is necessary, students will be informed by mail of their enrollment in the school. They will be assigned a specific classroom.

Code Of Conduct

The Eagle Academy PCS has high expectations for student behavior that exemplifies good citizenship in the school community and the home community. The School community will participate in the refinement and implementation of the policies and procedures initially begun in this document.

The Eagle Academy PCS expects students to respect the rights of others, to participate actively in the process of learning, and to demonstrate care in the use of the school's educational materials and facilities.

Teachers and administrators will write classroom rules in cooperation with parents and students. Students who exemplify good citizenship will be recognized for their positive contribution to the school and community.

A student handbook will be published. The Student Handbook will be sent to every parent and discussed in the parent and teacher organization meeting so that all parents have access to and understand the information.

Dismissal Policies and Procedures: the dismissal policies and procedures have not been completed. The policies and procedures will conform to applicable laws and regulations and ensure the student right to due process is secured.

Suspension/Expulsion Policy

The Eagle Academy PCS recognizes that suspension or expulsion from the School is the most severe disciplinary procedure that can be imposed on a student. Students must be given due process in all disciplinary situations but in these instances, the due process procedures must be scrupulously adhered to.

"Suspension" is the temporary exclusion of a student from the Eagle Academy PCS programs. Students may receive in-school suspensions as well as suspensions that prevent the student from entering the school for a specified period of time. Students may be suspended for up to three days by the principal. Longer periods of suspension need to be reviewed with the Board subcommittee on Student Discipline. No special needs student will be suspended until the principal has consulted with the student's special education teacher or the staff of Educational Support Services.

"Expulsion" shall be the permanent exclusion of a student from The Eagle Academy PCS. No student shall be expelled from school without provision for an alternative educational program.

Causes for Suspension or Expulsion of Students

No Eagle Academy PCS student shall be suspended or expelled from school unless that student has materially and substantially interfered with the maintenance of good order in the Eagle Academy PCS or unless it is necessary to protect the students' physical or emotional safety and well-being. Causes for suspension or expulsion include, but are not limited to, any of the following:

Short Term Suspension

Conduct that constitutes a continuing danger to the physical well-being of other students; Physical assault on another person;

- 1. Possession or consumption of alcoholic beverages or drugs while on school premises;
- 2. Attempt to assault any student or staff member.
- 3. Willful causing or attempting to cause, substantial damage to the school property;
- 4. Endanger the physical safety of another by the use of force or threats of force that reasonably places the victim in fear of imminent bodily injury;
- 5. Engage in conduct which disrupts school or classroom activity or endanger or threaten to endanger the health, safety, welfare, or morals of others;
- 6. Commit extortion:
- Commit an act that school officials reasonably conclude warrants disciplinary response;
- 8. Use obscene or abusive language or gestures;
- Engage in acts of sexual harassment, including but not limited to sexually related physical contact or offensive sexual comments;
- 10. Make a false bomb threat or pull a false emergency alarm;
- 11. Possess tobacco or alcohol;
- 12. Repeatedly commit minor behavioral infractions that, in the aggregate, may be considered an infraction subject to formal disciplinary action.

Long Term Suspension or Expulsion

- Possess, use, attempt to use, or transfer any firearm, knife, razor blade, explosive, mace, tear gas, or dangerous object of no reasonable use to the student at school⁸;
- Commit or attempt to commit arson on school property;
- Possess, sell, distribute or use any alcoholic beverage, controlled substance, imitation controlled substance, or marijuana on school property or at school sponsored events;
- 4. Assault any other student or staff member;
- 5. Intentionally causes physical injury to another person, except when the student's actions are reasonably necessary to protect himself or herself from injury;
- 6. Vandalize school property causing major damage:
- Commit any act which school officials reasonably conclude warrants a long term suspension;

⁸ The Federal Gun-Free Schools Act of 1994, which applies to public schools, states that a student who is determined to have brought a weapon to school must be suspended for at least one calendar year. This suspension requirement may be modified by school administrators, however, on a case-by-case basis. Weapon as used in this law means a "firearm," as defined by 18 USC §892 I, and includes firearms and explosives.

8. A student who commits any of the acts listed in Short Term Suspension which would ordinarily result in a short-term suspension may, instead, or in addition, be subject to a long-term suspension at the principal's or Board of Trustees' discretion.

Suspension/Expulsion Procedures

No student shall be deprived of the right to an education at the Eagle Academy PCS without notice of the charges and an opportunity to be heard in his/her own behalf before the principal or Board of Trustees. Each student shall be afforded an informal hearing before the start of a short term suspension or if circumstances prohibit, as soon as possible after the suspension begins. If a suspension is to last ten (10) days or more, then a full due process hearing will be held. Such a full hearing shall take place not later than twenty-one (21) calendar days.

All parents/guardians of suspended students will be notified by telephone and certified mail at the time the suspension is instituted.

A student may be suspended by the Executive Director, who shall report such action to the Board at its next regular meeting. The suspended student may be reinstated by the principal prior to the next regular meeting of the Eagle Academy PCS Board after the start of the suspension or by the board at such meeting. No suspension of a student by the principal shall continue longer than the second regular meeting of the Eagle Academy PCS Board after the beginning of such a suspension is continued by the action of the Board. At its second regular meeting after the suspension and thereafter, the Board alone may reinstate, continue the suspension, or expel the student. The power to reinstate, continue any suspension reported to it or expel a student shall be vested in the Board.

The name of the student who has been disciplined shall not become apart of the agenda or minutes of a public meeting. A code will be used instead.

If a student is suspended or expelled, the District of Columbia Public Schools will be notified by the Executive Director of The Eagle Academy PCS.

Disciplinary Procedures for Students with Disabilities

Students with disabilities have the same rights and responsibilities as other students, and may be disciplined for the same offenses. Discipline of a Classified student will be in accordance with the following:

- 1.Students for whom the Individualized Educational Plan (IEP) includes specific disciplinary guidelines will be disciplined in accordance with those guidelines. If the disciplinary guidelines appear not to be effective, or if there is concern for the health and safety of the student or others if those guidelines are followed with respect to a specific infraction, the matter will be immediately referred to the Special Education Coordinator and the Child/Study Team(CST) for action;
- 2. Students for whom the IEP does not include specific disciplinary may be disciplined in accordance with standard school policy relating to each infraction. The Special Education Coordinator and the CST must be notified immediately of any suspension from classes, and will arrange appropriate alternate instruction:
 - .1 The CST will explore whether the infraction is a result of the disability. If a connection is found, no penalty may be imposed;
 - .2 If a student identified as having a disability is suspended during the course of the school year for a total of eight days, such student must be immediately referred to the CST for reconsideration of the student' educational placement.
 - .3 In considering the placement of the students referred because of disciplinary problems.

 Eagle Academy Public Charter School 6/1/01

the CST will follow its policies with respect to parental notification and involvement.

- 3. The CST shall meet within seven school days of notification of any of the following, for the purpose of considering a change in placement for the student involved:
 - .1 the commission of an infraction by a student with a disability who has previously been suspended for the maximum allowable number of days;
 - .2 The commission of any infraction which is a result of the student's disability;
 - .3 The commission of any infraction by a disabled student that would have involved the principal and resulted in a suspension in excess of five days for regular education student.

Policies for Enrollment of Non-District Students:

Eagle Academy PCS does not expect to enroll non-district residents. Eagle Academy PCS will follow District of Columbia guidelines for non-district enrollment and enforce all rules vigorously. If the PCS does not have sufficient enrollment, then it will consider enrolling non-District students at full tuition as set by the District of Columbia.

2. Human Resource Information

a. Key Leadership Roles:

The following are persons have been selected for the key roles in the development of the charter school:

- 1. Executive Director: Cassandra Williams-Pinkney will serve at 50% time until June and then begin 100% time. She is a highly experienced educator and has served as a consultant to schools through many organizations in the District including the DCPCSB.
- Curriculum Leader (2): Cassandra Williams-Pinkney will serve at 50% time until June and then begin 100% time. She is a highly experienced educator and has served as a consultant to schools through many organizations in the District including the DCPCSB.
- 3. Business Officer, Lynden De Joseph will serve at 25% time until May and then a permanent person will begin 100% time.
- Legal Counsel, Mose Lewis, Senior partner, will be employed on a contract basis.
- The staffing to accomplish the work is the staff identified above.

b. Qualifications of School Staff:

Executive Director: (1) The Executive Director will be the chief school administrator and shall possess a valid chief school administrator's (superintendent) certificate from any one of the 50 states or the District of Columbia or any United States territory or have equivalent experience as an executive in an educational or non-profit organization. In addition, the Executive Director shall possess:

- 1. Strong academic background
- 2. Experience in operating an early childhood school program
- 3. Unselfish with time and effort on the behalf of students
- Acceptance of accountability for student learning
- Bachelor's Degree minimum
- 6. Dedicated to focus on student learning
- Computer literate with emphasis on using technology to support student achievement
- 8. Evidence of pursuit of excellence in multiple areas
- 9. Ability to create a cooperative, collaborative school climate.
- 10. Experience with inclusion classrooms

Business Administrator: (1) The School Business Administrator will have experience as the business administrator of a school system and/or non-profit organization and in establishing financial systems and controls:

- 1. Minimum three years of experience with a non-profit Board
- 2. Experience with GAAP
- 3. Experience with operating procurement systems (school preferred)
- 4. Unselfish with time and effort on the behalf of the school
- 5. Acceptance of accountability for financial systems
- 6. Commitment to continuous professional development
- 7. Computer literate with emphasis on using technology to support financial systems
- 8. Evidence of pursuit of excellence in multiple areas

Center Teacher Leader: (2) The Center Teacher Leader will be the day-to-day school administrator and shall possess a valid early childhood certificate from any one of the 50 states or the District of Columbia or any United States territory. In addition, the Teacher Leader shall possess:

- 1. Strong academic background
- 2. Dedicated to focus on student learning
- 3. Unselfish with time and effort on the behalf of students
- 4. Acceptance of accountability for student learning
- 5. Bachelor's Degree minimum with Early childhood or elementary certification
- 6. Commitment to continuous professional development
- 7. Computer literate with emphasis on using technology to support student achievement
- 8. Evidence of pursuit of excellence in multiple areas
- 9. Ability to create a cooperative, collaborative school climate.
- 10.Experience with inclusion classrooms

Elementary Teachers: (4) will be employed who meet the following qualifications:

- 1. Strong academic background
- 2. Dedicated to focus on student learning
- 3. Unselfish with time and effort on the behalf of students
- 4. Acceptance of accountability for student learning
- 5. Bachelors Degree a minimum, certification preferred
- 6. Commitment to continuous professional development
- 7. Computer literate with emphasis on using technology to support student achievement
- Evidence of pursuit of excellence in multiple areas
- 9. Willingness to initiate and supervise student activities
- 10 Successful experience
- 11. Experience with inclusion classrooms

Pre-School and Pre-Kindergarten Teachers: (8) will be employed who meet the following qualifications:

- 1. Strong academic background, certified at least at the two year level, prefer four year
- 2. Dedicated to focus on student learning
- 3. Unselfish with time and effort on the behalf of students
- 4. Acceptance of accountability for student learning
- 5. Bachelors Degree or two year certification a minimum

- 6. Commitment to continuous professional development
- 7. Computer literate with emphasis on using technology to support student achievement
- 8. Evidence of pursuit of excellence in multiple areas
- 9. Willingness to initiate and supervise student activities
- 10 Successful experience
- 11. Experience with inclusion classrooms

Teacher Assistants: (10) Teacher Assistants will be employed who meet the following qualifications in the classes for three and four year olds:

- Basic certification as a pre-school aide.
- 2. Dedicated to focus on student learning
- Unselfish with time and effort on the behalf of students
- 4. Acceptance of accountability for student learning
- 5. Commitment to continuous professional development
- Willingness to initiate and supervise student activities
- Successful experience

Special Education Coordinator (1) Special Education Teachers (4):

- 1. Strong academic background, certified
- 2. Dedicated to focus on student learning
- 3 Unselfish with time and effort on the behalf of students
- 4. Acceptance of accountability for student learning
- Bachelors Degree minimum, Advanced Degrees preferred
- 6. Commitment to continuous professional development
- 7. Computer literate with emphasis on using technology to support student achievement
- 8. Evidence of pursuit of excellence in multiple areas
- 9. Willingness to initiate and supervise student activities
- 10. Coordinator will have successful supervisory experience
- 11. Experience with inclusion classrooms

ESL Teachers: (2) ESL teacher will be employed who meets the following qualifications:

- 1. Strong academic background, certified
- Dedicated to focus on student learning
- 3. Unselfish with time and effort on the behalf of students
- 4. Acceptance of accountability for student learning
- 5. Bachelors Degree minimum, Advanced Degrees preferred
- Commitment to continuous professional development
- Evidence of pursuit of excellence in multiple areas
- 8. Willingness to initiate and supervise student activities
- 9. Successful experience
- 10. Experience with inclusion classrooms
- 11. Prefer ESL teachers also have some bilingual Spanish
- 12. Computer literate with emphasis on using technology to support student achievement

Other Professional Staff: (2 f/t) Counselor/Social Worker, will be employed who meets these qualifications:

- Strong academic background, appropriate degree(s) and certification/licensure
- 2. Dedicated to focus on student development

- 3. Unselfish with time and effort on the behalf of students and school program
- 4. Commitment to continuous professional development
- 5. Evidence of pursuit of excellence in multiple areas
- 6. Willingness to initiate and supervise student activities
- 7. Successful experience

Other Professional Staff: (2) Nurses, will be employed who meet the following qualifications:

- 1. Appropriate degree(s) and certification/licensure
- 2. Dedicated to focus on student development
- 3. Unselfish with time and effort on the behalf of students and school program
- 4. Commitment to continuous professional development
- 5. Evidence of pursuit of excellence in multiple areas
- 6. Willingness to initiate and supervise student activities
- 7. Successful experience as a nurse
- 5. Supervisory experience preferred

Secretary/Receptionist (2) will be employed who meets the following qualifications:

- 1. Hard-working and willing to perform at high standards
- Dedicated to development and success of a school.
- 3. Team players
- 4. Experienced in Microsoft Office
- 5. At least two years of experience

A system will be established to conduct background checks on all people to be hired by the school. No contracts will be issued until the background check is complete. The background check will consist of the following:

- 1. Reference checks with a written report on the results with a signature from the person conducting the reference check.
- DataQuick Corporation will be used to conduct criminal background checks as well as a motor vehicle background check. They are computer searches and take less than 24 hours.

c. Staffing Plan:

Recruitment of staff will begin in February 2002. Advertisements will be designed and then placed with the Washington Post, Washington Times, NEA Today's Education, and a distribution to 26 colleges and universities with teacher education programs within a three hour driving radius of Washington, DC. The Executive Director will also arrange with the DC Charter School Resource Center to participate in their March teacher recruitment program for charter schools.

The Board of Trustees will review the applications for Teacher Leader. Joint interviews will be conducted with finalists. The Board will make the final selection in late March or early April. The Teacher Leader will be employed with a full time consulting contract until June. The Teacher Leader will assume responsibility for monitoring the recruitment process already established and for selecting the rest of the staff in consultation with the Executive Director. All selections must receive Board approval and all administrative positions must have an interview with the Board or the Board's Personnel committee.

The executive administrators will jointly design staff recruitment information and materials. The collateral will be approved by the Board of Trustees before printing and distribution. The Board will actively recruit experienced and beginning teachers.

A part-time secretary will be recruited by the Board Chairperson in January and employed as soon as possible for 20 hours per week.

The category of position and the number of staff in each category are listed below as well as their reporting responsibilities:

- Executive Director: (1) The Executive Director shall be responsible for the operation of the school system. This position is responsible for ensuring that all planning and operations are conducted appropriately and in a timely fashion. The Executive Director will ensure the smooth opening and full enrollment of the Eagle Academy Centers. The Executive Director serves as a voting member of the Board of Trustees.
- **Business Administrator:** (1) The Business Administrator shall establish financial systems for all aspects of school operations. This position is responsible for initiating orders for school operations in a timely schedule; monitoring all contracts and ensuring that goods and services are received prior to payment; advising the Board on all financial issues and reporting on the status of school funds at monthly board meetings.
- Center Teacher Leader (2) responsible for the day-to-day operation of school, supervision of school staff, planning and implementation of Academic Play in the school; development of a cooperative, collaborative school climate; reports to the Executive Director.
- **Secretary/Receptionist** (3) responsible for all clerical/secretarial duties; serves as secretarial support; reports to appropriate administrator
- Elementary Classroom Teachers: (4) responsible for the implementation of the Academic Play instructional program, coordination of activities with the Center Teacher Leader, instruction of a class size of no more than 20 students, and performance of other duties as assigned;
- Pre-School & Pre-K Classroom Teachers: (8) responsible for the implementation of the Academic Play literacy program, implementation of the activity based, academic instructional program, coordination of activities with the Center Teacher Leader, instruction of a class size of no more than 18 students (4 year olds) or 16 students (3 year olds) as appropriate, supervision of a Teacher's Aid, and performance of other duties as assigned;
- **Teacher Aides:** (10) eight (8) assist the Pre-School and Pre-Kindergarten teachers in the classroom, supervise students on the playground and at lunch, supervise in the before school and after school programs as assigned, perform duties as assigned by the designated teacher, report to their designated teacher; Two (2) will assist the K-1 teachers as directed by the Center Teacher Leader and Special Education Coordinator.
- Special Education Coordinator (1), Special Education Teachers (4): responsible for the implementation of the Academic Play instructional program within their Resource Room programs; team teaching with the Upper Elementary Director and the Primary School Director and the classroom teacher; coordination of Special Education Program with ESS; identification and assessment of students for classification; instruction of no more than 10 students at a time in the Resource Room; team planning for instruction with the classroom teacher and the ESS staff; and performance of other duties as assigned.
- ESL Teachers: (2) responsible for the implementation of the Academic Play instructional program in ESL classrooms; responsible for the creation of an half day ESL English

Immersion program for ESL students; responsible for identifying and testing potential ESL students;

Counselor/Social worker: (2) responsible for developing a counseling program for students and families; maintain case files on active students; assist in the identification and evaluation of students with possible disabilities; visit homes of students; observe in classrooms and provide intervention to support teachers; reports to the principal.

Nurse (2): the nurse is responsible for developing and maintaining an area appropriate for students with health problems in school; meets with parents to discuss health issues; develops health education program for use with families; works cooperatively with the counselor and social worker, makes home visits if necessary; supports the Academic Play program in family counseling; reports to the Teacher Leader;

There are a total of 40 full time staff for 232 students. There is a staff: student ratio of approximately 6:1.

d. Employment Policies: (See Appendix C)

The Board has not established formal policies regarding the above issues. Some policies will be developed because the law and regulations require it; others will be developed because they make good policy and good business sense. The following is the sense of the Board.

Salaries for all staff will be competitive with the immediate area. Certified teacher's salaries will average \$35,000, which means there will be a balance of experienced and first year and new teachers. Teachers will be hired for twelve months with designated vacation times. All staff are on salary.

All contracts at \$25,000 or more will be noticed in the DC Register for competitive bids. The results and selection are submitted to the DCPCSB for approval.

Newly employed staff and staff dismissals must be approved by the Board of Trustees except in cases of extreme emergency such as an employee threatening someone's life. Those must also eventually be approved by the Board of Trustees, but the Executive Director has the power to remove the employee immediately. Hiring should be done on the basis of the most qualified applicant. Dismissal should only take place when the employee's performance is substandard and the employee has not made significant progress after receiving additional support and training. An employee must be told his/her job is in jeopardy and performance must improve when the administrator has determined that is the case and reported the same to the Board. No employee will be dismissed without being given the opportunity to improve first. (See appendix C for Employment Policies.)

Staff will be evaluated by the school administration. Evaluation will be based upon expected performance especially in terms of student achievement and cooperating with and supporting other staff to perform at their best level.

The budget reflects 20% of total compensation that has been set aside for taxes and benefits. All of the following benefits will be administered through AdminiStaff or a similar human resource services company to be selected. Employees will have a health package partially paid by the Board. A full service of insurance benefits will be made available to the staff. All staff will have single coverage health benefits paid by Eagle Academy PCS. The health benefits will be HMO in type and require a minimal deductible of \$10. A prescription plan is also part of the health package. Again, a minimal amount of \$5 generic and \$10 name brand will be part of the program. It will include benefits for persons with continual health problems such as diabetes. The

Board will also pay for half of the family plan if funds within the 20% limit permit. The exact cost cannot be determined until contracts are issued to employees in June. Age and fluctuating health insurance costs will determine the amount of coverage the Board can afford beyond the single benefit coverage. The amount of Board contribution will increase the longer the employee stays.

Employees will have the opportunity for a 401k plan. The Board will not be able to contribute to the employee's plan until after the fifth year of operation due to financial constraints. The Board will also arrange for disability insurance and dental insurance that the employee may purchase inexpensively. The Board will pay for a life insurance policy for each employee.

Eagle Academy PCS is an equal opportunity employer and will extend its search and selection process to develop a multiethnic, multicultural staff. It is not enough to advertise in the general broad media. The Board must advertise in specialized media and recruit in non-traditional areas. The Board will never discriminate based on race, sex, ethnicity, nor other inappropriate discriminatory practices.

The background criminal checks will reveal if any potential employee has engaged in criminal activity that involves drugs. We will encourage and educate our staff on the dangers of drugs. If a staff member is behaving in a manner that suggests possible drug abuse, the staff member will be advised to find ways to improve and to seek appropriate external help. If that does not occur, the employee will be dismissed for poor performance.

The Board maintains the right to dismiss any employee without cause if it so chooses and will state that in the contract it signs with each employee.

If a job is offered to a current employee of the District of Columbia Public Schools, the Board will comply with all requirements which includes paying the current pension, salary, and health and welfare benefits.

The timetable for establishing these policies is as follows:

- 1. August approval of the charter application;
- August initiate the development of policies that effect human resources and the basic operation of the school;
- 3. December 4, 2002 first draft of policies presented to the Board;
- 4. January 5, 2002 modifications and improvements on existing policies;
- 5. During January, the Board will review policies with DCPCSB:
- 6. February 5, 2002 Board will approve key policies:
- 7. March 9, 2002 the Board will adopt the last of the policies.

e. Use of Volunteers:

The Board of Trustees and staff will encourage parents to volunteer as well as community members. Volunteers will be trained by the Executive Director and the Center Teacher Leaders on the goals of the school, strategies for achieving those goals, and the instruction of specific students and the standards they are trying to meet. Volunteers will be especially helpful in the tutoring program before school and after school. This should help achieve the literacy goal of reaching the performance standards.

3. Arrangements for Meeting District and Federal Requirements

a. Health and Safety See §2202(11) and §2204(c)(4), DC School Reform Act.

The Eagle Academy PCS will comply with all District of Columbia and federal codes.

regulations and laws governing the health and safety of buildings and its occupants including the Americans With Disabilities Act. If a parent, child, school staff member, or other member of the public charter school community has or is suspected of having a reportable communicable disease (as identified by the District of Columbia's Commission of Public Health), the school's Director will be responsible for ensuring that the District of Columbia's Preventive Health Services Administration is notified and that the school staff cooperates fully with said entity. Since over 70% of the Eagle Academy PCS's students will be eligible for a free or reduced price breakfast/lunch under the United States Department of Agriculture's Free Lunch Program (in compliance with the District of Columbia's Public Schools regulations), the charter school will comply with all local and federal regulations for preparing and serving meals.

b. Safety (e.g., Compliance of facilities with Americans With Disabilities Act) and Fire Codes for Buildings See DC Code sec. 5-501 et seq.

The Eagle Academy PCS will comply with all District of Columbia and federal codes, regulations and laws governing the health and safety of buildings and its occupants including the Americans With Disabilities Act. The Board will ensure that all facilities are inspected and given a Certificate of Occupancy before anyone enters the building. The Board will have the buildings inspected regularly by a certified contractor to ensure that the facilities remain in compliance.

c. Transportation See §2208, DC School Reform Act.

The Eagle Academy PCS will offer transportation services as required in the IEPs of classified students. The Board will not offer transportation services to other students. Students and their families will be notified of the students' eligibility for reduced fares on Metrosystems.

d. Enrollment Data See §2204(c)(12), DC School Reform Act.

In accordance with the District of Columbia School Reform Act §2204(c)(12) Eagle Academy PCS will provide enrollment data to the District of Columbia's Schools in compliance with Section 3, Article 2 of the 1925 Act.

e. Maintenance and Dissemination of Student Records:

In accordance with the District of Columbia School Reform Act Parts B and D, and other applicable Laws, including D.C. Code sec. 31401 et seq. (Compulsory School Attendance); D.C. Code sec. 31-501 et seq. (Immunization of School Students); D.C. Code sec. 31-601 et seq. (Tuition of Nonresidents); D.C. Code sec. 29-501 et seq. (Non-profit Corporations), Eagle Academy PCS will seek the transfer of all student records including IEP's, Title I, and other entitlement programs from each enrolled student's previous school. Eagle Academy PCS will establish and maintain a central database of all school student records and personnel records, ensure the confidentiality of those records, and make those records available to the District of Columbia Public School officials as required by local and federal laws and regulations cited above. The Principal's Office will collect, maintain, and monitor these records.

f. Compulsory Attendance Laws

Eagle Academy PCS will monitor the daily attendance rate of each student. Any student whose absence is extended will be contacted at home and the parent(s) invited to a meeting at the school. Any student whose absence is excessive and the parent(s) refuse to cooperate will be pursued as truant and reported to the appropriate agencies including DCPS. Eagle Academy PCS will comply with all local and federal compulsory attendance regulations.

g. Subchapter B of the Individuals with Disabilities Education Act (20 U.S.C. 1411 et

seq.) and Section 504 of the Rehabilitation Act of 1973 (29 U.S.C. 794).

Eagle Academy PCS will provide special education services as required under Subchapter B of the Individuals with Disabilities Education Act (20U.S.C.1411 et seq.) and Section 504 of the Rehabilitation Act of 1973 (29 U.S.C. 794). Eagle Academy PCS Board of Trustees believes that 20% of its students will be classified with learning disabilities. The school has provided for a thorough and efficient educational response to the special needs of these students. Every student has a Personal Education Plan and classified students will have a tailored IEP as well. Parents and teachers are required to meet four times per year to discuss the child's educational development and discuss home-support activities.

h. Title I of the Improving America's Schools Act

Eagle Academy PCS projects that at least 70% of its students will be Title 1. Eagle Academy PCS will be classified as a whole school program under Title I. Title I funds may be expended on whole school programs that will improve the performance of Title I students. The Board's business administrator will ensure that the Title I expenditures comply with all fiscal requirements.

i. Compliance with Civil Rights Statutes and Regulations of the Federal Government and the District of Columbia See §2202(11) and 2204(c)(5). DC School Reform Act.

Eagle Academy PCS will comply with the Civil Rights Statutes and Regulations of the Federal Government and the District of Columbia, section §202(11) and section §2204(c)(5), DC School Reform Act. Public notices will be prominently displayed.

j. Other: Describe how the public charter school will meet any other requirements that apply to your particular case but do not appear on this list.

There are none of which we know.

4. Implementation of the Charter

a. Timetable and Tasks for Implementation of Charter:

TASK	TIME	
Develop School Structure	completed	
Approval of Charter Application	August	
Publicizing and parent/community involvement August through Ja		
Policies and Procedures	August through April	
Marketing	January through July	
Student Recruitment	March through August	
Admission and Enrollment	March through August	
Site Evaluation	Complete November	
Site Selection	Finalize December	
Recruitment of administrative staff	January 2002 to March 2002	
Executive Director and Business Administrator hired	March	
Teacher Leaders hired	April	
Recruitment of Instructional staff	January through April	
Employment of instructional staff	March through July	
Evaluation of potential classified students	March through September	

Parent night	February, March, April.
	May, June, July, August
Close Applications	April 15
Student Lottery	April 20
Notify parents	April 25

b. Major Contracts Planned:

1. Academic Play

Curriculum, Instructional materials, and training support contract.

- 2. Consulting contract to develop charter
- 3. Lease for facility
- Special Education contract
 This contract with Education Support Systems and will be signed March 16, 2002.
- Food contract

Procurement of Services

Activity	March	April	May	June
Insurances	Explore	Select	Secure	
Bldg Lease	Secure			
Textbooks	Select	Price Review	Order	
Supplies	Select	Price Review	Order	
Special Ed.	Bid	Review	Secure	
Food Services	Bid	Review	Secure	
Maintenance	Bid	Review -	Review	Secure
Security	Bid	Review	Review	Secure
Library materials	Explore	Select	Bid	Order
Media Center	Explore	Select	Bid	Order
Art Materials	<u> </u>		Explore	Order
Music Materials			Explore	Order
Staff Develop- ment Consult's		Identify	Select	

c. Orientation of Parents, Teachers, and Other Community Members:

Orientation of parents will begin before student selection with descriptions of the school, its philosophy, its goals, and the special academic programs available. After student selection, parents will be invited to meetings with the school staff. They will be given material specific to the grade level and will also receive material on activities to be done at home, the tutoring hours of the school, and the recurring appointments, and the school policy toward openness of parent participation and observation of the classes.

Community Information and Orientation Schedule:

To be announced

Parent Information and Orientation Schedule:

To be announced

Parent Orientation Schedule for students already selected:

July 9/10: Eagle Academy PCS Facility July 24/25: Eagle Academy PCS Facility August 3/4: Eagle Academy PCS Facility August 13/14: Eagle Academy PCS Facility

Teacher and Other Staff Information and Orientation Schedule:

June 11: Eagle Academy PCS Facility July 9: Eagle Academy PCS Facility August 6: Eagle Academy PCS Facility

Teacher and Other Staff Training Schedule:

August 12 - 23 : Eagle Academy School Facility

August 26: School Begins

Staff training was described in detail in the earlier sections. The staff will report to the school two weeks prior to the opening of school. The staff will receive complete training in expectations, practices, and school policies. The staff will be ready to teach the curriculum and with the methodologies when school opens. This training will continue through out the school year.

d. Services Sought from the District of Columbia Public Schools: None at this time. We will talk with DCPS regarding leasing facilities in the future.

D. Public Charter School Accountability Plan

1. Goals Against Which the School's Success Will be Judged:

The Eagle Academy Board of Trustees believes that every school should be held accountable for the education of its students. The Eagle Academy Board commits itself and its resources to implementing an accountability plan that gives a fair and accurate representation of the effect of Eagle Academy's efforts on the students, families, and community we serve. The Board recognizes the District of Columbia Public Charter School Board is the responsible organization for holding the Eagle Academy PCS accountable for its goals as a public charter school and commits itself to cooperate fully with the District of Columbia Public Charter School Board in joint efforts to create a comprehensive accountability plan to assess the implementation and effects of Eagle Academy PCS.

Each school administrator will have a copy of the final, approved charter application along with each Board member. The Executive Director will be responsible for establishing a written system that monitors the implementation of the charter. The Board should know on a monthly basis the status of achieving the implementation of the school's goals and on a quarterly basis receive feedback on the quality of the results. This document and the reports will be made available to DCPCSB.

Academic Goals:

The academic goals are tied to the DCPS Standards and the Standards established by the Board of Trustees in this application. The Board reviewed other states' standards, especially New Jersey's standards, which has whole school reform tied to its standards. The standards provide a

basis for an accountability system to which the school must aspire and achieve. The Board reviewed national standards for art, music, and physical education. The Board adopted those national standards even though the standards are broader in scope than the Pre-School through Grade One program for Eagle Academy PCS.

Eagle Academy PCS has both formative and summative procedures with appropriate instrumentation to assess whether we have achieved our goals for the schools. The goals are clear and measurable.

The academic goals for special needs students are equally clear. We expect our LEP students to master English within two years and to become fluent within three years of entering the school. We expect our classified students to achieve grade level within three years of entering the school. Finally, we expect our gifted and talented students to excel and reach standards for advanced grade levels early.

Non-Academie Goals:

The accountability plan for the non-academic goals shall show the daily, weekly and monthly attendance rates. A monthly report shall be prepared for the Board of Trustees and DCPS. Aggregate reports will also be made quarterly, semi-annually, and annually. Records will be kept of the response of the school staff and Board of Trustees to excessive absence.

Files will be maintained on each student. Students who are referred for special needs evaluation, LEP or learning disabilities, will have a file started that records staff response. A tracking form shall be on the face of each file. The date that each step began and ended will be recorded. A cumulative report will be made to the Board of Trustees monthly, quarterly, semi-annually, and annually. This information will be sent to DCPS and made available to DCPCSB.

Each student will have a portfolio that records student progress in all areas. A key area that does not lend itself to testing is the development of a set of ethics. Student ethical progress will be recorded in anecdotes regarding personal and group behavior. The anecdotal records will be stored in a master file and compiled into an annual report that reviews student progress. A summary will be provided to the Board of Trustees by the Center Teacher Leader at each Center.

Student work habits will be recorded by the teacher and the administrators in their observation of students. This is part of the Academic Play program and will be tabulated in narrative and numeric forms. The school staff will also record student involvement with the broader school community (volunteers for tutoring), with the family, and the home community.

Self-expectation of students will be recorded in two ways: classroom performance and standard assessments where appropriate. Staff will keep records of students who complete homework or attempt homework and in-class assignments consistently and faithfully and students who are irregular. A summary report in this area will be made by each teacher to the principal. The principal will summarize the school information and report to the Board of Trustees in writing.

Organizational Goals:

The Eagle Academy PCS will employ a Center Teacher Leader at each center who is responsible for implementing the Academic Play program.

The Center Teacher Leader will maintain records of training, teacher observations, coaching sessions, instructional material implementation, pedagogical progress, and school climate. These records will be summarized into monthly reports to the Executive Director and to the Board of Trustees.

Every ten weeks the Board shall receive summarized data on each class's progress based on the formative assessment instruments.

Governance Goals:

The accountability system for the Board can be observed in the records of the Board meetings. The records will reflect when and where the meetings were held, whether the public was invited, the agenda, and the actions taken by the Board. The Board will create a Policy and Procedure manual to be distributed to Board members and School administrators. The Board will have 90% attendance records for each Board member and 100% of all the meetings will be appropriately announced.

The Business administrator is responsible for organizing and maintaining the financial policies and procedures portion of the P&P Manual and for recording implementation of those policies and procedures. The Business Administrator will provide the Board a monthly financial report.

The Business Administrator will report on noticing available contracts in the DC Register and on contracts submitted to the DC Control Board.

The efforts to establish a Community Advisory Board (CAB) and a CAB representative's attendance at the Board meeting will be noted in the minutes of the meetings.

2. Indicators of Performance:

The first year of education in the school will have a primary focus upon reading and mathematics. The performance of students in other subjects hinges upon their ability to succeed in reading and mathematics. The following benchmarks are established as performance indicators for our success in the first year:

Pre-School Benchmarks

Ninety percent (90%) of all students in Kindergarten will recognize their printed name, name the four basic shapes, recognize the numerals 1 through 10, and state relationships. Ninety percent (90%) of all Kindergarten students will speak in sentences, share freely, and follow three step directions accurately.

Pre-Kindergarten Benchmarks

Ninety percent (90%) of all students in Kindergarten will recognize and know all the names in their family, address and telephone number; dress self with buttons/zippers; hold a pencil correctly, cut with scissors; draw a person; name upper/lower case letters out of sequence; identify the eight basic colors; identify at random the numbers from 1 through 10; count from 1-100; know body parts; a series of opposites; weather concepts; and time concepts. Ninety-five per cent (95%) of the students will score 90 or better on the Pre-Kindergarten Development and Skills Instrument.

Kindergarten Benchmarks

Ninety percent (90%) of all English dominant students in Kindergarten will perform at or near grade level in the district-wide assessment for English Language Arts. Seventy percent (70%) of all eligible ESL and special needs students in Kindergarten will perform at or near grade level in the district-wide assessment. Ninety percent (90%) of all eligible Kindergarten students will perform at or near grade level in the district-wide mathematics examination.

Grade 1 Benchmarks

Ninety percent (90%) of all English dominant students in Grade 1 will perform at or near grade

Eagle Academy Public Charter School 6/1/01

86

level in the district-wide assessment for English Language Arts. Seventy percent (70%) of all ESL and special needs students in grade 1 will perform at or near grade level in the district-wide assessment. Ninety percent (90%) of all eligible grade 1 students will perform at or near grade level in the district-wide mathematics examination.

Below is a re-listing of the goals and sample indicators of achieving those goals.

Academic Goals:

- 1. Students will achieve the District of Columbia Standards for Pre-School, Pre-Kindergarten, Kindergarten, and Grade One.
- Students will learn to speak Standard English clearly and effectively as measured by formal oral assessments given three times per year and by teacher observation in classroom presentations and informal interaction with other students in a classroom setting.
- 3. Students will demonstrate at grade level performance on the district-wide assessment.
- 4. Students' average test scores on the district-wide assessment will be above District of Columbia Public Schools' averages.
- 5. All students will read proficiently by the end of grade 1.
- 6. All students will pass all courses every year.
- 7. All students will be able to integrate the various content areas with one another.
- Students will develop an appreciation for cultural differences as demonstrated by planning and participation in at least three multicultural events each year in the school community and/or local community.
- Students will demonstrate respect for cultural differences in their daily lives in their school
 community and the external community as observed and recorded by the instructional
 staff and parents.
- 10.Students will develop an informed aesthetic appreciation and participate in at least one of the fine and performing arts.
- All students achieving the above standards includes Limited English Proficiency and classified students.

Pre-School (3 Year Old) Academic Goals:

- Students will learn to speak in sentences talking to peers, to teachers and other adults, to a
 group (e.g., circle time, show and tell), and will use proper pronunciation of consonant
 sounds appropriate for the age level (i.e.; speech development charts).
- Students will recognize the shapes of letters that form the alphabet and know that the alphabet is composed of letters.
- Students will be able to identify the four basic shapes: circle, square, rectangle, and triangle.
- 4. Students will be able to recognize and name the numerals 1 through 10 and know the ordinal numbers, first, second, third and last.
- 5. Students will learn to recognize a calendar: day, week, and month.
- Students will learn the seasons and the change of seasons in terms of how nature changes and how we change our dress to match.
- 7. Identify and name colors: red, orange, yellow, green, blue, purple, black, brown, white, and pink.

- 8. Students will understand relationships: size small/large, big/little; Tactile: hard/soft, smooth/rough.
- Students will develop skills to listen, work cooperatively in a group, wait their turn, and socialize effectively with other children and adults.
- 10 Students will develop the skills to sequence items, identify relationships, and build upon previous knowledge.
- Students will participate in multicultural activities in the classroom and express enjoyment with practices and/or foods that are culturally diverse.
- Students will express a desire to work with other children with whom they are different in some aspect.

Pre-Kindergarten (4 Year Old) Academic Goals:

- Students will learn to use proper pronunciation of consonant sounds appropriate for the age level (i.e.; speech development charts), dictate stories, label items, and rhyme words, phrases, and sentences.
- 2. Students will recognize and name the upper and lower case letters of the alphabet.
- Students will recognize their own printed name, first and last, identify the letters in the name, and where appropriate (small motor skills readiness) properly print the first name.
- 4. Students will be able to identify the six basic shapes: circle, square, rectangle, triangle, rhombus, and ellipse.
- 5. Students will be able to recognize, name, and print the numerals 1 through 20 and know the ordinal numbers, first, second, third, fourth, fifth, and last.
- Students will learn to count the days of a week, months in the year, the seasons, and four national holidays.
- 7. Students will learn the seasons and the change of seasons in terms of how nature changes and how we change our dress to match.
- 8. Identify and name colors: red, orange, yellow, green, blue, purple, black, brown, white, and pink.
- Students will understand relationships: size small, medium, large, smaller, smallest, bigger, largest, short, tall, shorter, etc; and opposites: over/under, above/below, in/out, etc.
- 10. Students will develop skills to listen, work cooperatively in a group, wait their turn, and socialize effectively with other children and adults.
- Students will develop the skills to sequence items, identify relationships, and build upon previous knowledge.
- 12. Students will participate in multicultural activities in the classroom and express enjoyment with practices and/or foods that are culturally diverse.
- Students will express a desire to work with other children with whom they are different in some aspect.

Non-Academic Goals (Age 3-Grade 1):

- 1. The attendance rate for all students will exceed 90%.
- 2. All special needs students will be evaluated and have an IEP written within 90 days of being identified.
- All students will develop positive values that will be applied to their personal and educational lives.

- 4. All students will develop work habits that will support their educational growth, and their effective engagement with peers, family, school community, and broader community.
- 5. Students will have high expectations for themselves.
- 6. Students will demonstrate respect for themselves, their peers, families, and community.
- 7. Students will learn to take responsibility for themselves and for their actions.
- 8. Students will learn to work and play with those who are culturally different.
- 9. Students will learn to share, respect others' possessions, and be part of a group.
- 10. Students will grow emotionally: develop self-restraint, express feelings, adjust to transition and change, develop a sense of humor, and establish independence.
- 11. Students will demonstrate appropriate large muscle development and small muscle development.
- 12. Students will learn to listen to adults, to peers, and to follow directions.

Organizational Goals (Age 3-Grade 1):

- 1. The School will implement the Academic Play whole school design;
- 2. The School will maintain the structure and integrity of the Academic Play Program throughout the year;
- The school will implement a content integrated curriculum that allows students to transfer learning from one content area to another.
- The School will complete Special Needs Assessments and have Individualized Education Program written for every known classified student by September 15.
- 5. The school will have an active, participating parent association before the opening of school.

Governance Goals (Age 3-Grade 1):

- 1. The Board will comply with all federal, state, and local laws for charter schools and non-profit organizations.
- 2. The Board will certify that there are at least two parent members on the Board of Trustees.
- The Board will implement an effective, efficient administrative structure for the operation and growth of the school.
- 4. The Board will establish policies that will enable the school to achieve its goals.
- 5. The Board will approve policies and procedures for the financial management.
- 6. The Board will approve policies and procedures for the educational management.
- 7. The Board will engage in appropriate contracts to ensure the successful implementation of Academic Play, quality professional development for staff, early identification of learning and physical disabilities of students, and the supportive materials and resources necessary for the success of the school's staff and students.

The awarding of contracts for special education services, education supplies and equipment, educational furniture, books, and computers will show sufficient progress. All contracts must be noticed in the DC register and approved by the Control Board.

Pre-School and Pre-Kindergarten

The academic goals will be considered achieved if 95% of the students perform the following prior to entering kindergarten:

 Can speak Standard English in responding to a teacher's questioning school without hesitation.

- 2. Can recite the alphabet, identify each letter, and make the sound(s) the letter represents.
- 3. Able to identify and respond to 12 basic diphthongs.
- 4. Able to count to 100 and associate numbers 1 through 20 with corresponding objects.
- 5. Able to identify colors and geometric shapes.
- Able to distinguish between plants and animals, and know what is needed to make plants grow and animals grow.
- 7. The portfolio shows that the student can sit quietly in a group, answer questions, listens to directions, select a book to look at each day, and participates in requesting story time.
- 8. The following assessment devices will be used in a pre- and post-assessment pattern: High/Scope Child Observation Record and Peabody Picture Vocabulary.

3. Baseline Performance:

There are four assessment processes that will be used to establish baseline performance.

First, Eagle Academy will obtain each first grade student's test scores from previous years and record those scores in the student's assessment file. This will provide some basis for assessing the student's academic growth at Eagle Academy PCS versus other schools.

Second, Eagle Academy PCS will participate in the district-wide testing program. Every student's Fall scores will be recorded and compared to the student's Spring scores in each assessed content and sub-skill.

Third, Eagle Academy PCS will randomly select a sample of three students from each class and develop a baseline portfolio on where they began and their monthly progress as shown from the portfolios. The teacher will note and describe a sample of work habits of each student that will be maintained in the portfolio.

4. Measurement:

Eagle Academy PCS has a consulting budget of \$10,000 to employ an early childhood educational measurement expert from one of the local universities to provide support for the analysis and display of appropriate data, The data will be displayed quantitatively and compared to district-wide norms, national norms and standards, and international standards. A narrative analyzing the qualitative data will accompany the quantitative data.

There are three types of assessments: District-wide, administered twice a year (September & May); High/Scope Child Observation Record and Peabody Picture Vocabulary; and the portfolio system which will keep samples of student work to demonstrate the baseline of a student's progress and then sample to demonstrate if there is improvement. The Portfolio will also be used to assess growth in ethics and the observable work behaviors necessary to achieve academically.

5. Reporting Performance and Progress:

Performance and Progress will be reported to parents during the quarterly conferences (every ten weeks) with the teacher and with student progress reports. Students will have narrative progress reports. Annual performance assessments of the school's progress will be mailed home to parents.

An annual School Community Meeting will be held to report the school's progress.

The chartering authority will receive copies of all meetings in a timely fashion. In addition the Board of Trustees will report the results of its assessment system to the chartering authority.

The timetable will be adjusted to meet the concerns and requirements of the chartering authority.

E. Certifications

1. To be submitted with the initial application.

a. An Assurances Form is located in Appendix D: Budget and Forms. The Assurances Form must be signed by a duly authorized representative of the applicant and submitted with the application. An application will be considered incomplete if it is not accompanied by an Assurances Form signed by an authorized individual.

2. To be submitted prior to written notice and publication of Charter approval:

- A description of the school's insurance coverage plans, including health, general liability, property, and trustees' and employees' liability coverage.
- b. Copies of the bylaws of the Board of Trustees. (Appendix C)
- c. Copies of existing contracts for sums equal to or greater than \$10,000. (Appendix C)
- d. Copies of incorporation documents showing the school's nonprofit status. (Appendix C)

3. Final Documentation: To be submitted prior to the commencement of operations/instruction:

- a. To verify safety and structural soundness of the school, written documentation of:
 - (1) Inspection by a District of Columbia Government building inspector.
 - (2) Inspection by the District of Columbia Fire Department.
 - (3) Occupancy Permit granted by the District of Columbia Department of Consumer and Regulatory Affairs.
 - (4) Approval from the District of Columbia Department of Consumer and Regulatory Affairs for the use of any explosives or flammable compounds or liquids in connection with courses taught at the school.
 - (5) Evidence of compliance with all other federal and District of Columbia health and safety laws and regulations.
- b. Résumés for all professional staff and documentation of findings of background checks for all staff
- Documentation of current insurance coverage for general liability, property, and trustees' and employees' liability coverage.
- d. Any contract for sums equal to or greater than the sum of \$10,000, not already submitted.
- e. License as a child development center by the District of Columbia Government, if the school's educational program includes preschool or pre-kindergarten.
- f. Certificate of Good Standing from the Government of the District of Columbia.
- g. Copies of the Charter School's (a) pupil personnel policies; (b) employment policies, including equal employment opportunities and maintenance of a drug-free workplace; (c) policies for governance and operation of the school; and (d) informal complaint resolution policies.

F. Budget (See Appendix D)

1. Pre-opening Expenses (Appendix D)

2.Two-Year Operating Budget (Appendix D)

Budget Narrative

The Revenues are based upon estimated payments in each category. The November 2000 District of Columbia Budget was referenced in order to establish the best estimates on revenue allocations in each category. The Budget does not project an increase for 2001 when the school will actually open. The entitlements are an average expected per pupil amount. The Title X

Planning Grant is for the second year figure that will be the school's first operating year. The LEP and Special Education estimates are based on district-wide population statistics and school enrollment statistics.

The number of students in each classification shows growth from FY01 to FY02. We open with just one kindergarten, one first grade, two classes for 3 year-olds, and two classes of 4 year-olds at each Eagle Center. In FY02 the two 4 year-old classes will move forward to Kindergarten in the original two Centers. Each original Eagle Center must add one kindergarten class. In FY03, each original Eagle Center must add an additional Grade 1. This growth pattern will be repeated in each new center as it opens.

The Per Pupil Charter Payments show that we expect to have 136 three and four year olds and 80 kindergartners and first graders. The 16 special education students will all be at least level 3 and possibly level 4. For budget purposes we assumed they would be in the K-1 range. The Board will know who these students are and their age ranges when students are accepted into the program.

The revenue for the before school and after school program is based upon existing demand. All of our cooperating programs listed in the narrative believe that enrollment will be higher than projected in the Budget. We used the 175 student figure because the Board does not want to overestimate its revenues. As each parent registers for school, they will also register for the before school and after school care program. The Board will then have a relatively accurate number for budget purposes prior to school opening. Please note that four weeks of full time day-care have been included in the budget to cover times during the year when school is not in session but parents still need the coverage. We will use our own staff as much as possible so that children continue to receive a strong program.

Personnel Salaries and Benefits: Everyone is paid on a twelve-month basis. Administration is expected to work those twelve months with no extra compensation: Executive Director, Business Administrator, Teacher Leader, Special Education Coordinator, and Clerical. The following staff receive Summer Pay: Teachers, Aids, Counselors, and Nurses.

Each Pre-School and Pre-Kindergarten teacher will have a teacher aide. The other teacher aides will be assigned to work with teachers K-1 and also serve as substitutes for when a teacher is absent. They will have a certificate from the District of Columbia to work in a Pre-School or they may have a two year certificate in Early Childhood Education. They will be encouraged to take on the part-time jobs in the Before School and After School programs.

There is an average of one aid per 20 children in the Before and After School program plus one administrator part-time. The aides' positions will be first open to staff and then parents. The administrator will be a teacher from the school or one of the administrators. Compensation in all cases will be additional.

There is one Special Education Coordinator who is certified in the field, has experience, and preferably has an advanced degree. This person is responsible for the identification and scheduling of students and for coordinating with ESS. This person must ensure that all student records are kept appropriately and are recorded with DCPS.

The four Special Education teachers will be appropriately certified, deliver instructional services in the resource room, participate with ESS and the CST, and facilitate inclusion with the regular classroom teachers.

The two ESL teachers will be responsible for implementing an immersion program in the afternoon and for teaching the afternoon academic content. The ESL teachers will float among

the regular classes helping teachers who have large populations of ESL students in the morning. All are responsible for maintaining student records and recording student progress.

The technology coordinator will install and train others to operate the software for the financial operation of the school, the record keeping operation of the school, the academic operation of the school, and then serve as a trainer for the academic staff with instructional software.

The counselor will work with students and families that need counseling. The counselor is expected to work with parents in the home, attend appropriate school/parent conferences, and work with social service agencies in the community as well as work with ESS and classroom teachers.

The nurse is full-time and will work with the CST and special education coordinator.

The secretary is responsible for keeping the office operation of the school functioning and helping parents and visitors.

Academic Play estimates that the basic contract at \$10,000, and with additional training will come to a total of \$20,000.

The Board has added 3% to the salary costs in the Benefits column so that we can work with AdminiStaff or a similar group to provide full health coverage (including eye, dental, disability) to our teachers at a reasonable cost plus special benefits such as a credit union membership.

Direct Student Costs: Textbooks are estimated at \$300/student for K-1. Pre-School and Pre-K will need many books in their room but not text books. We have allowed \$150/student for various materials including those recommended by Academic Play.

Student Supplies and Materials is \$300 per student for the year. This includes the paper, tape and other essential supplies for the classroom. It does not include technology.

Library and Media Center is a lump sum figure to partially develop the library. Libraries are expensive and cannot be completely furnished in one year. This will allow the teachers to select literature and software that is specialized.

There is an allowance for 3 computers in each classroom, linked together, and the purchase of some software. Other instructional equipment includes various projectors, screens, and production equipment such as laminators.

Classroom furnishings include all FF&E. Twenty-five hundred dollars is allocated for each classroom, for a total of 14 classrooms.

Student assessment materials include costs for district-wide assessments and other assessment instruments.

Contracted Instructional Services is for special education and is with Educational Support Systems, Inc. They charge 10% of the school population at \$2,900 per child and provide full service, IEP evaluations and therapists.

Miscellaneous student costs includes field trips and other activities not covered under other categories.

Occupancy: The Board chose rent payments as the safest way to calculate space occupancy costs at \$10,000 per month per Eagle Academy Center. This would include the cost of renovations. Maintenance, repairs, and utilities will be included in the rent.

Office Expenses:

The supplies and materials are primarily for administrative uses. Equipment rental and maintenance is primarily for the photocopy machine and is to be used by administration and for marketing. Printing and Copying includes the production of a monthly school newsletter for

parents and the community. Postage and shipping includes the cost of mailing information to parents and businesses to market the school.

General Expenses:

The insurance allocation is based upon existing insurance contracts for all items listed. Food service will provide every student with a free lunch instead of a reduced lunch. The administration fee is for the DCPCSB. The Capital Reserve account is to accumulate funds for new or replacement capital expenditures that may arise from time-to-time. The Emergency Reserve Fund is to capture a percentage of the budget to be used for unanticipated expenses. While the budget does not show these latter two funds as cumulative, they will be kept in a separate account, with the intent being to accumulate the funds to be used when the Board of Trustees deems appropriate. The Board fund is to facilitate the conduct of Board business and to allow Board members to attend professional conferences for the Charter.

- 3. Estimated Five-Year Budget Projections (Appendix I)
- 4. Cash Flow Projection for Year 1 (Appendix D)

	Distance promote the second se	· · · · · · · · · · · · · · · · · · ·					Providence of the Manage
Time: Week	Amyai	Circle	Ineme/Alphabel/Mumbers	Balfnoom and snack	¥¥.	(enter)	
	Welcome, locare name identifying coat hack, askit with name speling, place personal fems in storage area, open play	Discuss and the roune. Discuss and the roune. Destroy expositions, manner and tender. Indispeting, adenda. Counting, weather, intraduce flag sales, intraduce flag sales, intraduce flag sales. Americal religion control and responsibilities.	School is a place to feam and play, there are feachers and children in each rison. Your school	Discuss balthoom procedure, working in line, behavior expectations, good hygiene habis, balthoom maritar helper responsibilities snack hygiene habis, balthoom maritar helper responsibilities causting/medsaning supples frincitiuse snack sang "Now It's Ilme to Uk", mariness	Distribute small supply brakest pencil, set of crayons, scissor, give stick to each child. Discuss care at these thems are as a magner what we might create with these tools. Give each or manital sheet and scrays of construction paper, appear of project.	Housekeeping Eaaks - re: daning school family, friends slocks slocks Auzies - re: chool, family, friends chopes fringes shopes frings shopes frings houses(contents	incisment weather activity hopping to the and two feet, unapping, rading, sortinersal, answing, "and" wafe, in be above to music or as ericy games.
· ·	80.00 80 80.00 80 80 80 80 80 80 80 80 80 80 80 80 8	Altendance, name recognitions young a counting, caternary, counting, weather. flag solule." America"	We will do many activities of special times during the day biscuss daily routine, explain each activity. We will make many new thends of home, activities we enjoy.	Salmaom and Shack fav- lines	Draw and color to prove of your being and or furth octivity	irriket foys large wooden lacing beadt	ě E
	800716	some	Rues' help us to be safe and guide us for the suggestions emboduse behavior expectations - appir to each activity Dicus consideration for other, axel times, coaperation, sharing	₩	instruct on proper use and gap of scienar. Cut along marker lines alown hall way through a marrial stheet placed northannols. Save far the 1 am Special booklet (abe 1 can cut"		9
. I D Z 9 D < >	some	same	We will learn the alphabet ether, number and discov- er many things about the world ground us-give exam- per, explaint viscus abilities worksteets, discuss autime Epidan upose and lower case letters, have children incode examples in room	Some	Discuss use of panoli, safe handing and cernonstrate proper penoli gifo. On newspot steel demonstrate "op to bactom" verticals lines, children, der to fallow, "left forger horizontal lines is same for children, large "ound" stapes, same la children, stapes, same la children, stapes, same la children, sen la children, sen, Esiacias how we will use	Trust, Art conf.c. fhese fines or we learn to write	sorre
5. 02 _ Q < >	Syme	, corrie	some transe some control is a new and exciting scame experience - a place to have him as hard meet new triends but and meet new triends control is cus achitites they would entry in school but is importance of team.	83778	Clay or proydaugh - novit children roll if fifth a boll roll 'snaker', flatten it, apen end areations		\$20215 \$2020

A		kusy School		D 92	All Ready for school
Shaw and fell/Music	Egiptin Show and lett pro- cedure and discuss ideas for approprie liens fro action figures and tays! Excourage children to search for show and fell items that will complement the weekly heme-felt efforthistic shar- heme-felt efforthistic shar- heme-felt efforthistic shar- heme-felt efforthistic shar- heme-felt efforthistic shar- heme for the weekly heme-felt efforthistic shar- heme-felt efforthistic shar- heme for the properties of the formal bands.	4	8	el.i.i.	9222
Reinforcement	Children si in a cricle, tea- cher calk out a name and ols the ball to that child, this child sepecis the pracess feacher is to assist with names	Name witing on newgard Begin with first letter, master, then go on to next	Game - Who is Missing & Chidnen hade eves. 'If 'leaves' room or is hidden under sheet	KONTRE OF THE SCOY	Anake pisydougn 2 oftour 1/4 c oil 1/4 c oil 1/2 c water 1/2 c wat
Bernroom/Snack	Some on A.M.	ZOLVA	SCYTTR	COTTIE	some
Guert time/Noo	Show 20-20 minute video (roted G only) or read quiel- fime story	Some Some	came	SOTTIE	au.uco
Lunch/Picyground	to Awacie Review bathroom procedure Invigence before ecling Demonstrate brach proce- dure (placing lunch flers on trable, Lunch contrainer on flactory clean-up flactory clean-up fraction/clean-up fraction/clean-up	Lunch/Playground Raufine	Scorne	some	Some
N.S.X.	ing Day Of School	Travity Goes to Schau!	What's Ruke to be A Teocher	i jike School	School Bus
	Hoppy one We Carl Together heeks On The Bus sile Mon Workt Wash Your				

- 6. Students will learn to put marks on paper
- 7. Students will learn to speak Standard English

Pre-School Listening

- Students will be expected to demonstrate age-appropriate listening time (approximately 15-20 minutes).
- 2. Students will listen without interrupting
- 3. Students will repeat three items in order
- Students will follow simple one and two-step directions

Pre-School Mathematics

- 1. Students will know the value of the numbers 1 through 10.
- 2. Students will recite the numbers 1-10 without prompting
- 3. Students will be able to sequence numbers from 1-10.
- Students will know big/little size relationships.
- 5. Students will know the four basic shapes: circle, square, rectangle, triangle.
- Students will be able to do simple mathematics operation, add and subtract, i.e., attendance

Pre-School Science

- 1. Students will be able to describe daily weather
- 2. Students will be able to describe rough/smooth; hard/soft, wet/dry.

Pre-school Social Studies

- 1. Students will understand and provide examples of various family units
- 2. Students will know the personal safety rules and be able to demonstrate them.
- 3. Student will understand himself in relation to family; community, world in which he/she lives.

Pre-School Socialization

- 1. Students will take pride in one's self
- 2. Student will express feelings in words
- 3. Students will learn to work effectively with adults
- Students will show respect for other's possessions
- 5. Students will separate comfortably from parent/guardian
- 6. Students will demonstrate responsibility for maintaining their room.

Pre-School Safety

- 1. Students will learn safety practices to protect self
- 2. Students will learn safety practices when around others
- 3. Where to receive help
- 4. Students will learn to follow class rules
- 5. Students will learn to follow playground rules

Pre-School Art

- 1. Students will express self with various media;
- Students will learn to hold instruments:

- 3. Students will share art projects with adults/parents.
- 4. Students will develop the ability to follow and carry out a series of directions.

Pre-School Music

- 1. Students will listen to music;
- 2. Student will sing:
- 3. Students will learn to appreciate other cultures through music;
- 4. Students will enjoy themselves singing.

Pre-Kindergarten Curriculum

Pre-Kindergarten Reading

- 1. Students will learn to value literature.
- 2. Students will develop an appreciation for and enjoyment of the oral reading of literature.
 - 1. Students will request that books be read to them by the teacher or another adult.
 - 2. Students will select books and pretend to be reading them.
 - 3. Students will request that parents read to them at home.
- 3. Students will listen attentively when being told a story.
- 4. Students will develop pre-reading skills through language experience
 - 1. Students will help develop stories with the teacher
 - 2. Students will tell each other stories
 - 3. Students will tell stories from memory.
- 5. Students will be able to tell a story from a field trip
 - 1. Identify beginning
 - 2. Develop middle
 - 3. State end
- 6. Student will know the letters of the alphabet
 - 1. Students will recite the names of the letters and the corresponding sound.
 - Students will state the name of the letter when prompted with a visual cue and verbal question.
 - 3. Students will recite the alphabet when asked with the visual letters apparent
 - 4. Students will recite the letters of the alphabet without prompting
 - 5. Students will state the sounds the letters make.
- 7. Students will sing a variety of songs
 - 1. Students will sing songs as a repetition of the teacher's cues
 - 2. Students will sing songs from memory
 - 3. Students will create their own songs with a beginning, a middle, and an end.
- 8. Students will develop pre-reading skills that will prepare them for beginning reading.
- Students will learn the relationship of the letters of the alphabet, words, sentences, and story.

Pre-Kindergarten Technology

- 1. Students will use technology to learn
- 2. Students will master the input devices
 - 1. Mouse
 - 2. Keyboard

- 3. CD-ROM
- 4. Floppy disk
- 5. On-off switch
- 3. Students will use a variety of software for reading, writing, mathematics, and art

Pre-Kindergarten Speaking

- 1. Students will learn to speak Standard English
- 2. Students will respond to verbal cue corrections
 - 1. Enunciation
 - 2. Diction
 - 3. Grammar
 - 4. Volume
- 3. Students will engage in appropriate conversation using Standard English
 - 1. Peer
 - 2. Adult
 - 3. Group
 - 4. Responding in class
- 4. Vocabulary development
 - 1. Students will learn new words from teacher and family
 - 2. Students will invent their own words
 - 3. Students will use words in appropriate sentences

Pre-Kindergarten Writing

- 1. Students will learn to hold properly a writing instrument
- 2. Students will learn to make marks on paper *
- 3. Students will learn to identify objects by making marks on appropriate images

Pre-Kindergarten Mathematics

- 1. Students will recite the names of the numbers 1-100 when the numbers are stated for the student
- 2. Students will state the name of the numbers from 1-20 when prompted with a visual cue and verbal question.
- 3. Students will recite the number when asked with the visual letters apparent
- 4. Students will recite the numbers 1-20 without prompting
- 5. Students will associate the numbers 1-20 with the proper object grouping
- 6. Students will be able to sequence numbers from 1-20.
- Students will be able to combine objects and state the new number the combined objects make.
- 8. Students will be able to do simple addition and subtraction.

Pre-Kindergarten Science

- 1. Students will know the basic properties of earth, water, and fire
- Students will be able to describe daily weather
- 3. Students will be able to describe the texture of various objects

- 4. Students will be able to classify living things
 - 1. Animals
 - 2. Plants
 - 3. "Bugs" (insects)
- 5. Students will know basic astronomy (Sun, Moon, Stars)

Pre-Kindergarten Social Studies

- Students will understand and provide examples of various family units
- 2. Students will be able to identify their neighborhood
- 3. Students will know in what community they live
- 4. Students will know in what town or city they live
- 6. Students will know and meet their community helpers
- 7. Students will know the personal safety rules and be able to demonstrate them.
- 8. Students will understand the relationships among self, family, neighborhood, community, and town.
- 9. Students will demonstrate memorization of his/her address and telephone number.

Socialization

- 1. Students will understand the concept of self and begin to take pride in one's self
- 2. Students will understand the concept of others and show respect for others
- 3. Students will learn to work effectively with adults
- 4. Students will learn to work cooperatively with others
- 5. Students will build skills toward reward deferment

Pre-Kindergarten Safety

- 1. Students will learn safety practices to protect self
- 2. Students will learn safety practices when around others
- 3. Where to receive help
- 4. Students will be able to identify dangerous situations
- 5. Students will be able to identify dangerous objects
- 6. Students will learn to follow class rules
- 7. Students will learn to follow playground rules

Pre-kindergarten Art

- 1. Students will express self with various media;
- 2. Student will organize material on paper;
- 3. Students will learn to hold and apply art instruments;
- 4. Students will share art projects with each other and adults/parents;
- 5. Students will identify with art.

Pre-kindergarten Music

- 1. Students will respond rhythmically while listening to music;
- Student will learn control vocal cords and to sing:
- 3. Students will learn to keep a beat;
- 4. Students will learn to appreciate other cultures through music;

5. Students will enjoy themselves singing.

English/Language Arts¹⁰

KINDERGARTEN Listening

1. Listening Comprehension

- 1. Develops new concepts and acquires new information through listening and relates it to prior knowledge
- Follows one-step and two-step directions presented orally.
- 3. Acquires new information and develops new concepts through the spoken word;
- Develops new concepts and acquires new information through listening and relates it to prior knowledge;
- 5. Recognizes and identifies listening as an activity which provides information and pleasure;
- 6. Uses appropriate strategies to determine the meaning of a word;
- 7. Recognizes and identifies the elements of story;
- 8. Recognizes and identifies relationships.

2. Listening Linguistic Understandings

- 1. Chooses listening as a leisure time activity;
- 2. Recognizes the relationship between words and their referents
- 3. Recognizes and identifies the meaning conveyed by the following:
 - .1 Facial expressions
 - .2 Gestures
 - .3 Tone
 - .4 Emphasis
 - .5 Intonation
 - .6 Pitch
- 4. Chooses to participate as a listener in conversations with peers and adults

3. Listening Literary Understandings

- 1. Recognizes personal preferences in listening to material presented orally
- 2. Listens to the various literary forms when read aloud
- 3. Recognizes the work of well-known authors

4. Listening Study Strategies

- Recognizes and identifies the difference between listening as a participant in a conversation and listening to learn
- 2. Listens attentively in a group setting to a variety of materials
- 3. Participates effectively in discussion
- 4. Respects another's right to contribute

¹⁰ This curriculum was adapted from several sources in New York, Pennsylvania, and individual school districts that are using the Academic Play Program

KINDERGARTEN Speaking

1. Speaking Comprehension

- 1. Speaks to meet personal needs;
- 2. Chooses to participate in conversations with peers and familiar adults;
- 3. Shares information and concepts:
- 4. Recognizes the effect of words on an audience;
- 5. Establishes the purpose of oral communication

2. Speaking Linguistic Understandings

- 1. Chooses to participate as a speaker in informal conversation with peers;
- Begins to use language appropriately in social settings;
- 3. Uses appropriate language conventions and increases store of meaning;
- 4. Demonstrates knowledge of the relationship between words, their referents and substitutes:
- 5. Uses appropriate techniques to assist in conveying meaning.

3. Speaking Study Strategies and Word Analysis

- 1. Engages in appropriate and varied behaviors to communicate meaning;
- 2. Begins to participate effectively in discussions;
- 3. Increases speaking vocabulary.

KINDERGARTEN Reading

1. Reading Comprehension

- 1. recognizes print conveys meaning
- 2. constructs meaning using prior knowledge, experience, and language
- 3. recognizes the usefulness of reading
- 4. grasps the meaning of illustrations
- 5. listens again if necessary to be able to comprehend
- responds
- 7. shares concepts, information, experiences, and feelings gained from listening
- 8. identifies author's purpose
- 9. identifies differences between narrative and informational text
- grasps relationships
- 11. recognizes elements of story grammar in a familiar story
- 12. retells a story from pictures
- 13. retells a familiar story student has heard
- 14. begins to recognize environmental print

2. Reading Linguistic Understandings

- 1. develops the concept of word, sentence and directs attention to printed page
- 2 demonstrates an awareness of print directionality
- demonstrates an awareness that language has a variety of patterns
- 4. recognizes letters represent sounds & relationship between letter/sounds

6. categorizes words by meanings

3. Reading Literacy Understandings

- recognizes personal preferences in the selection of books.
- 2. chooses reading as a leisure time activity
- 3. begins to recognize work of well-known authors and illustrators

4. Reading Study Strategies

- 1. recognizes informational text can present new information
- 2. listens effectively with teacher support
- 3. uses pictures to grasp new information

5. Reading Word Analysis

- 1. anticipates words in a sentence and identifies similar word forms
- 2. begins to recognize printed forms of known words, e.g., own name
- 3. identifies upper and lower case letter by name
- 4. begins to develop phonemic awareness
- 5. begins to recognize common words in familiar stories

KINDERGARTEN Writing

1. Writing Comprehension

- 1. Recognizes that personal writing represents personal thoughts in print.
- 2. Begins to engage in the writing process
- 3. Thinks about experience and prior knowledge and uses them in writing
- 4. Establishes the purpose, topic, and form of writing:
- 5. Uses the expressive voice to write about self, thoughts, and feelings

2. Writing Linguistic Understanding

- 1. Demonstrates an awareness of print directionality
- Begins to associate left to right sequences of written words with sequence of spoken words

3. Writing Literacy Understanding

- 1. Writes to meet personal needs
- Chooses writing as a leisure time activity
- 3. Writes on a daily basis

4. Writing Word Analysis

- 1. Uses invented spelling to convey meaning
- 2. Writes own first name

FIRST GRADES Listening

1. Listening Comprehension

1. Recognizes the difference between listening and hearing

- 2. Acquires new information and develops new concepts through the spoken word and relates to prior knowledge
- 3. Follows four step directions presented orally

4. Knows the purpose of the speaker

7. Recognizes and identifies relationships in a story

8. Follows two or three step directions

9. Develops new concepts and acquires new information through listening

2. Listener Linguistic Understandings

1. Recognizes appropriate language conventions

- 2. Recognizes and identifies words often have more than one meaning and function differently in a sentence
- 3. Recognizes the relationship between words and their referents

4. Listens to meet personal needs

5. Chooses to participate as a listener in conversation with peers and adults

3. Listening Literacy Understandings

- 1. Recognizes personal preferences in listening to material presented orally
- 2. Recognizes types of stories read aloud
- 3. Recognizes the work of well-known authors

4. Listening Study Strategies

- 1. Listens attentively in a group setting to a variety of materials
- 2. Participates effectively in discussions

FIRST GRADE

1. Speaking Comprehension

- 1. Uses the appropriate elements of story grammar
- 2. Speaks to meet personal needs
- 3. Chooses to participate in informal conversation with peers and familiar adults
- 4. Shares information and concepts orally
- 5. Recognizes the effect of spoken words on the audience
- 6. Establishes the purpose of oral communication
- 7. Uses narrative and informational text appropriately to convey a message

2. Speaking Linguistic Understandings

- 1. Chooses to participate as a speaker in informal conversation with peers
- 2. Uses language appropriately in social settings
- Uses appropriate language conventions
- 4. Increases student's store of language meaning sand patterns
- Uses appropriate techniques to assist in conveying meaning

3. Speaking Literacy appreciation

- 1. Recognizes personal preferences in what student chooses to share orally
- 2. Is able to recite
- 3. Participates effectively in discussions
- 4. Directs attention to student's spoken text
- 5. Increases speaking vocabulary

FIRST GRADE Reading

1. Reading Comprehension

- 1. recognizes print conveys meaning
 - .1 constructs meaning
 - .2 recognizes reading as an enjoyable activity
- 2. interprets the meaning of illustrations
- 3. recognizes the relationship between the text and the illustrations
 - .1 engages in all stages of the reading process
 - 2 re-engage in predicting, interpreting, confirming
 - 3 shares concepts, information, experiences, and feelings
- 4. Identifies the author's purpose
 - .1 identifies the differences between narrative and expository text
 - .2 grasps relationships
- 5. Recognizes elements of story grammar

2. Reading Linguistic Understanding

- 1. Develops the concept of the following:
 - .1 Recognizes that language has variety
 - .2 Recognizes the relationships between sounds and symbols
 - 3 Categorizes words by meaning
- 2. Increases student's store of language meaning

3. Reading Literary Understandings

- 1. Chooses books as a leisure time activity
- Reads daily
- 3. Listens to and/or recites
- 4. recognizes the work of well-known authors and illustrators

4. Reading Study Strategies

- 1. Interprets illustrations to gain new information
- Begins to recognize the difference between hearing and listening
- 3. Listens effectively with teacher support
- 4. Follows simple written two step directions

5. Reading Word Analysis

- 1. Anticipates words in a sentence
- 2. Identifies like word forms

- 3. Recognizes printed forms of known words
- 4. Recognizes and identifies common words in unfamiliar stories

FIRST GRADE Writing

1. Writing Comprehension

- 1. Recognizes writing represents personal thoughts in print
- 2. Shares information in written form
- 3. Engages in the writing process
- 4. Establishes the purpose, topic, and form of student's writing
- 5. Uses experiences in writing

2. Writing Linguistic Understanding

- 1. Forms letters legibly to convey meaning
- 2. Demonstrates where print begins and ends on a page
- 3. Demonstrates an awareness of print directionality
- 4. Associates left to right sequences of written words with sequences of spoken words
- 5. Maintains appropriate place on page

3. Writing Literary Understandings

- 1. Writes to meet personal needs
- 2. Chooses marking on paper to tell a story or express a concept as a leisure time activity
- 3. Writes on a daily basis

4. Writing Study Strategies

- 1. Uses library for own purposes
- 2. Organizes written text to express meaning
- 3. Applies knowledge of the relevance of parts of a book to the text

5. Writing Word Analysis

- 1. Uses invented spelling to convey meaning
- 2. Uses standard spellings of familiar words
- 3. Uses words that are part of speaking and hearing vocabularies to construct meaning
- 4. Increase written vocabulary

Social Studies Kindergarten

Introduction to History and the Social Sciences

The standards for kindergarten students include an introduction to the lives of interesting people in history. During the course of their first year in school, students should learn basic concepts involving historical time sequence, geographic direction, and economic choices. They should use maps and globes to identify and locate some of the places and geographic features that are discussed in rich stories of history. Initial citizenship education should include the importance of following rules and respecting the rights of other people. Students should also have opportunities

to learn about national symbols. They should learn how individuals acquire the economic goods and ser-vices they need and want. They should learn the concepts of self-control, justice, courage, heroism, and leadership.

1.0 History

1.1 The student will understand that history relates to events and people of other times and places by identifying examples of past events in legends and historical accounts, including Paul Revere's ride and the stories of Johnny Appleseed, Booker T. Washington, and Betsy Ross; identifying examples of interesting Americans through exposure to biographies of important people of the past, including George Washington, Harriet Tubman, Abraham Lincoln, and Davy Crockett; and describing the people and events honored in commemorative holidays, including Columbus Day, Thanksgiving, Independence Day, President's Day, and Lee/Jackson/King Day.

2.0 Geography

- 2.1 The student will compare and contrast the relative location of people, places, and things by placing objects using near/far, up/down, left/right, behind/in front; and locating land and water on a map using north, east, south, and west.
- 2.2 The student will use simple maps, globes, and other three-dimensional models to become aware of the physical shape of our state and nation; and locate areas referenced in historically based legends and stories.
- 2.3 The student will identify symbols such as community symbols (traffic signs, traffic lights, street and highway markers, etc.); and map symbols (legend references to land, water, roads, and cities).

3.0 Economics

- 3.1 The student will match simple descriptions of work-that people do and the names of those jobs with examples from the local community and historical accounts.
- 3.2 The student will identify basic economic concepts, including the difference between basic needs (food, clothing, and shelter) and wants (luxuries); the practice of exchanging money for goods; and examples of people saving for the future.

4.0 Civies

- 4.1 The student will demonstrate an understanding that being a good citizen involves important actions by taking turns and sharing; taking responsibility for certain classroom chores; taking care of his/her own things (pencils, clothing, papers, books) and respecting what belongs to others; identifying examples of honesty, courage, patriotism, and other admirable character traits seen in American history; and identifying examples of rules and the consequences of breaking them.
- 4.2 The student will identify traditionally patriotic symbols such as those associated with America including the flag, the bald eagle, monuments, etc.; and those associated with the District including the flag.
- 4.3 The student will learn traditionally patriotic activities, including the Pledge of Allegiance and the Star-Spangled Banner.

Grade 1

Introduction to History and the Social Sciences

The standards for first-grade students include comparisons of everyday life and traditions in different places and times. First-grade students should construct simple maps and globes to identify continents and locate places in the District and around the world related to their comparative studies of life and culture. First graders should also construct time lines; study economic concepts of scarcity, productive resources, and consumption; learn the value of rights and responsibilities; and help to make and enforce class rules. The student should be encouraged to develop good character through stories that teach such virtues as honesty, truthfulness, kindness, self-discipline, and responsibility.

1.0 History

- 1.1 The student will compare everyday life in different places and times and recognize that people, places, and things change over time through such comparisons as current school and community with past school and community; and contemporary American life with American life in previous time periods.
- 1.2 The student will understand through biographies and stories the deeds for which our nation honors leaders from the past, including a variety of political, scientific, social, and military leaders, including Benjamin Franklin, George Washington Carver. Jane Addams, and John Paul Jones.
- 1.3 The student will study the life of people and events associated with major holidays such as Thanksgiving and the Pilgrims, Independence Day, Flag Day, Veterans' Day, Memorial Day, etc. 1.4 The student will construct time lines to show sequence and change and will identify examples of possible cause and effect.

2.0 Geography

- 2.1 The student will locate the local community, the District, the United States, the seven continents, and the four oceans on a map and a globe.
- 2.2 The student will construct a simple map of a familiar area incorporating cardinal direction, scale, and map symbols.
- 2.3 The student will describe how climate, location, and physical surroundings affect the way people live, including their food, clothing, shelter, transportation, and recreation.
- 2.4 The student will use maps, pictures, and stories to compare the geography of the local community with that of other communities in the District, the United States, and the world.

3.0 Economics

- 3.1 The student will describe the differences between human resources (people at work), natural resources (water, soil, wood, coal, etc.), and capital resources (machines, tools, etc.) used to produce different goods or services.
- 3.2 The student will explain the difference between goods and services and will describe how people are both buyers (consumers) and sellers (producers) of goods and services.
- 3.3 The student will explain that limits on resources require people to make choices about producing and consuming goods and services.
- 3.4 The student will simulate the exchange of money for goods and services and will identify

ways to save money.

4.0 Civies

- 4.1 The student will describe and compare the making of some class rules by direct democracy (e.g., the entire class votes on the rules) and by representative democracy (e.g., the class elects a smaller group to make the rules).
- 4.2 The student will identify the bodies of elected representatives responsible for making local, District, and United States laws.
- 4.3 The student will name the President of the United States and recognize national symbols and traditions of the District and the United States such as flags, holidays, and the Pledge of Allegiance.

Mathematics Curriculum Kindergarten

Numeration

- 1. Students will be able to count to 100.
- 2. Students will be able to identify numeric symbols and name the number.
- Students will be to sequence numbers from 0 to 100.

Operations

- 1. Students will understand and be able to demonstrate with concrete objects the concepts of addition and subtraction.
- 2. Students will use concrete objects to add numbers between one and ten.
- 3. Students will use concrete objects to subtract numbers between one and ten.
- 4. Students will be able to count with money up to \$1.

Geometry and Spatial Sense

- 1. Students will know the three basic shapes and be able to combine objects based on those shapes
- 2. Students will be able to organize objects by shapes.
- 3. Students will be able to form sets of objects by shapes, size, length, and width.
- 4. Students will erect structures that are stable and state why they are stable.

Algebraic Expressions

- 1. Students will be able to sort concrete objects into appropriate sets
- 2. Students will develop relationships between and among combinable objects
- 3. Students will be able to develop relationships between and among non-combinable objects
- 4. Students will be able to express the idea of an unknown when discussing the outcome of concrete combinations

Grade 1

Number Sense and Numeration

- 1. Students will understand whole numbers by exploring number relationships using concrete materials;
- 2. Students will understand numerals, ordinals, and the corresponding words, and demonstrate the ability to print them;
- 3. Students will understand the concept of order by sequencing events;
- 4. Students will compare and order whole numbers using concrete materials and drawings to

- develop number meanings;
- 5. Students will represent fractions using concrete materials;
- Students will understand and explain basic operations (addition and subtraction) of whole numbers by modeling and discussing a variety of problem situations;
- 7. Students will develop proficiency in adding one-digit whole numbers:
- 8. Students will solve simple problems involving counting, joining, and taking one group away from another and describe and explain the strategies used;
- 9. Students will estimate quantity in everyday life;
- 10. Students will use a calculator to explore counting and to solve problems beyond the required pencil-and-paper skills.

Measurement:

- Students will demonstrate an understanding of and ability to apply measurement terms: height, length, width, time (hour, half-hour), money (pennies, nickels, dimes), temperature;
- Students will identify relationships between and among measurement concepts;
- Students will solve problems related to their day-to-day environment using concrete experiences of measurement and estimation;
- 4. Students will compare the areas of shapes using non-standard units;
- Students will estimate, measure, and record the capacity of containers and the mass of familiar objects using non-standard units, and compare the measures.

Patterning and Algebra

- 1. Students will explore patterns and pattern rules;
- 2. Students will identify relationships between and among patterns;
- Students will describe, draw, and make models of patterns using actions, objects, diagrams, and words;
- 4. Students will use a calculator and a computer application to explore patterns;
- Students will recognize similarities and differences in a variety of attributes;
- 6. Students will talk about a pattern rule;
- 7. Students will given a rule expressed in informal language, extend a pattern;
- 8. Students will use one attribute to create a pattern;
- 9. Students will compare patterns using objects, pictures, actions, and words;
- 10. Students will identify counting patterns in hundreds charts:

Geometry and Spatial Sense:

- Students will describe and classify three-dimensional figures and two-dimensional shapes using concrete materials and drawings;
- 2. Students will build three-dimensional objects and models;
- Students will understand basic concepts in transformational geometry using concrete materials and drawings.

Data Management and Probability

- 1. Students will collect, organize, and describe data using concrete materials and drawings;
- 2. Students will interpret displays of data using concrete materials & discuss the data;
- 3. Students will demonstrate an understanding of probability and demonstrate the ability to apply

probability in familiar day-to-day situations.

Collecting, Organizing, and Analyzing Data

- Students will record data on charts or grids given by the teacher using various recording methods drawing pictures, placing stickers;
- Students will conduct an inquiry using appropriate methods;
- Students will organize materials on concrete graphs and pictographs using one-to-one correspondence;
- 4. Students will pose questions about data gathered, for example, why do so many students use backpacks?;
- Students will read and discuss data from graphs:
- 6. Students will compare, sort, and classify concrete objects according to attributes.

Probability

- 1. Students will identify relationships between objects by stating shared attributes
- 2. Students will demonstrate understanding that an event may or may not occur
- 3. Students will use events from meaningful experiences to discuss probability
- 4. Students will generate yes/no questions for a given topic
- 5. Students will collect first-hand data by counting objects, conducting surveys, measuring, and performing simple experiments

Science Curriculum Kindergarten

Life Systems: Living Things

- 1. Students will distinguish between animals and plants
- 2. Students will identify the characteristics animals and plants;
- Students will demonstrate awareness that animals and plants depend on the environment to meet basic needs

Research

- 1. Students will identify the location and function of each sense organ;
- 2. Students will describe the ways in which a favorite animal walks
- 3. Students will identify three common characteristics of humans and a favorite animal;

External Environment

- 1. Students will compare three needs of humans with three needs of a favorite animal;
- Students will compare ways in which humans and other animals use their senses to meet their needs;
- Students will describe the foods they eat:
- 5. Students will identify ways they can remain healthy.

Energy and Control: Energy in Our Lives

- 1. Students will state two uses of energy in daily life;
- 2. Students will state two ways in which the sun helps us live;

- 3. Students will recognize that sun is the principal source of energy used on earth;
- Students will identify food as source of energy for themselves;
- Students will identify everyday uses of energy;

Earth and Space Systems: Daily and Seasonal Cycles

- Students will describe changes that occur to make the four seasons;
- 2. Students will investigate how those changes effect their daily life;
- Students will describe how living things adapt to seasonal changes;
- Students will identify the sun as a source of heat and light;
- Students will compare the different characteristics of the four seasons;

Grade 1

Life Systems: Living Things

- 1. Students will demonstrate an understanding of the basic needs of animals and plants (e.g., the need for food, air, and water);
- 2. Students will investigate the characteristics and needs of animals and plants;
- 3. Students will demonstrate awareness that animals and plants depend on their environment to meet their basic needs, and describe the requirements for good health for humans.

Research

- 1. Students will identify major parts of the human body and describe their functions;
- 2. Students will identify the location and function of each sense organ;
- 3. Students will classify characteristics of animals and plants by using the senses;
- 4. Students will describe the different ways in which animals move;
- 5. Students will identify and describe common characteristics of humans and other animals that they have observed, and identify variations in these characteristics;
- 6. Students will select and use appropriate tools to increase the capacity to observe:
- Students will use appropriate vocabulary in describing their investigations;
- 8. Students will record relevant observations, findings, and measurements.

External Environment

- 1. Students will compare basic needs of humans with needs of other living things;
- Students will compare ways in which humans and other animals use their senses to meet their needs;
- Students will describe ways in which people adapt to the loss or limitation of sensory or physical ability;
- Students will describe a balanced diet;
- 5. Students will identify ways individuals can maintain a healthy environment.

Matter and Materials

- 1. Students will distinguish between objects and materials;
- Students will investigate the properties of materials and make appropriate use of materials when designing and making objects;
- Students will describe the function of specific materials in manufactured objects that they and others use in daily life;

- Students will identify each of the senses and demonstrate understanding of how they help us recognize and use a variety of material;
- 5. Students will identify properties of materials that are important to the purpose and function of the objects that are made from them;
- Students will describe ways in which materials can be changed to alter their appearance, smell, and texture.

Energy and Control: Energy in Our Lives

- 1. Students will demonstrate an understanding of the uses of energy in daily life;
- Students will investigate some common devices and systems that use energy and ways in which these can be controlled;
- Students will describe different uses of energy at home, at school, and in the community, and suggest ways in which energy can be conserved;
- 4. Students will recognize that sun is the principal source of energy used on earth;
- 5. Students will identify food as a source of energy for themselves and other life forms;
- 6. Students will identify everyday uses of energy;
- Students will describe how our senses of touch, hearing, and sight help us to control energyusing devices in the home, school, and community.

Structures and Mechanisms: Everyday Structures

- 1. Students will show awareness that structures have distinctive characteristics;
- 2. Students will design and make structures that meet a specific need;
- Students will demonstrate understanding of the characteristics of different structures and of ways in which they are made;
- 4. Students will explain the function of different structures;
- 5. Students will identify how form and function differ in different structures;
- 6. Students will classify structures in their environment by features and functions;
- Students will identify geometric shapes in ordinary structures;
- Students will describe patterns that are produced by the repetition of specific shapes or motifs
 in differing materials and objects.

Earth and Space Systems: Daily and Seasonal Cycles

- Students will demonstrate an understanding of changes that occur in daily and seasonal
 cycles and of how these changes affect living things;
- Students will investigate changes that occur in a daily cycle and in a seasonal cycle;
- Students will describe how living things, including humans, adapt to and prepare for daily and seasonal changes.
- 4. Students will identify the sun as a source of heat and light;
- Students will compare the different characteristics of the four seasons;
- 6. Students will use units of time related to the earth's cycles;
- Students will describe changes in heat and light from the sun over time.

Music

Kindergarten

1. Valuing Music

Eagle Academy Public Charter School 6/1/01

112

- 1. Enjoy singing, moving to music, and playing instruments alone and with others
- 2. Begin to share positive feedback with others about making music
- 3. Enjoy singing songs and song games

2. Singing

- 1. Utilize the singing voice, as distinct from the speaking voice
- 2. Begin matching pitch in one's own range
- 3. Sing with steady tempo and rhythmic accuracy
- 4. Sing with appropriate expression

3. Instruments

- 1. Play instruments with an awareness of beat, tempo (fast-slow), dynamics (loud-soft), and pitch (high-low)
- 2. Play unpitched rhythm instruments and body percussion sounds (e.g.: clap hands, snap fingers, stomp feet)
- 3. Echo short rhythms

4. Creating

1. Improvise sound patterns and songs with classroom instruments

5. Notation

- 1. Use a simple vocabulary of music terms to describe sounds
- 2. Know that music can be written and read
- 3. Read and write basic rhythms in notation

6. Listening

- 1. Listen with concentrated attention to short selections of a variety of music
- 2. Recognize and describe obvious musical contrasts
- 3. Indicate an aural recognition of high and low pitches
- 4. Identify patterns of simple forms (for example: AB)
- 5. Provide positive feedback to student performers

7. Theory

- 1. Hum the "resting tone" of a piece after hearing, singing, or playing it
- 2. Move appropriately to the beat of a piece

8. History

- 1. Name the fine arts (i.e., art, dance, music, theater)
- 2. Demonstrate an awareness of music as a part of everyday life
- 3. Demonstrate the knowledge that people have made music throughout history

Grade 1

1. Valuing Music

- 1. Realize the importance of music in everyday life
- 2. Feel a sense of respect for music and its creation and performance
- 3. Enjoy using music as a means of personal expression

2. Singing

- 1. Sing a tune alone or with a group using a clear, free tone
- 2. Sing from memory a varied repertoire of folk and composed songs
- 3. Sing with appropriate feeling and musical expression
- Sing a part in a round with rhythm and pitch accuracy while maintaining a steady tempo

- 5. Sing a simple ostinato with a familiar song
- 6. Sing alone or in a group in a healthy manner (for example: good posture, proper breath support, appropriate range)
- 3. Instruments
 - 1. Play short pieces consisting of traditional and nontraditional sounds
 - 2. Play on a melodic instrument an accompaniment to a song
 - 3. Play one's own created piece on a classroom instrument
- 4. Creating
 - 1. Create short melodies
 - Create by singing, clapping or with unpitched percussion instruments simple rhythm patterns
 - 3. Improvise rhythmic movement to various styles of music
- Notation
 - 1. Understand that notation can represent melodic direction and duration
 - 2. Read and write more complex rhythms
- 6. Listening
 - 1. Listen with concentrated attention to longer selections of a variety of music
 - Listen to and recognize repeated and contrasting phrases, slow and fast tempos, double and triple meters, and major and minor modes
 - Indicate aural recognition of high and low pitches by making directional hand movements that follow the pitch of melodic lines
 - 4. Recognize aurally the timbre of basic families
 - 5. Identify the patterns of simple forms (for example: AB, ABA, Binary, Rondo)
 - 6. Provide specific positive feedback to student performers using musical terms
- Theory
 - 1. Hum the "resting tone" at any point in a piece after hearing, singing, playing it
 - 2. Demonstrate ability to keep a steady beat to a song or ostinato
- 8. History
 - 1. Give examples of the fine arts (i.e., art, dance, music, theater)
 - 2. Continue to demonstrate an awareness of music as a part of everyday life
 - 3. Demonstrate the knowledge that music has differed at different times in history
 - 4. Listen to the music of composers from different periods of time

Visual Arts

Kindergarten

- 1. Drawing
 - 1. Students will produce two- and three-dimensional works of art to communicate ideas;
 - Students will identify a variety of art tools, materials, and techniques, and demonstrate understanding of their proper and safe use;
 - 3. Students will describe different kinds of lines;
 - 4. Students will identify the horizon line;
- 2. Design
 - 1. Students will use the elements of design when producing and responding to art;

- 2. Students will identify the elements of design in familiar environments;
- Students will make artistic choices in their work, using at least one of the elements of design: line, color, shape, and texture;
- 4. Students will identify and use the principle of pattern design.

3. Painting

- 1. Students will recognize and name the primary colors of pigment;
- 2. Students will use correctly vocabulary and art terminology, age appropriate;
- Students will observe general subject categories and motifs: landscapes, still life, portraits, shelters, and seasonal.

4. Sculpture

- 1. Students will distinguish between geometric and organic shapes and forms;
- 2. Students will describe the texture of various familiar objects;
- Students will produce two- and three-dimensional works of art that communicate thoughts and feelings;

5. Graphic Design

 Students will identify, in a plan, the subject matter and the tools and materials they will use to produce an artwork;

6. Printmaking

1. Students will identify and examine simple monoprints.

7. Art History and Appreciation

- 1.Students will view artwork from various times and cultures.
- 2. Students will understand that people have visually recorded images of their experiences and ideas.

Visual Arts - Grade 1

1. Drawing

- Draw utilizing a variety of materiáls (pencils, crayon, markers, oil crayons, and chalk), techniques and processes.
- 2. Draw from memory, imagination, or observation.
- 3. Communicate ideas, experiences, and stories through drawing.
- 4. Use materials and tools in a safe and responsible manner.
- 5. Students will recognize and name the primary colors of pigment;
- 6. Students will describe different kinds of lines;
- Students will use correctly vocabulary and art terminology, age appropriate;

2. Design

- 1. Identify and use the elements of design: line, color, shape, texture, form, and space.
- Identify and use the principles of design: pattern, unity, emphasis, balance, variety, proportion, and rhythm.
- Students will identify the elements of design in familiar environments;
- Students will make artistic choices in their work, using at least one of the elements of design specified for this grade;
- 5. Students will identify, in a plan, the subject matter and the tools and materials they will use to produce an art work.

Painting

1. Students will use a variety of non-toxic paints, using a variety of tools: brushes, sponges,

fingers, and found objects.

- 2. Students will communicate ideas, experiences, and stories through painting.
- 3. Students will learn general subject categories and motifs: landscape, still life, portraits, shelters, and seasonal.
- 4. Students will identify a variety of art tools, materials, and techniques, and demonstrate understanding of their proper and safe use.

4. Sculpture

- 1. Students will recognize sculpture as a three-dimensional art form;
- 2. Students will differentiate between sculpture and two-dimensional art;
- 3. Recognize sculpture as a means of expressing ideas, thoughts and feelings;
- Students will produce two- and three-dimensional works of art that communicate thoughts and feelings;
- 5. Students will describe the texture of various familiar objects.

5. Ceramics

- 1. Students will put hand-modeling clay into a composition using simple tools and techniques
- 6. Graphic Design
 - 1. Students will learn that graphics are an art form to communicate an idea.

7. Printmaking

- 1. Students will demonstrate the concept of printmaking by manipulating and designing a variety of materials.
- Students will express individual ideas, thought and feelings through printmaking.

8. Art History and Appreciation

- 1. Students will view artwork from modern and historic times and cultures in relation to history and cultural perspectives.
- Students will understand that people have visually recorded experiences and ideas throughout time.
- 3. Students will learn to value creative work by self, peers and others.

Physical Education

Kindergarten

- 1. Physical Fitness
 - 1. Actively participate in physical fitness exercises and activities.
 - Recognize that physical fitness activities are good for personal well-being and are a component of healthy living.
 - 3. Identify physiological changes in the body during physical activity.
 - 4. Sustain moderate physical activity in appropriate physical fitness games and activities.

2. Movement Skills

- Perform basic locomotor skills such as walking, running, skipping, sliding, hopping, and galloping.
- 2. Perform forward, backward, and sideways movement.
- 3. Identify body parts such as head, eyes, nose, ears, toes, feet, stomach, arms, and back.
- 4. Express body awareness and the body's relationship to space.
- 5. Travel in a large group without bumping into others or falling.
- 6. Travel and maintain balance in a variety of relationships with objects and others.

- 3. Sport Skills, Lifetime Games, and Recreation
 - 1. Recognize that skill development requires practice.
 - 2. Apply motor skills and knowledge of rules as they apply to low organized games.
 - Participate in games, sports, rhythms and outdoor pursuits based on individual interest and capabilities.
 - 4. Participate alone and with others, and look forward to physical education lessons at school and home.
- 4 Personal Values and Social Experiences
 - Demonstrate desirable social characteristics while participating in physical education activities.
 - Show affective cooperation with partners and small groups to accomplish an assigned task or to achieve a goal.
 - 3. Identify feelings that result from participation in physical activities.
 - 4. Participate with self control in directed and non-directed physical activities.
- 5 Safety Skills and Attitudes
 - Show safety and performance skills in locomotor, balance, manipulative, and coordination activities.
 - 2. State guidelines and behaviors for the safe use of equipment and space available.
 - 3. Show consideration of others in physical activity settings because of safety.

First Grade Physical Education

- 1. Physical Fitness
 - 1. Actively participate in appropriate physical fitness exercises and activities.
 - 2. Demonstrate an appropriate development of strength, endurance, flexibility and cardio-vascular endurance in physical fitness activities.
 - Know that physical fitness is a component of hearthful living, and demonstrate an
 efficiency to maximize physical fitness capacities through physical education activities.
 - 4. Identify the physiological changes that occur in the body during and after physical fitness activities.
 - 5. Sustain moderate physical activity in appropriate physical fitness games and activities.
- 2. Movement Skills
 - Perform basic locomotor skills such as walking, running, skipping, hopping, sliding, and galloping.
 - 2. Travel, changing speed and direction in response to rhythms and activities.
 - 3. Chase, flee, and dodge to avoid or catch others in activities.
 - 4. Perform basic balance and coordination skills in activities.
 - 5. Demonstrate body awareness and the body's relationship to space with one's own body.
 - 6. Identify major body parts such as head, eyes, nose, ears, toes, feet, stomach, arms and back in movement activities.
 - Demonstrate an ability in the fundamentals of throwing, catching, striking, kicking, and bouncing.
- 3 Sport Skills, Lifetime Games, and Recreation
 - Participate in a wide variety of appropriate activities that involve locomotion, nonlocomotion, and the manipulation of various objects in a variety of skills.
 - Participate in activities that are appropriate to enhance one's abilities in sport skills,

lifetime games and recreational activities.

- 3. Perform in activities with a partner, small groups, whole classes and individually that promote all levels of participation in sport skills, lifetime games, and recreation.
- 4 Personal values and Social Experiences
 - 1. Recognize that physical education as a component of healthy living.
 - 2. Identify appropriate behaviors for participating with others in physical activity.
 - 3. Identify changes in one's body during physical activity.
 - 4. Accept the feelings resulting from challenges, successes, and failures in physical activity.
 - 5. Appreciate the benefits that accompany cooperation and sharing in physical activities.
- 5 Safety Skills and Attitudes
 - 1. Promote safety while participating in physical activity.
 - 2. State and identify reasons for safe and controlled movements.
 - 3. Promote safety through proper care of equipment and space available.
 - 4. Promote fair play and safe conduct in a positive sportsmanship manner.

APPENDIX B: Board Biographies

PAUL E. BALDASSARI

PROFILE

I bring together formal academic and corporate training in Economics, Finance and Law with business development and investment experience. My experience in applying this formal training has afforded me insights into how to best bring value to my clients in the world of investing.

PROFESSIONAL EXPERIENCE

SunTrust Securities Inc., Washington, D.C. (January 2000 - Present) Financial Advisor:

- Responsible for managing over 20 million dollars in assets under management.
- Provide cash management and corporate retirement advice to corporations with revenues ranging from one million to 50 million dollars.
- Maximize revenues and profits by building strategic client and business partner relationships.
- Effectively profile customer needs and execute highly customized solutions using the Affluent Strategy model to meet those needs.
- Provide counsel to business owners for estate, succession and retirement planning.
- Manage restricted stock transactions under SEC Rule 144 for publicly traded company.

Prudential Securities Inc., Washington, D.C. (October 1998 - December 2000) Financial Advisor;

- Responsible for generating and managing over 2 million dollars in assets under management within one year.
- Provide cash management and corporate retirement advice to corporations with revenues ranging from one million to 20-million dollars.
- · Guided organizations through the set up of operational infrastructure.
- Conceptualize, plan, organize and present financial seminars.
- Providing financial advice to individual investors through one-on one consultative relationships personally developed and nurtured.
- Providing counsel to clients to satisfy current financial needs and future investment goals.
- Building and maintaining long-term client relationships.
- Monitoring total investment programs and making changes as needs and goals
 evolve.

SoftTEACH Corporation, Fairfax, VA (September 1996 - September 1998)

<u>Director of Business Development</u>, Directed business operations at SoftTEACH, utilizing strong leadership, finance, marketing and roaming management abilities.

- · Established strategic alliances to diversify company's technical offerings.
- · Established and implemented financial controls.
- Provided financial management oversight.
- Performed cash management and financial analysis.
- · Initiated revenues, sales & budget forecasting.
- Negotiated corporate benefit package including health and retirement.
- Secured/negotiated firm's first private sector contract.
- Responsible for proposal development for federal and private sector clients.
- Negotiated all vendor relationships.
- Negotiated terms and conditions for all federal and commercial subcontracts.
- Developed, managed, and implemented marketing programs and created seminars using various media and extensive contact data management.

Baldassari Enterprises, Trenton, N.J. (1995 - Present)

<u>Consultant</u>: Provide advice to \$6 million dollar multi-discipline food-service, real estate management family enterprise. Develop wholesale and retail marketing strategies. Provide innovative and creative ways of remaining competitive in an ever increasing competitive industry. Address various finance, leasing, and cost control issues as well as revenue and sales forecasting. Address cash management issues.

LICENSES

Series 7, 63, 65

EDUCATION

Columbus School of Law, The Catholic University of America, Washington, D.C. Juris Doctor Program (1995-96)

· Moot Court Associate

Bachelor of Arts in Finance and Economics, 1995
Minor in Philosophy
The Catholic University of America, Washington, D.C.

Universita di Lorenzo di Medici, Firenze, Italia Studied Art History for three months

Honors:

Recipient of the Wall Street Journal Award

Member of the National Honor Society Pi Gamma Mu

Dean's List

MULTILINGUAL

Fluent Italian, Spanish & English

PROFESSIONAL

Treasurer: Order Sons of Italy, Washington, D.C.

MEMBERSHIPS Member: Fairfax Chamber of Commerce
Member: Washington Executive Association

President for the New Jersey Region of the Ambassadors Club at CUA President of Economics and Business Club at Catholic University of America

INTERESTS

Volunteer, Travel, Tennis, Golf, Racquetball, Skiing, Theater, Piano

DAVENE B. McCARTHY-WHITE, MPH, NNP, RN

SELECTED PAST PROFESSIONAL ACCOMPLISHMENTS: (continued)

Provided guidance, teaching and physical assessment skills to parents, so to assume adequate management of the infant after discharge.

Developed in-house program to educate parents of infants having special care requirements so to assume appropriate family care.

Developed neonatal resuscitation operational guidelines for perinatal unit and Neonatal Intensive Care Unit.

SELECTED EXECUTIVE MEMBERSHIP:

Chairperson, Community Pediatrics Committee of the Department of Pediatrics and Child Health, Howard University Hospital, 1994 - Present

NIH/DC Initiative to Reduce Infant Mortality Steering Committee, 1994-Present

Chairperson, High Risk Infant Reunion Sub-committee of the Newborn Committee of the Department of Pediatrics and Child Health, 1984-Present

Advisory Board, National Association for Perinatal Addiction, Research and Education (NAPARE), Chicago, II, 1988- Present

Advisory Board, National Information Clearinghouse for Infants with Disabilities and Lifethreatening Conditions, Bethesda, MD, 1991-Present

Advisory Board, Edward C. Mazique Parent Child Resource Center, Washington, DC, 1990-Present

Advisory Board, Child Welfare League of America, Infant Focus Group, Washington, DC, 1991-Present

Reviewer, Center for Substance Abuse Prevention (CSAP), Prenatal, Postpartum Substance Abusers and their Infants, Grant Review Committee of the US Department of Public Health Service, Rockville, MD, 1989-Present

Advisory Board, Infant Care Technical Expert Group, National Perinatal Addiction Resource Center, Chicago, IL, 1991- Present

OTHER MEMBERSHIPS AND AFFILIATIONS:

HUH Perinatal Committee, 1994- Present

Pediatric and Family AIDS Advisory Committee District of Columbia Commission of Public Health, 1994-1995

National Association of Neonatal Nurse Practitioners, Clinicians and Specialists

Coordinating Committee to Prevent and Reduce Infant Mortality, Office of Maternal and Child Health, District of Columbia Government

Planning Committee, representing Howard University Hospital, for the purpose of applying for funds to reduce Infant Mortality in the District of Columbia, through the Healthy Start initiative

EDUCATION:

MPH Johns Hopkins University, School of Hygiene and Public Health, May, 2000

NNP Georgetown University, School of Nursing, June, 1980

RN Cook County School of Nursing, August, 1971

Certification: Neonatal Nurse Practitioner, Georgetown University, June 1980

PROFESSIONAL EXPERIENCE:

June 1989 - Present Pediatric Clinical Instr

Pediatric Clinical Instructor, Howard University

Hospital College of Medicine

June 1987 - Present Neonatal Technical Coordinator, Department of

Pediatrics and Child Health, Howard University Hospital

January 1982 - May 1987 Neonatal Nurse Clinician, Department of Nursing for

Women and Children, Howard University Hospital

October, 1976 - December 1981 Clinical Nurse II, Neonatal Unit, Division of Nursing,

Howard University Hospital

PRESENT PROFESSIONAL ACCOMPLISHMENTS:

Project Director

HUH CARES Programs (Manages epidemiologic and other data-gathering activities)

DC Local Grant Funds

Ryan White Title I

Ryan White Title II

Ryan White Title IV

Pediatric AIDS Spectrum of Disease Project (Manages epidemiologic and pediatric

HIV/AIDS data collection and analysis for this CDC-funded surveillance

program)

ROSE Program

Boarder Baby Program

Kinship Care POSSAE (Promoting Optimal Solutions to Substance Abuse and Exposure), 1990-

Present

SELECTED PAST PROFESSIONAL ACCOMPLISHMENTS:

Developed and coordinated the Operational Guidelines for the Division of Neonatology, Outpatient Comprehensive Chronic Care Services, formerly the Pediatric Infection Diseases Service, October, 1989 - Present.

Developed and coordinated the Operational Guidelines for the Division of Neonatology, Inpatient and Outpatient Apnea Monitoring Program.

Coordinated health care team and parent conferences to insure continuity of parental understanding of neonatal care.

"The Church's Role and Responsibility in Teenage Pregnancy," Presentation, Greater Mt. Zion Baptist Church, Washington, D.C. 1985

"Why Do We Do Infant Stimulation" Newborn Nursery Psycho-Social Rounds, Howard University Hospital, 1984

"Developmental, Baby Kit-Manual for Premature and High-Risk Infants" with E.T. Molnar and R.J. Clark, Adolescent-Infant Development Program, Howard University Hospital, 1984

"How and Why African American People Came to North America." Anacostia Neighborhood Museum, Smithsonian Institution, Department of Education, Washington, D.C. 1979

EDUCATION

- M.A., Special Education and Early Childhood Education, George Washington University, 1983
- B.A., Early Childhood Education and Human Development, Howard University, 1974

INDIVIDUAL PERFORMANCE SKILLS

- Assessment
- Case Management
- Public Relations
- · Conducting Workshops
- Child Advocacy

Cassandra S. Pinkney

WORK HISTORY

- Early Childhood Special Education Coordinator, District of Columbia Public Schools:
 The Early Special Education Partnership 1999 to Present
- Program Director, The A+ Asthma Study at Howard University / John Hopkins Hospitals, Washington D.C. 1998 to 1999
- Infant Development Specialist, Pride in Parenting, Howard University, Washington, DC 1995 to 1998
- Education Advocate / Consultant, Educational Support Systems, Washington, DC 1986 to Present
- Child Development Specialist, Adolescent Infant Development Program, Howard University Hospital, 1983 to 1986
- Infant Specialist, IMPACT Early Intervention Program for Down Syndrome Infants, D.C. Parent Child Center 1982 to 1983
- Education Coordinator, D.C. Parent Child Center, 1981 to 1982
- Preschool Teacher, District of Columbia Public Schools, 1976 to 1979

SPECIALIZED TRAINING

- Infant Stimulation: Comprehensive Course of Study in Infant and Child Growth, Developmental and Enhancement, (Parts 1-4, 1984 to 1989).
- Brazelton Neonatal Assessment Scales, 1984

PROFESSIONAL PUBLICATIONS AND PRESENTATIONS

"How to Address the Educational Needs of DHS/YSA Youth in Sheltercare"
Training Series conducted with Nancy Opalack and Roberta Clark, Education Support
Systems, 1988

"The Plight of the Pregnant Adolescent Under the Age of 16: Issues and Implications" Presentation, Parenting Symposium, Philadelphia, PA 1986

"Adolescent, Infant Development: A Family-Centered Approach to working with Teen Parents and Their High Risk Infants," Presentation, Symposium on the future of Parenting, Chicago, 1985

Positioning Problems in the Intensive Care nursery," Workshop, NICU Nursing Staff, Howard University Hospital, 1985

"The Adolescent – Infant Developmental program: providing Services to Pregnant Adolescents and their Infants," Discussion on the Cross Talk, EDCU Radio Station, 1985

WILLIAM G. PROCTOR, JR.



WORK SPECIALIZATION

Construction, Project and Program Management

Vocational Training and Development (Electrical and Related Trades)

Licensed Journeyman Electrician

· Project Development

PROFESSIONAL EXPERIENCE

April 1995 - Present

Construction Management/Maintenance Analyst

Arco Management of Washington, D.C.

Construction Management

Supervise/perform the complete exterior and interior inspections of all properties in inventory. Document all deficiencies observed through photos and written reports. Upon completion of inspections, provide recommendations for the HUD required Management Plan. Prepare comprehensive/aggressive plan for repairs to abate all hazardous, health and life safety deficiencies. Develop scopes of work, prepare drawings, specifications and cost estimates for small renovation projects. Conduct interviews of the low bidder and assess their cababilities. Prepare procurement documents for review and approval of the Contracting Officer, Senior V.P. or President of the company. Manage and monitor all phases of the construction, demolition, renovations and new construction. Conduct pre-construction and monthly progress meetings. Evaluate contractor performance and review certified payrolls. Prepare HUD-9519 inspection reports. Give recommendations on administrative actions such as Request for Changes, Time Extensions, Delay. Claims, Stop Work Orders and Cure Notices. Conduct progress meetings with Contractors, A/E firms and HUD representatives. Perform regular inspections to ensure all work complies with plans, specifications and building codes and completion schedule. Review all plans and specifications prepared by A/E consulting firms. Conduct survey and prepare the Comprehensive Needs Assessment and Property Improvement Plan to address findings in Physical Inspection Report HUD-form 9822. Stay knowledgeable of all Local and BOCA building codes, NFPA, ADA, UFAS, NFPA, ANSI and EPA requirements.

Maintenance Analyst

Ensure established maintenance procedures and policies are implemented and adhered to. Prepare preventative maintenance plan and schedule. Make recommendations on hiring and re-engineering of all maintenance-persons, engineers, electricians, grounds persons and custodial personnel. Monitor and evaluate performance of staff. Routinely inspect the grounds, building and equipment and determine what repairs and maintenance are needed. Give recommendations on purchases of major equipment and tools as required. Hire all maintenance staff. Conduct safety meetings.

May 1999- Present

Multi-unit Property Inspector

Part-time

MTB Group, Dallas, Texas

Conduct comprhensive physical property inspections using a handheld computer, (DCD) Data Collection Device. Transmit the data to HUD and MTB Corporate offices via the Internet upon completion of the inspection. Provide and submit a written report of

all life threatening, safety and health deficiencies to the Property Manager upon completion of inspection. The inspections are performed in accordance with HUD guidelines and protocal.

July 1991 - April 1996

Supervisory Project Manager, Project Manager

Facilities Management Division, Capital Improvements/Construction Services

District of Columbia Public Schools

Supervised all Project and Construction Managers for school capital projects in the construction phase to include comprehensive electrical modernizations, complete mechanical upgrades and boiler and chiller replacements and air-conditioning; roof replacements, site and athletic field improvements, and building and room renovations. Responsible for the successful construction of quality projects ensuring that projects are constructed in accordance with contract specifications, budget limitations and construction time lines. Assisted with the preparation of contract bid documents. Supervised a staff of project managers and inspectors with responsibility for all trades and construction contracts valued at as much as \$40 million. Prior to promotion to Supervisory Project Manager, served as project manager for electrical projects.

June 1989 - June 1991

Supervisory Civil Engineer

Design Engineering Construction Administration, Department of Public Works

Government of the District of Columbia

Served as Section Chief in the construction evaluation branch. Provided technical direction and administration of all assigned project activities and site supervision for seven inspectors. Interpreted contract requirements, resolved contract disputes and made appropriate decision to keep contracts moving. Prepared correspondence for signature of Division Chief to Contractors and kept Division Chief apprised of status of all construction projects through comprehensive status/progress reports.

Oct. 1985 - Sept. 1989

Foreman

Singleton Electric Co., Gaithersburg, Maryland

Supervised journeymen and instructed apprentice electricians. Provided all materials, tools and information required to insure a proper installation. Prepared layout work from drawings, incorporated existing conduit with new in the rehab of power, fire alarm, data, telephone, telephone, security, lighting and under floor duct systems. Incorporated all change orders and supplements into work schedule. Coordinated with all trades, met with Federal Government Project Managers, Inspectors and Historical Preservationists. Prepared and submitted required reports, inspected all phases of installation, and maintain productive communication throughout course of project.

Sept. 1990 - 1996

Electrical Instructor

(Part-Time)

International Brotherhood Of Electrical Workers, L.U. # 26

Washington, D.C.

Instructed NJATC approved course materials. Taught trade math, algebra, trigonometry and geometry. AC/DC theory, OHMS law, load calculations, code, pipe bending, material and hand tool identification and usage. Provide instruction on work place safety proper use of power tools, ladders, scaffolds, chemicals, and hazardous materials. Demonstrate the use of testing equipment.

EDUCATION, CERTIFICATION AND ASSOCIATIONS

- 1999- HUD Certified Inspector- REAC(Real Estate Assessment Center)
- 1991-1994 University of Tennessee Vocational Training Instructor Certificate
- 1980-1985 Prince Georges Community College Course work, Business Administration (sem.45 hrs.)
- 1982 Howard University School of Business Administration Business Management Certificate
- 1972-1976 IBEW Local 26 Electrical Apprenticeship Program Certificate
- 1976. D.C. Licensed Journeyman Electrician

REFERENCES AVAILABLE UPON REQUEST

CORPORATE RESUME

COMPANY: THE HSC FOUNDATION	
Name: Margaret Fisk Mastal	Position: Director Research and Evaluation
DEPARTMENT: RESEARCH AND EVALUATION	Hire Date: February 3, 1998

PREVIOUS JOB EXPERIENCE (relevant to current position) Resume attached INCLUDE NAME OF COMPANY, DUTIES AND RESPONSIBILITIES:

The HSC Foundation (2001-present)

 Director Research and Evaluation – developed and conducted studies to monitor the quality and outcomes of care coordination activities for children and youth with special needs.

Health Services for Children with Special Needs (1998-2001)

- Chief Operating Officer (1999-present)
- Director Care Coordination managed the people, programs and budget of the Care Management departments of HSCSN and the Hospital for Sick Children.

Kaiser Permanente (1990-1998)

- Managed the daily operations needed to provide primary health care for 53,000 members and surgical specialty care for 150,000 members;
- Managed the Quality Assurance/Quality Improvement program across the Northern Virginia service area;
- Created and implemented programs to more effectively case manage the health care of high-risk populations;
- Served on the regional Bioethics, Credentialing and Quality Improvement committees;
- Served on teams developing the electronic medical record.

Washington Hospital Center (1984-1989)

- Managed the people, programs and budget for professional nurses' education, research and marketing programs;
- Served on the hospital and corporate strategic planning teams;
- Held joint university-hospital faculty position in Nursing Administration;
- Established and chaired the Nursing Quality Assurance Committee.

National Hospital for Orthopaedics and Rehabilitation (1980-1984)

- Developed and managed a new hospital Outpatient Department;
- Established the outpatient QA program which received JCAHO commendation.

CONTINUING EDUCATION COURSES, SEMINARS, WORKSHOPS, ETC (relevant to current position)

1992-2001 Presented at and participated in the Annual Conferences of Kaiser Permanente, the American Academy of Ambulatory Care Nursing and the American Nurses Association on diverse subjects: healthcare management, diverse clinical topics, informatics, research and professional issues.

EDUCATION; LICENSE AND CERTIFICATION INFORMATION:

PhD in Public Policy - Focus: Executive Leadership and Management in Health Care Organizations, George Mason University, Fairfax, VA

Master of Science in Nursing - Long-Term Care and Administration, George Mason University, Fairfax, VA Bachelor of Science in Nursing University of Nebraska, Omaha, NE

Graduate Nurse St. Vincent's Hospital School of Nursing, NYC, NY

Licensure: Registered Nurse in DC, MD, VA, NY, NJ

OTHER SKILLS, ACCOMPLISHMENTS, SPECIAL ACTIVITIES (INCLUDE COMPUTER KNOWLEDGE):

Commission on Nursing (1988) Appointed by Otis Bowen, MD, Secretary of DHHS

American Nurses Assn. - Steering Committees: Databases to Support Clinical Practice and Nursing Quality Indicators, Advisory Committee on Nursing Quality Indicators in Community-based Practice

American Academy of Ambulatory Care Nurses - President, President Elect, Board of Directors, Chair Research Committee

Computer literate in Word Perfect, Word, Excel, Lotus, SPSS, SAS

EMPLOYEE'SIGNATURE

DAT

Shonn M. Gilkes Parent of Child with Special Needs

Board Member of Eagle Academy Public Charter School Washington, DC

PERSONAL: Born and raised in the Washington, DC area. Graduate of Paul Lawrence Dunbar High School. Wife of Kenwyn Gilkes; mother of Kyra. Bible Principles Teacher at the Save the Seed Ministries, Waldorf, MD, to 3-7 year-old children. Fervent believer of character education for children and adults.

PROFESSIONAL: After 13 years in the Washington, DC area's hotel industry, I am currently working with the Greater Milwaukee Convention and Visitors Bureau to educate, motivate and stimulate associations and organizations to convene in Milwaukee through letter campaigns, direct mailers, telemarketing, and event hosting. I participate in the multicultural development of the city, by researching and developing relationships with multicultural organizations, i.e. Native Americans, African American, Asian Americans and more. As a satellite liaison to over 200 Milwaukee businesses, I provide contacts, information and business opportunities. I am currently creating an account management training kit and guidelines for Convention Sales and Services department.

MARY B. TIERNEY, M.D.

PROFESSIONAL EXPERIENCE

American Public Health Association Washington, DC 2000-Present

Director, Medicine & Public Health Initiative

 Responsible for providing overall direction for the Initiative including policy development, working with the members of the National Committee and developing continuing funding streams for the Initiative

DC Health and Hospitals Public Benefit Corporation Washington, DC 1999-2000

Chair, Pediatrics

- Responsible for quality of care provided by The Department of Pediatrics
- Administrative responsibilities including a budget of \$3,000,000.00
- Development and implementation of special projects including the health and behavioral health services for the poster children of The District of Columbia
- Teaching medical students and residents
- Patient care

Health Services for Children with Special Needs, Inc. Washington, DC 11994-1999

Medical Director

- Responsible for the development and coordination of comprehensive medical operational requirements of appropriate agencies including HCFA and the Commission on Health Care Finance, D.C. Department of Health
- Monitoring of ongoing medical activities inclusive of providing, planning, and coordination for medical services;
- Coordinating and providing guidance and supervision in the development of protocols and procedures pertinent to medical operations;
- Coordinating, arranging, and overseeing credentialing of physicians and other health care providers
- Supervision of Provider Affairs, Care Management and Quality Management Departments

Government of the District of Columbia

1990-April 1994

Commission of Public Health Washington, DC

Chief, Office of Medical Affairs for Social Services

- Responsible for overall health care provided to developmentally disabled residents of Forest Haven, detained and committed youth who are residents of institutional facilities
- Developed a quality assurance program, budget and accountability system for this new office.

Children's National Medical Center Washington, DC July 1989-PRESENT

Physician

· Patient care.

Maryland Health Physicians, Inc. Chesapeake Health Plan Baltimore, MD 1983-1989

Associate Medical Director

Responsible for administration and patient care.

· Implementation of a quality assurance and utilization review plan

- Assisted in obtaining and managing a grant from the Robert Wood Johnson Foundation entitled, "A Program for Prepaid Managed Health Care," for Medicaid Beneficiaries.
- · Served as liaison between the health plan, Federal, State and Local officials
- Provided physician input for up-dating the health plan's Management Information System
- Developed management capabilities for an individual Practice Association Model Health Plan in Annapolis, MD

Andrulis Research Corporation Bethesda, MD 1982-1983

Principal Researcher

 Responsible for the development of a questionnaire to assess the psychological effects of hospitalization on children and adolescents

Children's Defense Fund Washington, DC 1982-1983

Research Consultant/Advocate

- Responsible for the research and survey of 50 states and the District of Columbia on the
 effect of Medicaid and the Maternal and Child Health Services Block Grant cuts made
 from 1981-1983.
- Successfully represented the Children's Defense Fund to the U.S. Congress on funding for the Maternal and Child Health Services Block Grant.

American Academy of Pediatrics Washington, DC 5/1981-12/1981

Consultant

- · Consulted on issues concerning third-party reimbursement, particularly Medicaid.
- Authored testimony for Academy members opposing cuts in funding of Medicaid.

Health Care Financing Administration Office of Child Health Department of Health and Human Services Washington, DC 1979-1981

Director

- Directed the EPSDT Program for 10 million Medicaid-eligible children and young adults in the United States
- Provided direction and leadership for the program including quality and financing issues
- Responsible for the development of and advocation of CHAP (Child Health Assurance Program) legislation.

Department of Health and Human Services Washington, DC 1978-1979

Special Assistant to the Medical Director

 Responsible for the development of policies for the Medicaid program to ensure increased access to high quality care for children eligible for this program.

Bureau of Quality Assurance Division of Peer Review, DHEW Washington, DC 1975-1978

Staff

 Responsible for the development of quality assurance standards for ambulatory care and ancillary services.

United States House of Representatives Washington, DC 1971-1972

Legislative Assistant to the Honorable William R. Roy

• Authored the Emergency Services Act of 1973.

EDUCATION

MD

University of Minnesota

1970

Minneapolis, MN

BA

Marquette University

Milwaukee, WS

1966

Residency

Residency

Columbia-Presbyterian Hospital

New York, NY

1972-1974

Children's National Medical Center

1970-1971

Washington, DC

HONORS AND ACTIVITIES

American Academy of Pediatrics

Board Certified Pediatrician

Who's Who in American Women

Associate Clinical Professor of Child Health and Development, George Washington University School of Medicine

Commission on Social Sciences Award for Outstanding Services for the Citizens of the District of Columbia, 1990

Life Time Achievement Award, American Academy of Pediatrics

HOSPITAL PRIVILEGES

July 1989-Present Children's National Medical Center Washington, DC

September 2000-Present DC General Hospital Washington, DC

PUBLICATIONS

Hutchins, V., Tierney, M.B. (1982). Healthy Pre-schoolers through Community Action. <u>National Committee for Prevention of Child Abuse</u>. Washington, DC LaAsmar, J., Tierney, M.B. (1986). Symposium - Data in a Capitated Environment. Chesapeake Health Plan, Inc., Annual Supplement.

Tierney, M.B. (1979). Ancillary Services Review. <u>Blood Supplement</u>.

Tierney, M.B. (1983). <u>Children and Federal Health Care Cuts</u>. Washington, DC: Children's Defense Fund.

Tierney, M. B. (1986). Symposium - data in a Capitated Environment. <u>Health Care Financing Review Annual Supplement</u>. Chesapeake Health Plan, Inc.

Editor and contributing author for:

Tierney, M and Mastal, M. (August 1999). <u>Journal of the International Nurses</u>
<u>Association</u> (Supplement/Conference), Coordination of Care for Child with Special Needs.

Department of Health, Education and Welfare (1980). <u>A Guide to Adolescent Health Care - EPSDT. (DHEW Publication HCFA-80-0100</u>). Washington, DC: U.S. Government Printing Office.

Department of Health and Human Services - HCFA and Department of Education (1980). <u>EPSDT - A Guide for Educational Programs</u>. (DHHS Publication No. 0-312-883). Washington, DC. U.S. Government Printing Office.

CURRICULUM VITAE EULAR ROBINSON

EDUCATION

1969 - 1971

Howard University

Washington, D.C.

Degree: Master of Social Work

1959 -- 1963

Howard University

Washington, D.C.

Degree: Bachelor of Arts

Sociology

1958 - 1959

Montgomery Junior College

Takoma Park, MD

HONORS AND AWARDS

Certificate of Award for Outstanding Service - Capital Head Start, August 1983, 1984

Outstanding Job Performance - March 1984, 1989 - 2000

Certification of Appreciation For Outstanding and Dedicated Service 1981

PROFESSIONAL MEMBERSHIP

1987 - Present

National Association of Sociál Workers

1989 - Present

Greater Washington Christian Education Association

VOLUNTEER AND COMMUNITY SERVICE

1991 - 1992

Board Member

Comer Project

D.C. Public School

1990 - Present

Director of Christian Education

Sunday School Teacher

Upper Room Baptist Church

1989 - Present

Board Member

Interagency Coordinating Council

1985 - 1990

Superintendent of Sunday School

Upper Room Baptist Church

1980 -- 1984

Youth Director

Upper Room Baptist Church

1976 - 1989

Mental Health Consultant to Capital Head Start

WORK EXPERIENCE

1987 - Present

Clinical Administrator

Department of Mental Health

Community Services

Therapeutic Nursery Branch

Washington, D.C.

1983 -- 1987

Acting Program Manager

Department of Human Services

Mental Health Services Administration

South Community Health Center

Washington, D.C.

1976 -- 1983

Director of Therapeutic Nursery

Department of Human Services

Mental Health Services Administration

Washington, D.C.

1972 - 1973

Acting Director of Social Worker

For Shaw Community Health Center

Department of Public Health

Washington, D.C.

1971 -- 1972

Social Worker

Department of Public Health

Washington, D.C.

APPENDIX C:

Board Documents

GOVERNMENT OF THE DISTRICT OF COLUMBIA

DEPARTMENT OF CONSUMER AND REGULATORY AFFAIRS



CERTIFICATE

THIS IS TO CERTIFY that all applicable provisions of the District of Columbia NonProfit Corporation Act have been complied with and accordingly, this CERTIFICATE OF INCORPORATION is hereby issued to:

EAGLE ACADEMY PUBLIC CHARTER SCHOOL

IN WITNESS WHEREOF I have hereunto set my hand and caused the seal of this office to be affixed as of the 1st day of June, 2001.

David Clark Acting Director

Winnie R. Huston Administrator Business Regulation Administration

Maxine M. Hinson Act. Assistant Superintendent of Corporations Corporations Division

nthony A. Williams Mayor

Bylaws of Eagle Academy Public Charter School

Article I.

General Provisions

Section 1.01 Charter. The Corporation shall be operated in a manner consistent with the Charter granted to the Corporation pursuant to D.C. Code § 31-2851 governing public charter schools.

Section 1.02 Registered Office. The Corporation shall maintain a registered office within the District of Columbia at such place as the Board of Trustees may designate.

Section 1.03 Other Offices. The Corporation may maintain additional offices within or outside of the District of Columbia at such other places as the Board of Trustees may designate.

Article II.

Board of Trustees

Section 2.01 Power of Board. The Board of Trustees shall manage the affairs of the Corporation in conformance with law, the Articles of Incorporation, the Corporation's Charter and these Bylaws.

Section 2.02 Number of Trustees. The Board of Trustees of the Corporation shall consist of no fewer than seven and no more than fifteen persons. At least half of the Trustees must reside in the District of Columbia. Upon the Corporation's commencement of operations as a public charter school, the Board of Trustees shall include two parent/guardian representatives with a child properly enrolled at the school. The President shall nominate candidates for such parent/guardian representatives after consultation with parents and guardians who have children properly enrolled in the school.

Section 2.03 Election and Term of Trustees. The First Board of Trustees shall consist of those persons named in the Articles of Incorporation, other acting Trustees, plus the parent/guardian representatives elected by the remaining Trustees. All Trustees shall hold office until the first annual election of Trustees, each Trustee to hold office for a term of three years until the next annual meeting of the Trustees and until his or her successor has been elected and qualified. Trustees may be re-elected to one successive three-year term and may serve simultaneously as one or more officers. No decrease in the number of Trustees—hall have the effect of shortening the term of any incumbent Trustee.

Section 2.04 Chair. The Board of Trustees may elect a Chair, whose duty it will be to reside at all meetings of the Board.

Section 2.05 Vacancies. Any vacancy occurring in the Board of Trustees and any Trusteeship created through an increase in the number of Trustees may be filled by the affirmative vote of a majority of the Trustees then in office though less than a quorum of the Board. A Trustee elected to fill a vacancy shall be elected for the unexpired term of his or her predecessor in office and until his or her successor is elected and qualified.

Section 2.06 Removal. An elected Trustee may be removed with or without cause at any time by action of the Board, provided that such action is taken at a meeting of the Board called expressly for that purpose.

Section 2.07 Resignations. Except as otherwise required by law, any Trustee of the Corporation may resign at any time by giving written notice to the Chair of the Board or to the President or the Secretary of the Corporation. Such resignation shall take effect at the time specified therein, or if not specified, at the time such resignation is submitted. A parent/guardian representative serving as a Trustee shall be deemed to have resigned as a Trustee if such parent/guardian representative ceases to have a child properly enrolled at the school. A Trustee who fails without cause to attend three consecutive meetings of the Board of Trustees shall be deemed to have resigned as a Trustee.

Section 2.08 Meetings of the Board. Regular meetings of the Board of Trustees may be held without notice at such time and place as the Board of Trustees may determine. In addition, any two Trustees or the President may call a special meeting of the Board of Trustees. Special meetings of the Board may be held at such place within or outside of the District of Columbia, and upon such notice, as may be prescribed by resolution of the Board of Trustees. Except as otherwise specified in these Bylaws, the notice of a meeting of the Board need not specify the purpose of the meeting. Any Trustee may waive notice of a meeting by written waiver. A Trustee's attendance at any meeting shall constitute waiver of notice of such meeting, except attendance for the sole purpose of objecting to the transaction of business because the meeting is not lawfully called or convened.

Section 2.09 Quorum and Action by the Board. Unless a greater proportion is required by law, a majority of the number of Trustees then in office shall constitute a quorum for the transaction of business. Except as otherwise provided by law or the Articles of Incorporation or these Bylaws, the act of a majority of the Trustees present at a meeting at which a quorum is present shall be the act of the Board.

Section 2.10 Meetings by Conference Telephone. Any or all Trustees may participate in a meeting of the Board or a committee of the Board by means of conference telephone or by any means of communications by which all persons participating in the meeting are able to hear one another, and such participation shall constitute presence in erson at the meeting.

Section 2.11 Action by Unanimous Consent. Any action required or permitted to be ken by the Board or any committee may be taken without a meeting if all Trustees consent in writing to the adoption of a resolution authorizing the action, and such consents are filed with the minutes of proceedings of the Board or committee.

Article III. Committees

Section 3.01 Board Committees. The Board of Trustees, by resolution adopted by a majority of the Trustees in office, may appoint one or more committees, each of which shall consist of two or more Trustees, which committees shall have and exercise such authority of the Board of Trustees as may be specified in the resolution.

Section 3.02 Advisory Committees. The Board of Trustees may also elect or appoint such advisory committees (which may include individuals who are not Trustees) as the Board may deem appropriate.

Article IV.

Officers. Employees and Agents

Section 4.01 Officers. The Board of Trustees shall elect a President, a Secretary and a Treasurer, and may elect one or more Vice Presidents and such other officers and assistant ficers as it may deem necessary. Any two or more offices may be held by the same person except the offices of President and Secretary.

Section 4.02 Term of Office and Removal. Each officer shall hold office for a term of one year and until his or her successor has been elected or appointed and qualified. The Board of Trustees may remove any officer whenever in its judgment the best interest of the Corporation will be served thereby; provided, however, that removal of an officer shall be without prejudice to such officer's contract rights, if any. The election of an officer shall not of itself create contract rights.

Section 4.03 Powers and Duties of Officers. Subject to the control of the Board of Trustees, all officers shall have such authority and perform such duties in the management of the property and affairs of the Corporation as may be provided in these Bylaws or by resolution of the Board and, to the extent not so provided, as generally pertain to their respective offices.

Section 4.04 President. The President shall preside when present at all meetings of the Board of Trustees, if no Chair of the Board is elected.

Section 4.05 Treasurer. The Treasurer shall be the chief financial officer and chief accounting officer of the Corporation and, subject to the direction and control of the Board of rustees, shall have general charge of the financial affairs of the Corporation. The Treasurer shall keep full and accurate books of account, shall maintain custody of all funds.

securities and valuable documents of the Corporation, and shall prepare or oversee all "ings required by the Internal Revenue Service and any other governmental agency. The reasurer shall present a report on the financial condition and affairs of the Corporation at each meeting of the Board of Trustees.

Section 4.06 Secretary. The Secretary shall record and maintain records of all proceedings of the Trustees in books kept for that purpose and shall give such notices of meetings of Trustees as are required by the Charter, these Bylaws or by law. In the absence of the Secretary from any meeting of Trustees, the person presiding at the meeting shall designate another person present to perform the duties of the Secretary.

Section 4.07 Employees and Agents. The Board of Trustees may appoint employees and agents who shall have such authority and perform such duties as the Board may prescribe. The Board may remove any employee or agent at any time with or without cause. Removal without cause shall be without prejudice to such person's contract rights, if any. The appointment of such person as an employee or agent shall not itself create contract rights.

Section 4.08 Compensation of Officers, Employees and Agents. The Corporation may pay compensation in reasonable amounts to officers for services rendered, as determined by a majority of the entire Board of Trustees. The Corporation may pay compensation in reasonable amounts to employees and agents for services rendered, such mount to be fixed by the Board or by the President pursuant to power delegated by the soard. No Trustee shall receive any compensation for services rendered as a Trustee, but may receive reasonable compensation for services rendered as an officer or employee of the Corporation.

Section 4.09 Security. The Board may require officers, employees or agents to give security for the faithful performance of their duties.

Article V.

Indemnification Section 5.01 Indemnification. To the fullest extent permitted by law, the Corporation shall indemnify any present or former Trustee or officer or any person who may have served at the Corporation's request as a Trustee or officer of another corporation, and may, by resolution of the Board of Trustees, indemnify any employee, against expenses (including attorneys' fees), judgments, fines and amounts paid in settlement actually and reasonably incurred by the individual so indemnified in connection with any threatened, pending or completed action, suit, or proceeding, whether civil, criminal, administrative, or investigative, to which he or she may be or is made a party by reason of being or having been such Trustee, officer, or employee.

Section 5.02 Advances. Before the final disposition of any action, suit or proceeding iferred to in this Article, the Corporation shall pay the expenses incurred by any present or cormer Trustee or officer referred to in this Article who seeks indemnification in defending a civil or criminal action, suit or proceeding, upon receipt by the Corporation of an

undertaking by or on behalf of such individual to repay such amount if it shall ultimately be "etermined that he is not entitled to be indemnified by the Corporation as authorized in this article. Such expenses incurred by the employees and agents of the Corporation may also be so paid upon such terms and conditions, if any, as the Board of Trustees deems appropriate.

Section 5.03 Not Exclusive. The indemnification provided by this Article shall not be deemed exclusive of any other rights to which such Trustee, officer, or employee may be entitled under any statute, Bylaw, agreement, vote of the Board of Trustees, or otherwise.

Section 5.04 Insurance. The Board of Trustees may authorize the purchase of insurance on behalf of any Trustee, officer, employee or agent against any liability asserted against or incurred by such person which arises out of such person's status as a Trustee, officer, employee, or agent or out of acts taken in such capacity, whether or not the Corporation would have the power to indemnify the person against that liability under law.

Section 5.05 Limitations. Notwithstanding the foregoing, in no case shall the Corporation indemnify, reimburse, or insure any person for any taxes imposed on such individual under chapter 42 of the Internal Revenue Code of 1986, as now in effect or as may hereafter be amended ("the Code"). Further, if at any time the Corporation is deemed to be a private foundation within the meaning of § 509 of the Code then, during such time, no payment shall be made under this Article if such payment would constitute an act of self-dealing or a taxable expenditure, as defined in § 494 l (d) or § 4945(d), respectively, of "he Code.

Article VI.

Miscellaneous

Section 6.01 Fiscal Year. The fiscal year of the Corporation shall end on June 30 of each year or on such other date as the Board of Trustees may determine.

Section 6.02 Corporate Seal. The corporate seal shall be in such form as the Board of Trustees may determine.

Section 6.03 Checks, Notes and Contracts. The Board of Trustees shall determine those persons authorized on the Corporation's behalf to sign checks, drafts, or other orders for payment of money; to sign acceptances, notes, or other evidences of indebtedness; to enter into contracts; or to execute and deliver other documents and instruments.

Section 6.04 Funds of the Corporation. Voluntary contributions to support the activities and programs of the Corporation shall be solicited and received in the name of the Corporation. The Board of Trustees may accept on behalf of the Corporation any contribution, gift, bequest, or devise for the general purposes or for any special purpose of he Corporation.

Section 6.05 Books and Records. The Corporation shall keep at its registered or incipal office in the District of Columbia: (1) correct and complete books and records of account, and (2) minutes of the proceedings of the Board of Trustees and any committee having any of the authority of the Board.

Section 6.06 Amendment of Articles and Bylaws. The Articles and Bylaws of the Corporation may be amended by a majority vote of the Trustees then in office.

Section 6.07 Loans to Trustees and Officers. The Corporation shall not make any loans to its Trustees or officers.

Section 6.08 Conduct of Meeting. Except as otherwise provided by the Bylaws of this Corporation, the proceedings at all meetings of the Board of Trustees shall be conducted in accordance with Roberts Rules of Order.

Section 6.09 Dissolution. In the event of the dissolution of the Corporation any surplus funds or other assets on hand shall be distributed according to the provisions of the Articles of Incorporation of the Corporation.

APPENDIX D:

Budgets and Forms

Eagle Academy Public Charter School 6/1/01

Assurances Form (This form must be submitted with the application.)

As the authorized representative of the applicant, I certify that the proposed public charter school: **Eagle Academy Public Charter School**

- Will seek, obtain, and maintain accreditation for the public charter school from at least one of the accrediting bodies listed in Part B of the District of Columbia School Reform Act or a body otherwise approved by the D.C. Public Charter School Board. See §2203(h), DC School Reform Act.
- 2. Will, if the school's educational program includes preschool or prekindergarten, be licensed as a child development center by the District of Columbia government not later than the first date on which such program commences. See §2203(h)(2), DC School Reform Act.
- Will not charge tuition, fees, or other mandatory payments for attendance at the public charter school or for participation in its programs, except to non-resident students or for field trips or similar activities. See §2204(c)(2), DC School Reform Act.
- 4. Will provide the D.C. Public Charter School Board student enrollment data required for submission to the Office of the Chief Financial Officer and the District of Columbia Public Schools Office of Categorical Programs. See§2204(c)(12), DC School Reform Act.
- Will establish an informal complaint resolution process not later than two months prior to the first date on which instruction commences. See §2204(c)(13), DC School Reform Act.
- Will be nonsectarian and will not be affiliated with a sectarian school or religious institution. See §2204(c)(15), DC School Reform Act.
- 7. Will hold non-profit status under terms stated in the District of Columbia Non-profit Corporation Act prior to receiving a charter. See §2204(c)(16), DC School Reform Act.
- 8. Will offer open enrollment to all students who are residents of the District of Columbia and will use a random selection process when the school receives more applications from students of the District of Columbia than there are spaces available. See §2206(a), (b), (c), & (d), DC School Reform Act.
- 9. Will give the District of Columbia Public Charter School Board and the District of Columbia Public Schools Emergency Board of Trustees access to and the right to examine all records or documents related to the award, as well as any documents and records, including audit findings, needed to determine the performance of the school under the terms of its charter.
- 10. Will provide training to relevant school personnel and Board of Trustees members in financial management, governance and management, and other areas as deemed necessary by the District of Columbia Public Charter School Board.

Signature of Authorized Certifying Official	Title President, Board of Trustees
Eagle Academy Public Charles School	Date Submitted

Eagle Academy PCS

<u></u>	
A navandix	

	ব	æ	٥	۵	w	Ŀ.	œ.	T		~	×	ا
	Description		Oct-00	Nov-00	Dec-OO	10-net	Feb-01	Mar-01	Apr-01	May-01	Jun-01 Total	Total
C3												
62)	1. Cash on F	1, Cash on Hawalton Grant	\$10,000	\$10,000	\$52,000	\$48,800	\$59,100	\$47,040	\$46,030	\$23,020	\$22,210	\$10,000
4												
မာ	2. Cash Receipts	eipts										
ω		Grants & Donations										
j~		Title X		\$55,000		\$20,000		\$20,000		\$15,000		\$110,000
œ		25% Advance per pupil & facilities										
Ø.	3. Total Receipts	820	Ç#	\$55,000		\$20,000	2	\$20,000	<u></u>	\$15,000	\$	\$110,000
Ö								non-personal a			50446	
77	4. Total Cash Available	h Available	\$10,000	\$65,000	\$52,000	\$68,800	\$59,100	\$67,040	\$46,030	\$38,020	\$22,210	\$120,000
ß								-				
62	5. Expenses											
<u>*</u>		Personnel Salaries & Benefits	·				\$1,080	\$7,260	\$7,260	\$7,260	\$7,260	\$30,100
កូច		Operations & Recruitment Planning		\$13,000	\$3,000	\$3,000	\$3,000	\$3,000	\$3,000	\$3,000	\$3,000	\$34,000
φ		Facilities Planning					\$2,500					\$2,500
2		Advertising Staff				\$1,500	\$2,500	\$1,500				\$5,500
80		Advertising Students/Community		%		\$1,500	\$500	\$500	\$1,000	\$2,500	\$1,000	\$7,000
<u> </u>		Printing				\$3,500	\$1,500		\$1,500			\$6,500
200		Recruitment Leaffeting						\$2,500	\$3,000			\$5,500
7		Office Space						\$3,000	\$1,500	\$1,500	\$1,500	\$7,500
S		Office Supplies			\$200	\$150		\$250	8250	\$50	\$100	\$1,000
23		Office Equipment	•					\$1,500	\$1,500			\$3,000
8		Recruiting				\$50	\$1,000	\$1,000	\$1,000	\$1,000		\$4,050
33		Misc (legal)					-	\$500	8500	009\$	\$500	\$2,000
92		Consultants							\$2,500			\$2,500
22												
೫	6. Total Expenses	\$25ks	<u></u>	\$13,000	\$3,200	\$8,700	\$12,060	\$21,010	\$23,010	\$15,810	\$13,360	\$111,150
33												A CONTRACTOR OF THE CONTRACTOR
පූ	7. Fund Bala	7. Fund Balances (end of month)	\$10,000	\$52,000	\$48,800	\$59,100	\$47,040	\$46,030	\$23,020	\$22,210	\$8,850	\$8,850

Eagle Academy Public Charter Schools Two-Year Operating Budget For Acedemic Years 2001-02 and 2002-03

DESCRIPTION		Year One: FY 01		ear Two. FY 02
REVENUES			-	
Funding Allocations: (See Supporting Exhibit)			†	
Per Pupil Charter Payments (See Supporting Exhibit)	1 3	2,077,474.52	8 :	3 412 048 67
Special Ed (Assumed at level III)		\$515,234	1	\$796,952
Limited English Proficiency (20%)		\$102.078	1	\$172.020
Facilities		\$307.096	1	\$517,513
Federal Entitlements:			†	
Title I, II, IV, VI, VII: Goal 2001 70%		\$79,078	†	\$133,260
Breakfast & Lunch; Goal 2001 70%		\$98,431	†	\$165,678
Supplemental Revenues (See Supporting Exhibit)			†	
Before/After School Programs	1 3	498,960.00	13	840.840.00
All Day Day-Care	118	91.800.00	13	154.700.00
Summer School			3	307,944.00
Grants and Donations (Walton \$10K)	118	10.000.00	3	
Title X	1 \$	70.000.00	<u></u>	40.000.00
			†***	
Total Rever	iues	\$3,850,151		\$6,541,15
EXPENSES				
Personnal Salaries and Benefits (See Supporting Exhibit)				
Executive Director	\$	90,000.00	\$	95,400.00
Business Administrator	\$	70,000.00	\$	74,200.00
Teacher Leader		100,000.00	\$	159,000.00
Special Education Coordinator	\$	55,000.00	\$	58,300.00
Technology Coordinator	\$	38,000.00	\$	40,280.00
Sefore/After School Administrator	\$	26,000.00	\$	27,560.00
Clerical	\$	52,000.00	\$	137,800.00
Teachers -Age 3	\$	1.40,000.00	\$	222,600.00
Teachers - Age 4	\$	140,000.00	\$	222,600.00
Teachers - Grade K	\$	76,000.00	\$	201,400.00
Teachers - Grade 1	\$	76,000.00	\$	120,840.00
Teachers - Special Needs	\$	164,000.00	\$	260,760.00
Teachers - ESL	\$	82,000.00	\$	130,380.00
Teachers - Summer School	\$	-	\$	69,451.20
Counselor	\$	82,000.00	\$	130,380.00
Nurse	\$	88,000.00	3	139,920.00
Teachers Aide -Age 3	\$	96,000.00	\$	152,640.00
Teachers Aide - Age 4	\$	96,000.00	3	152,640.00
Teachers Aide - Grade K	S	46,000.00	\$	76,320.00
Teachers Aide - Grade 1	\$		\$	
Before/After School Aide	S	99,000.00	\$	176,843.3
Day Care Aide	<u>\$</u> \$	27,840.00	\$	43,417.6
Teachers Aide - Summer School	\$	-	\$	41,870.7
TOTAL - ALL SCHOOLS	\$	1,645,840.00		2,734,402.8
Employee Benefits - 22% of salary		\$344,327	1	\$555,17
Tutoring & Overtime		\$10,000	ļ	\$15,000
Staff Development		\$40,000	1	\$60,000
Subtotal: Perso	vnneil i	\$2,040,167	1	\$3,364,571

Exgle Scademy PCS

Eagle Academy Public Charter Schools Two-Year Operating Budget For Acedemic Years 2001-02 and 2002-03

DESCRIPTION	Year One: FY 01	Year Two: FY 02
Direct Student Costs		
Textbooks (96@300;136@150)	\$46,440	\$78,260
Supplies and Materials (232@\$300).	\$64,800	\$109,200
Library and Media Center Materials	\$32,400	\$54,600
Computer and Materials	\$70,200	\$118,300
Other Instructional Equipment	\$21,600	\$36,400
Classroom furnishings (\$2.5K@14), (Y2=16)	\$48,600	\$81,900
Student Assessment Materials (\$70/pupil)	\$15,120	\$25,480
Contracted Instructional/St Serv-Spec Ed(16@\$2.9K)	\$116,000	\$176,900
Special Therapies (e.g. Occupational, Physical)	\$95,500	\$194,500
Misc Student Cost & Field Trips (232@\$200;)	\$43,200	\$72,800
Subtotal: Direct Student Costs	\$563,860	\$948,340
Occupancy		***************************************
Rent.	\$360,000	\$540,000
Maintenance and Repairs	\$0	\$0
Utilities	\$72,000	\$108,000
Janitorial Supplies	\$1,200	\$1,800
Equipment Rental and Mainteance	\$3,000	\$4,500
Contracted Services: Trash Removal	\$4,800	\$7,200
Contracted Services: Custodial	\$60,000	\$90,000
Subtotal Occupancy	\$501,000	\$751.500
Office Expenses		
Supplies and Materials	\$10,000	\$15,000
Furnishings	\$30,000	\$45,000
Equipment Rental and Maintenance	\$20,000	\$30,000
Telephone/Telecommunications	\$7,200	\$10,800
Legal and Audit	\$36,000	\$54,000
Printing and Copying	\$16,000	\$24,000
Postage and Shipping	\$8,000	\$12,000
Officer	\$7,000	\$10,500
Subtotal Office	\$134,200	\$201.300
General Expenses		
Insurance	\$50,000	\$75,000
Food Service	\$102,080	\$153,120
Administration Fee (0.5%)	\$19,251	\$32,706
Consultants	\$182,000	\$112,000
Capital Reserve	\$137,593	\$622,610
Emergency Reserve	\$100,000	\$250,000
Board Funds	\$30,000	\$30,000
Subtotal General	\$620,924	\$1,275.436
Total Expenses	\$ 3,850,151	\$6,541,164
NET OPERATING INCOME	(\$0)	(\$0

Eagle Academy PCS

Level I	0.22	\$ 1,300
Level 2	0.80	\$ 4,726
Level 3	1.73	\$ 10,226
Level 4	3.20	\$ 18,903

The budget assumes that 16 students will be classified as having special needs. Of that group 100% will be at level 3. There is also an \$18,000 off-set to the transportation expense which represents the need to apply for and receive transportation funds from the district at cost.

NOTE: The budget assumes an annual 1% increase in funding.

EXPENSES

Personnel Salaries and Benefits

NOTE. All salaries are competitive with like positions located within the geographical area.

- 14. Executive Director is responsible for the total operation of the school, its growth, and its facilities.
- Elementary Principal is responsible for the day to day operation of the elementary school.
 Reports to Exec. Director.
- The Middle School Principal is responsible for the day to day operation of the middle school. Reports to Exec. Director.
- High School Principal is responsible for the day to day operation of the high school. Reports to Exec. Director.
- 18 Directors are responsible for the implementation of the whole school America's Choice design. They are responsible for staff development and supervision. Reports to Principal.
- 19 School Business Administrator is responsible for business and financial operations of the school. Reports to the Exec. Director and the Board-of Trustees.
- 20 Dean of Students / Community Coordinator maintains the discipline program for the whole school by conducting training, monitory staff progress, meeting with students, parents. Reports to the Principal.
- Teachers implement the America's Choice instructional program. Proposed class size is no larger than 20 students.
- Aides are assigned to each preschool and pre-K class. The remaining positions are assigned as needed by the Principal.
- 23. Before & After School Aides monitor play areas
- Special Ed Coordinator responsible for working with support services to see that each student is evaluated. Reports to the Exec. Director. Teachers implement and monitor the Individual Educational Plans.
- 26. One each the Art, Music, and Physical Education coordinators will work with teachers to implement the America's choice instructional program within their specialization. Report to the Principal.
- Technology Coordinator provides both hardware and software training to staff and maintains technology in the school.
- 28. The counselor will be available to students and families, assist in the identification and evaluation of students. The nurse will administer the health program, work with students and families to assess needs.

Eagle Academy PCS

- Cherical staff supports administrators and teachers. Reports to respective principal.
- 32. Employer Buiden 20% of salary
- Staff Development and professional improvement obtained through training, seminars, and other materials.
- America's Choice whole school program is the curriculum chosen.

Direct Student Costs

Costs are higher the first year due to the cost of supplying the initial inventories. Costs rise again in the fifth year when the high school opens and initial supplies are purchased.

Оссирансу

- 46. Annual lease payments for 950 Upshur as noted are preliminary and subject to change.
- Annual lease payments for 1200 Upshur as noted are preliminary and subject to change. Payments will beginin 2004.
- 2. Contracted Services Trash Removal. Provides for the service to move trash offsite.
- 53. Contracted Services Custodial: some maintenance and repairs will be out sourced.
- 54. Contracted Services: Security will be out sourced

Office Expenses

Items listed in this section are standard and customarily required in the ordinary course of business.

General Expenses

Insurance coverage for physical plant, liability, and logard indemnification

- 66. Transportation is a reimbursable cost that is offset by the funds received in Line 11.
- 67. Food Service caters lunch during the first two years. A cafeterin will be included in the new building which will service all students beginning in year three.
- Consultants: The Eastridge Companies Charter Development Fees reimburse TEC for charter creation.
- 70. Consultants for the pre-school and other training. A concentration of support will be available during the first two weeks and for one to two days each month thereafter. The amount expensed includes lees and reimbursable expenses.
- Capital Reserve is money allocated for capital improvements and repairs that may be necessary from time to time.
- 72. Emergency Reserve reserves funds for unexpected events.
- Board Funds reimburse board members expenses for attending conferences and conducting the business of the board.

Eagle Academy PCS

rydjærnin zu	7. Fund Balance(end of month)		General Expenses		Citics Expenses		Occupancy Espenses		•	Direct Student Costs		S. Expenses Personnel Swarles/Bunefits	3. Total Receipts 4. Total Cash Available		**	sescention 1. Cash on Hand 2. Cash receipts
		Addishistration five Capital Reservs Emergency Furu Beard of Trusteus Subtolist: Garneral Expenses TOTAL EXPENSES	histrance Food Service Consultents	Cition Supplies and Materials Fromishings Office Equipment Remail and Maintenance Telephone/Telenomenunications Legal, Accounting and Payroll Services/Audit Printing and Coppling Festage and Scipping Festage and Scipping Festage and Scipping Subholds: Office Expenses		Justices Justices Landaufal Supplies Equipment Familia and Mannenance Equipment Familia and Mannenance Trash Removal Contracted Couldottal Subtotal Occupants Subtotal	Resid Washingtones and Reposits	Controlled instructional/Subject Services Special Therapies Miscellaneous Student Craris Subricks: Direct Student Craris	Student Supplies and Materials Library and Made Detror Materials Computer and Materials Comer Instructional Equipment Classonom Fundament Classonom Fundament Student Assessment Materials Student Assessment Materials	Textwoks	Instructional & Clast Saldenes Emphase Benetits Stad Development Costs Subtoals Personnel Costs	(There are no pro-opening PSB expenses)	¥	113,000: Tible K 113,000: Tible K 14,010: Special Editination 14,011: Facilities Fac 14,011: Facilities Fac 25ekvasi/Arbor School Frugram Ast-Day Clay Care Luritud English Frudiciency Unic of Creati	5.907 Per Pupil Charter Fayments 523 Fauteal Entillements 82 Steakhast Lunch Walter Grant	
	\$ 78.850	277.579 200,000	050,088 80,208 000,00	58 57 58 57 50 57 50 57 50 50 50 50 50 50 50 50 50 50 50 50 50		Å 35 65 65 65 65 65 65 65 65 65 65 65 65 65	30,000	11,600 9,550 0,557 0,777	# 2	15.480	28,694 28,694	<u> </u>	10,000 \$18,950			ž ženo
	\$ 462,038	35,000 136,888	10,500 00	1,300 1,300		•		£3.1 8 0	23,400 24,300	15,480	\$4,448 2,000 36,988		5506, 1433 \$814,3933	78,774	\$19,369	#water #water \$18,950
	\$ 240,889	76.258 221.208	802,08 802,08		40,000	\$ X & X # X & X & X & X & X & X & X & X &	30.000	48,NIO	4 4 3 5 5 5 5 5 5 5 5 5 5 5 5 5 5 5 5 5		\$0,250 4,448 8,000 85,703	}	\$462,098	4		#son 7
	\$ 19,431 1	18,200 273,354	6,030 8,030		*	\$ 5. 4. 2 5. 6. \$ 5. 4. 2 5. 6. \$ 6. 8. 6. 8. 6. 8. 6. 8. 6. 8. 6. 8. 6. 8. 6. 8. 6. 8. 6. 8. 6. 8. 6. 8. 6. 8. 6. 8. 6. 8. 6. 8. 6. 8. 6. 8.	30,000	30,830 9,80 9,80 9,80 9,80 9,80 9,80 9,80 9,8		35,480	197,547 27,698 3,008 167,847	}	49,896 \$290,785	A3,8896		M
	\$ 561,861 \$	15,20g 810,854	50,20% 5,000	15 5 5 5 5 5 5 5 5 5 5 5 5 5 5 5 5 5 5	***************************************	^ * 0 * 2 5 5 * 2 7 5 8	36,000	56 4 8 1 1 5 0 0 0 0 0 0 0 0 0 0 0 0 0 0 0 0 0	12.963 1.360 1.360		27,694 27,694 2,000		982,783 \$872,214	38,900 171,748 76,774 48,696	518,388	Months Mondest
Eagle Academy PCS	\$ 198.383 \$	5,000 125,208 412,774	15,20e		3000		30,000	11,500 8,500 4,800 70,050	4.320	38 . 38 .	29,437 27,894 2,900 198,847	F .	48,896 \$611,757	*3 *8 *8		2 0.000 8 8000 8000 8000
my PCS	37,917. \$	27,519 27,519 43,727 345,752	800.0 802.0 802.0	8, 88, 88, 88, 88, 88, 88, 88, 88, 88,	\$ 1,030 0	: ::::::::::::::::::::::::::::::::::::	30,300	77, 4, 8, 5, 50 4, 8, 5, 50 51, 51, 10	12,960 33,400		27,654 27,654 177,847		184,581 \$383,684	49,899 27,990 311,801	31,831	% % %
	581,142	27.519 5,000 73,727 327.512	25,000 10,200	2 2 2 3 3 3 3 3 3 3 3 3 3 3 3 3 3 3 3 3	83,58		30,000	\$1,600 \$1,600 \$1,600	4.330		28,817 307,737 27,934 6,200 372,847		870,742 \$908,654	25,000 171,745 78,774 49,896	\$19,389 7,908 8,843	\$37.912
	\$ 341,720	27,516 20,300 5,000 79,482	9 55 9 58 8 8	8 8 8 8 8 8 9 0 8 8 8 8 8 8 9 0	6.00	: 27	30,500	4,900 4,900 8,230	4,329		29,417 27,694 2,000 186,847		100,808 \$661,947	10,200 201,980 30,890 30,890	7,908 9,848	\$201.142
	\$ 104,383 \$	315,192	8 (7.208 8 (7.208	### ### ### ##########################	\$ 		31,000	31,600 9,560 4,850			25,417 307,737 27,894 3,590 187,547		77,855 \$419,575	49,898 16,268	8,88,8 8,35,6	\$2.4 1.725
	709,293	27.5.19 27.5.19 5.000 38.727	803.08 803.08	7. 3. 3. 3. 3. 3. 3. 3. 3. 3. 3. 3. 3. 3.	30 00 00 00	: :84%;58	30,005	9,500 9,500 4,800 38,910	12,380		29,417 27,416 27,894 98,597		855,742 \$ 560,125	10,000 171,746 28,774 49,886	\$19,369 7,908 9,843	Month 30 \$508 \$104,383
	\$ 562,796	204,383	8000,000 8000,000 8000,000	888 999 988 988 988 988 988 988 988 988	45.838	. 8 8 3 9 8 9 . 	30,000	9,500 4,800 26,950			29,416 27,416 27,654 2,000 96,527		77,886 \$787,148	49,896 10,208	7.30E 9.543	\$700.233
	\$ \$07,197	25,200 38,208	76,200 200 200	# 25 000 000 11 000 000 000 11 000 000 11 000 000 11 000 000 11 000 000 11 000 000 11 000 000 11 000 000 11 000 000 11 000 000 11 000 000 11 000 000 11 000 000 000 11 000 000 000 11 000 0	\$2,0 28		30,000	71.800 4.800 25.880			29,417 27,416 27,894 2,000 86,627		129,754 \$706,56	49,896 45,900 10,207	7,908 9,843	\$550 798
	\$ 632,847	10755 10755 107550 10000 30000 522538 1,228,315	50,000 50,000 50,000	20,000 20,000 20,000 20,000 20,000 20,000	480,000		370,000	\$50,000 \$50,000 \$50,000		ř.	253,050 250,273 250,808 50,300 1,574,703		3,840,130	70,1100 \$15,234 307,086 438,380 91,800	2,977,474 78,978 98,430	\$ 16,2500

Five-Year Operating Budget Worksheet						
		10 A3	FY_02_	FY_93_	FY_84_	E4.08.
		A TO COLLEGIST	ADD Charleste	SAR Navdertha	558 Students	768 Students
REVENUES		428 Students	DDD DSUGERD	CHARMEN OOR		
	Total Revenues	\$3,850,151	\$6,541,153	\$8,871,380	\$13,184,827	\$17,190,017
m X PE X SEC					7	
Onrenant Colorias and Benefits		\$2,040,167	\$3,364,578	\$4,534,438		25,024,400
		\$553,860	\$948,340	\$1,230,060	\$2,237,660	\$2,972,560
USES SINGER VESTO		\$501,000	\$751,500	\$1,200,000		\$2,004,808
Cocupancy		\$434 380 080 464	\$201 300	\$ 22		\$535,800
Office Expenses		\$870 974	\$1.275.435	\$1 538,397		\$1,251,369
General Expenses		62 082 483	65 56 450 450	\$8 871 380		\$17,190,017
COCKDAXD 78 ED.		********	**	3		80

Appendix D

Eagle Academy Public Charter School Accountability Plan School Years 2003 – 2004 to 2008 – 2009

The mission of Eagle Academy Public Charter School is to have each student ready socially, emotionally, personally and academically to succeed in elementary school, high school and in adult life.

			I. Academic Perfor	mance Objectives		
Performance Objectives or Goals	Performance Indicators	Assessment Tools	Baseline Data	Annual Target	Five-Year Target	Strategies for Attainment
Students will	Percentage of Pre-School/Pre-	Brigance Standardized tests	June 2004	x% increase each	xx%	
demonstrate proficiency in Emergent Literacy skills	Kindergarten students scoring at proficiency/mastery level in literacy/reading	Literacy Screens (Age 3 through Kindergarten)		year		
		Internal Assessment System	June 2004	x% increase each	xx%	Provide pre-test for student performance level.
		-Academic Play Progress Inventory - Literacy		year		Implement instructional strategies based on pre-test results.
	Percentage of Kindergarten	Houghton-Mifflin	June 2005	x% increase each	xx%	Schedule unit assessments to track student achievement.
	students scoring at proficiency/mastery level in literacy/reading	Kindergarten Curriculum Assessment		year		Individualized instruction and computer-based literacy program for low performing students.
		Brigance Literacy Screens Kindergarten	June 2004	x% increase each year	xx%	Strong staff development program on improving emergent literacy/reading skills.
		Emergent Literacy by Reading Recovery	June 2004	x% increase each year	xx%	
		DCPS standardized assessment	June 2005	x% increase each year	xx%	

Comment [T4]: Why wait spring 2005, if Brigance is currently being administered this school year?

Comment [T2]: What is this tool? What will this tool measure? What is the status of developing or selecting this assessment?

Comment [T3]: Are you currently using this curriculum? If not, what are the school's plans on training and implementation?

Comment [T1]: Are you currently using this curriculum? If not, what are the school's plans on training and implementation?

Eagle Academy Board Chair Signature	Date
PCSB Chair Signature	Date

Performance Objectives or Goals	Performance Indicators	Assessment Tools	Baseline Data	Annual Target	Five-Year Target	Strategies for Attainment
Students will demonstrate proficiency in Emergent Mathematical skills	Percentage of Pre-School/Pre- Kindergarten students scoring at proficiency/mastery level in mathematical skills	Brigance Emergent Mathematical skills test (Age 3 through Kindergarten)	June 2004	x% increase each year	xx%	
Mancharea skins		Internal Assessment System -Academic Play Progress Inventory – Literacy	June 2004	x% increase each year	xx%	Provide pre-test for student performance level. Implement instructional strategy based on pre-test results.
	Percentage of Kindergarten students scoring at proficiency/mastery level in mathematical skills:	Houghton-Mifflin Kindergarten Curriculum Assessment	June 2005	x% increase each year	xx%	Schedule unit assessments to track student achievement. Insure that each student receives adequate follow up
		Brigance Mathematical Screens Kindergarten skills test	June 2004	x% increase each year	xx%	as well as individual time as necessary. Strong staff development program on improving emergent mathematical skills.
		Standardized Assessment from DCPS	June 2005	x% increase each year	xx%	Implement a Positive Behavior Support (PBS) system;
Students will exhibit age-appropriate social, emotional and developmental behaviors.	Percentage of Pre-School/Pre Kindergarten students scoring proficient on social/emotional adjustment measure	Vineland SEEC	June 2005	x% increase each year	xx%	Provide consultation from the special education teachers to classroom staff to institute proactive and preventative strategies in the classroom. Conduct a Functional Behavioral Assessment (FBA) and develop a Behavior Intervention Plan (BIP) with the classroom team and parents for each student that demonstrates challenging behaviors.
	Percentage of Kindergarten	Vineland SEEC	June 2005	x% increase each	xx%	Strong staff development program on dealing with children with challenging behaviors.

Eagle Academy Board Chair Signature	Date
PCSB Chair Signature	Date

Comment [T6]: Same comment as above.
What is this tool? What will this tool measure?
What is the status of developing or selecting this assessment?

Comment [T7]: Without baseline data, it is not possible to know if this number is too high or low. With a 5% annual incremental target, there doesn't seem to be a logistical relationship between the annual and 5-year targets. Unless you already know the baseline is 60%. Please consider setting the quantifiable targets after baseline data is obtained in spring '04.

Comment [T5]: What is this tool? What will this tool measure? What is the status of developing or selecting this assessment?

2

students scoring proficient on social/emotional adjustment measure		year	Eagle staff encourages parents to work with them in developing healthy social–emotional skills in their children, by providing information, modeling behaviors and mini workshops.

Performance Objectives or Goals	Performance Indicators	Assessment Tools	Baseline Data	Annual Target	Five-Year Target	Strategies for Attainment
Students receiving special education services will demonstrate adequate yearly progress.	Percentage of Pre-School/Pre- Kindergarten students achieving 80% mastery of IEP goals	IEP Progress Reports	June 2004	x% increase each year	xx%	Implement a Positive Behavior Support (PBS) system. Conduct a Functional Behavioral Assessment (FBA) and develop a Behavior Intervention Plan (BIP) with the classroom team and parents for each student that demonstrates challenging behaviors.
	Percentage of Kindergarten students achieving 80% mastery of IEP goals	IEP Progress Reports	June 2004	x% increase each year	xx%	Implement external professional development program for special education teachers.
	mastery of the goals					Eagle staff will encourage parents to work with them in bi-monthly meetings. Inclusion in activities with typically developing peers, academic and non-academic activities.

Comment [T10]: What is the status in the development of the PBS, FBA, and BIP. How soon will these initiatives be implemented within the school?

Comment [T8]: See comment above

Comment [T9]: Without baseline data, it is not possible to know if this number is too high or low. There doesn't seem to be a logistical relationship between the annual (2%) and 5-year (90%) targets. Please consider setting the quantifiable targets after baseline data is obtained in spring '04.

Eagle Academy Board Chair Signature	Date
PCSB Chair Signature	Date

Performance Objectives or Goals	Performance Indicators	Assessment Tools	Baseline Data	Annual Target	Five-Year Target	Strategies for Attainment
Students will attend	Average rate of student	Annual student attendance	June 2004	x%	Pre-school/pre-k: 85%	Emphasize to parents the importance of having
school regularly	attendance	records.			K:92%	children in school every day.
	Percentage of Annual re- enrollment rates	Re-enrollment totals	Fall	x%	75%	Telephone call to parent/guardian for any child absent on the day the child is absent.
						Give out monthly perfect attendance awards. Implement notification and reminder system for reenrollment
Parents will participate	Rate of attendance at:	Parent attendance logs for	June 2004	x% increase per year	xx%	Implement a parent involvement program so that
in the school community	-Back-to-School Night -Parent-teacher conferences -Parent Organization meetings	school functions.				parents are in the school frequently Schedule individual parent conferences at least four times per year. Implement a consistent notice program so that
	Parents' voluntary contributions of their time and/or donations to: -Classroom activities	Parent volunteer and donation logs for classroom/school functions.	Baseline established June 2004	x% increase per year	xx%	parents will know what their child has learned and what special role the child played in the classroom. Survey parents/families annually as to their
	-Field trips					satisfaction with the school, teachers/staff and the
						education program
Create and sustain a positive school climate.	Scores of 4 or higher on a staff Satisfaction Survey	Staff Satisfaction Survey.	June 2004	x% increase per year	xx%	Implement a consistent and extensive professional development program for all staff including the Executive Director/Principal.

Comment [T11]:

Comment [T13]: Consider waiting until baseline data is obtained before setting annual and 5-year targets. At present, the relationship between the annual (3% increase/year) & 5-year (80%) targets is not clear.

Comment [T12]: What is the status of development of the parent survey?

Eagle Academy Board Chair Signature	Date
PCSB Chair Signature	Date

Scores of 4 or higher on Parent Satisfaction Survey	Parent Satisfaction Survey.	June 2004	x% increase per year	xx%	Monthly instructional and all staff meetings.
					Monthly instructional meetings among faculty. Monthly individual conferences with teachers that focus on gaining input into improving school environment, ways to enhance teacher satisfaction as well as improving their performance.

Comment [T14]: Student surveys are typically for 5th graders and higher. This isn't appropriate for 3-5 year olds. Please delete.

Eagle Academy Board Chair Signature	Date
DOOD Oh sin Cinn share	Dete
PCSB Chair Signature	

REVISED JUNE 2005

Eagle Academy Public Charter School Accountability Plan School Years 2003 – 2004 to 2008 – 2009

The mission of Eagle Academy Public Charter School is to have each student ready socially, emotionally, personally and academically to succeed in elementary school, high school and in adult life.

			I. Academic Perfor	mance Objectives		
Performance Objectives or Goals	Performance Indicators	Assessment Tools	Baseline Data	Annual Target	Five-Year Target	Strategies for Attainment
Students will demonstrate proficiency in Emergent Literacy skills	Percentage of Pre-School/Pre- Kindergarten students scoring at proficiency/mastery level in literacy/reading	Brigance Developmental Profile (Age 3 through 4) Internal Assessment System -Academic Play Progress Inventory - Literacy	June 2005 June 2004 61%	x% increase each year 6% increase each year	xx% 85%	Provide pre-test for student performance level. Implement instructional strategies based on Pre-test results. Schedule unit assessments to track student achievement.
	Percentage of Kindergarten students scoring at proficiency/mastery level in literacy/reading	Houghton-Mifflin Kindergarten Curriculum Assessment Brigance Developmental Profile	June 2004 82% June 2005	2% increase each year x% increase each year	90% xx%	Individualized instruction and computer-based literacy program for low performing students. Strong staff development program on improving emergent literacy/reading skills.
Students will demonstrate proficiency in Emergent Mathematical skills	Percentage of Pre-School/Pre- Kindergarten students scoring at proficiency/mastery level in mathematical skills	Brigance Developmental Profile Mathematical skills test (Age 3 through 4) Internal Assessment System -Academic Play Progress Inventory – Literacy	June 2005 June 2004 61%	x% increase each year 6% increase each year	xx% 85%	Provide pre-test for student performance level. Implement instructional strategy based on pre-test results. Schedule unit assessments to track student achievement. Insure that each student receives adequate follow up as well as individual time as necessary.

Eagle Academy Public Charter School Board Chair Signature	Date
PCSB Board Chair Signature	Date

		1	T	T	T	T
	Percentage of Kindergarten students scoring at proficiency/mastery level in mathematical skills:	Houghton-Mifflin Kindergarten Curriculum Assessment	June 2004 82%	2% increase each year	90%	Strong staff development program on improving emergent mathematical skills.
Students will demonstrate proficiency in Emergent	Percentage of Kindergarten students scoring at proficiency/mastery level in mathematical skills:	Brigance Developmental Profile Mathematical Kindergarten	June 2005	x% increase each year	xx%	Implement a Positive Behavior Support (PBS) system;
Mathematical skills						Provide consultation from the special education teachers to classroom staff to institute proactive and preventative strategies in the classroom.
Students will exhibit age-appropriate social, emotional and developmental	Percentage of Pre-School/Pre Kindergarten students scoring proficient on social/emotional adjustment measure	Learning Accomplishment Profile – Revised (LAP-R)	June 2005	x% increase each year	xx%	Conduct a Functional Behavioral Assessment (FBA) and develop a Behavior Intervention Plan (BIP) with the classroom team and parents for each student that demonstrates challenging behaviors.
behaviors.	Percentage of Kindergarten					Strong staff development program on dealing with children with challenging behaviors.
	students scoring proficient on social/emotional adjustment measure	Learning Accomplishment Profile – Revised (LAP-R)	June 2005	x% increase each year	xx%	Eagle staff encourages parents to work with them in developing healthy social—emotional skills in their children, by providing information, modeling behaviors and mini workshops.
Students receiving special education	Percentage of special education students achieving	IEP Annually Reports	June 2004 61%	5% increase each year	81%	Implement external professional development program for special education teachers.
services will demonstrate yearly progress.	80% mastery of academic IEP goals based on yearly IEP					Eagle staff will encourage parents to support the annual IEP goals and objectives in bi-monthly meetings.
						Special education specialist will provide classroom strategies, techniques to be used to modify lessons and activities in general education classrooms.
						Special education coordinator will meet with special education teacher bi-weekly to discuss IEP academic goals and objectives; and how best to implement the curriculum to me goals and objectives.

		п. 9	Student Non-Academic	Performance Objective	es	
Performance Objectives or Goals	Performance Indicators	Assessment Tools	Baseline Data	Annual Target	Five-Year Target	Strategies for Attainment
Students will attend school.	Rate of attendance Average rate of student attendance	Annual student attendance records.	June 2004 87%	92% Kindergarten 85% Pre-S and Pre-K	92% Kindergarten 85% Pre-S and Pre-K	Emphasize to parents the importance of having children in school every day. Telephone call to parent/guardian for any child absent on the day the child is absent. Give out monthly perfect attendance awards.
Parents will participate in the school community	Rate of attendance at : -Back-to-School Night -Parent-teacher conferences -Parent Organization meetings Parents' voluntary contributions of their time and/or donations to: -Classroom activities -Field trips	Parent attendance logs for school functions. Parent attendance and donation logs for classroom/school functions.	June 2005 Baseline established June 2005	X% increase per year x% increase per year	xx%	Implement a parent involvement program so that parents are in the school frequently Schedule individual parent conferences at least four times per year. Implement a consistent notice program so that parents will know what their child has learned and what special role the child played in the classroom. Survey parents/families annually as to their satisfaction with the school, teachers/staff and the education program
Create and sustain a positive school climate.	Scores of 4 or higher on a staff Satisfaction Survey Scores of 4 or higher on	Staff Satisfaction Survey. Parent Satisfaction Survey.	June 2004 82% June 2004	80-85% per year 90% per year	90%	Implement a consistent and extensive professional development program for all staff including the Executive Director/Principal. Monthly instructional and all staff meetings.
	Parent Satisfaction Survey		97%			Monthly instructional meetings among faculty. Monthly individual conferences with teachers with a focus on garnering input to improve the school environment, ways to enhance teacher satisfaction as well as improve teacher performance.

Appendix E



Starting Early, Soaring High...

Middle States Accredited School

Annual Report 2010



Ronald A. Hasty Principal Cassandra S. Pinkney Executive Director & Founder

A. Mission Statement

The mission of The Eagle Academy Public Charter School is to build the foundation for a promising future for all students in a rich, robust learning environment that fosters creativity, problem solving abilities, and emphasizing cognitive, social and emotional growth by engaging children as active learners.

EAGLE ACADEMY PCS STATEMENTS OF BELIEF

Eagle Academy Public Charter School, a culturally sensitive Early Childhood Learning Community, believes in the following:

- That each classroom setting serves as a provocative learning environment which promotes learning experiences inspiring a sense of awe and wonderment for the young learner.
- That a carefully constructed bridge between school and home encourages and invites parents/guardians to be partners in the education of their child.
- That promoting language acquisition and literacy development through the use of developmentally appropriate practices is a critical component of the early learning years.
- That new discoveries are planned with intentionality to encourage students to be independent, critical thinkers, developing at their own pace.
- That our stakeholders must be committed to the social competence, emotional well being, and individual cognitive growth of all students, in order to achieve and exceed State Early Childhood standards.
- That students learn at high levels through hands-on, creative and imaginative learning opportunities while building a sense of joy for life-long-learning.
- That professional development, training and reflective practices build a common language and a deeper understanding of the teaching and learning process for the faculty and lead to improved academic and social outcomes for students.

B. School Program

1. Grade and age levels served*

Eagle Academy Public Charter is an early childhood center serving the educational and social emotional needs of students attending:

Pre-School, Age 3 (must be 3 by December 31)
Pre-Kindergarten, Age 4
Kindergarten, Age 5.
Grade 1

* The DCPCSB has granted the extension of educational services beginning 2010-2011 to serve students attending second grade.

2. Brief summary of curriculum design and instructional approach, including provisions that are made for students with disabilities and students who are limited- or non-English proficient

Eagle Academy Public Charter School offers a high quality educational program committed to building social competence, emotional well being, and individual cognitive growth in all students, and to achieve and exceed State Early Childhood standards.

All educators provide a developmentally appropriate, child-centered, hands-on learning environment rich with language development, while implementing curricula and instructional programs that involve active learning and support for all students at their levels of readiness. The educational practices at Eagle Academy meet the standards established by NAEYC and the National Head Start. Eagle has blended the Head Start curriculum with Core Knowledge for Pre-School. At the Pre-Kindergarten level teachers use the Early Learning Standards to inform their practice utilizing the scientifically research-based Houghton Mifflin reading and mathematics program and the Core Knowledge curriculum. At the Kindergarten level, the faculty has implemented developmental reading using Houghton Mifflin materials integrated with Core Knowledge. The first grade utilizes the Core Knowledge curriculum supplemented by Houghton Mifflin. Kindergarten and Grade 1 curricula and instructional programs center around a mathematics and science theme.

All faculty and staff focus on vocabulary development throughout the day, engaging children in language and content rich discussions, modeling language and through reading award-winning literature. A professional librarian works with all students and families and provides weekly opportunities to read books from a vast selection of carefully chosen genres.

Students are provided with multiple opportunities to delve deeply into areas of interests, allowing them to develop deep insights in their areas of study. The courses of inquiry are tailored to each student's level and their demonstrations of learning are celebrated with classmates and families. This system of recognition allows students who have different rates of growth to share success in the same classroom. This is the fourth year that students participated in the Science Fair. Each student created an exhibit that was judged by the scientists from the Washington Navy Yard.

Eagle Academy PCS spotlights the benefits of inclusive education and early intervention as a key educational focus. We enroll students with disabilities from Level 1 through Level 4. Regular education students and classified students learn together as required by law and by best educational practice. Students with disabilities can often outgrow apparent problems with the correct support at home and at school. Due to early intervention, many of the students who come to Eagle with a disability label leave the school with a regular education label and no longer require the support of special services. General education students and students with disabilities learn to grow educationally and to interact appropriately with peers.

This model embraces the belief that general education students and students with disabilities can learn to accept the disability as well as the challenge of growing and learning in a multi-level classroom. Students who require that 100% of their time be spent in a self-contained classroom (based upon their I.E.P.s) are served at Eagle Academy. Eagle Academy was one of the first schools with a primarily general education population to include Non-Categorical students as part of the recruitment process. No Limited English Proficient students were enrolled at Eagle for the 2009-2010 school year. We are prepared to provide a quality education to any LEP students wishing to enroll in the future.

3. Brief description of key mission-related programs

Eagle Academy PCS faculty, staff and our students' families are committed to the mission and vision of this unique early childhood/primary school community. The administrators, faculty and staff utilize the lessons learned from the Design for the Future and the Middle States protocols. Eagle Academy uses the Middle States standards to guide the implementation and evaluation of our educational programs.

The school environment and culture developed and nurtured by administrators, faculty, staff and families facilitate the implementation of best practices to sustain a high quality education program. In an effort to continue the commitment to acknowledge and implement the idea of a "common language" for teaching and learning and understanding of the components for key mission-related programs, Eagle PCS allocates two weeks, prior to the students fall arrival, for professional development and training focused on knowledge of skills and data driven strategies to sustain this high quality program. The technology program continues to grow as faculty seeks opportunities for student experiences that are developmentally appropriate. Ongoing professional development, training and support are available to teachers during the school day, throughout the school year.

Our students experience consistency throughout the school. Classroom routines enable students to feel secure in their school environment, to learn to work with peers, to express emotions with words rather than physical actions, and accept direct interventions by staff designed to facilitate social growth. The faculty is well schooled in the cultivation of developmental skills in our students in the social and emotional areas.

Eagle Academy plans multiple meaningful events throughout the year to provide families with opportunities to engage in their child's education. A photo gallery displayed throughout the halls captures events and visitors can see how families, faculty and staff build connections to the mission of the school.

Bi-weekly parent programs and monthly Parent Association Program meetings at Eagle provide a hub for drawing parent activity. This year parent participation was heightened through a number of events including our yearly science fair where parents and students worked together to explore topics. These and numerous other varied and regularly scheduled learning opportunities drew 92% of the families to participate at least once and helped to support our efforts to achieve the mission.

Eagle Academy provides a strong and consistent health program, which ensures student health and well-being. The school is in its fourth year of a visitation program with Howard University Medical School's Pediatric Interns. The interns provide support for the emotional, social, and personal growth of the students as well as their physical health. HUH has administered the Denver Screening Test to help identify students with special needs and/or unique needs.

4. School year and hours of operation

School Year: August to June

Hours of Operation: 8:30am- 4:00pm (After School Service: 4:00pm-6:00pm)

C. School Staff

Name and titles of those in key leadership positions in the school.

Davene White, RN, MPH, Chairperson, Board of Trustees Gowon Thorpe, Treasurer Betty Williams, Secretary Cassandra Pinkney, M.A., Executive Director Ron Hasty, M. Ed., Principal Joe M. Smith, Ph.D., Chief Financial Officer Trenice Jett-Jones, Director of Special Education

- Number of teachers* 27
- Number of teacher aides* 21
- Average class size* 18
- Qualifications and assignments of school staff* See Data Sheet, Pages 6 7
- 6. Staff attrition rate* 11 %
- Salary range and average salary, for teachers and administrators* \$39,000 to \$127,500

D. Student Characteristics

1. Number of students enrolled, by grade level*

Pre-School - 155

Pre-Kindergarten - 116

Kindergarten - 109

Grade 1 - 61

Non-Category Special Education – 13

- 2. Student attrition rate during the year*8% (primarily due to military family transfers)
- 3. Student re-enrollment*86%
- 4. Demographics*

Student Enrollment (based on audited enrollment):

- Enrollment: 441
- Grades/Ages Served: Pre-School, Pre-K, Kindergarten, and Grade 1
- Race/Ethnicity:

92% African-American (non-Hispanic)

3% Hispanic

- 3 % Asian/Pacific Islander
- 2 % Caucasian (non-Hispanic)
- 0 % American Indian/Alaskan Native
- 0 % Other
- 5. Percentage of limited-and non-English proficient students* 0%
- 6. Percentage of students with special education IEPs*19%
- 7. Percentage of students qualifying for free or reduced price lunch program* 63%

- 8. Average daily membership*437
- 9. Average daily attendance* 97.81%
- 10-18 Not Applicable

Eagle Academy Public Charter School Charter School Annual Report Data Worksheet*

S

Position	Number	Number with Bachelors degree	Number with Masters degree or higher	Number with degree in field	Number with license is field (optional)	Number meeting NCLB HQT requirements	Percentage meeting NCLB HQT requiremen ts
Director	1	1	1	i	-	1	100%
Principal	1	1	1	1		1	100%
Assistant Principal	1	1	1	1	1	I .	100%
Classroom Teachers	27	23	5	15	0	19	73%
Special Subject Teachers	2	1	0	1	0	1	NA
Bilingual/ESL Teachers	0	0	0	0	1	0	0
Special Education Teachers	3	3	2	3	3	3	100%
Vocational/Career Teachers	0	0	0	0	0	0	N/A
Building Resource Teachers	0	0	0	0	0	0	0
Counselors	0	0	0	0	0	0	N/A
Librarians/Media Specialists	1	1	1	1	J	1	N/A
Coordinators	2	1	1	1		I	NA
Classroom Aides	21	N/A	N/A	N/A	N/A	15	72%
Title I Educational Aides	4	N/A	N/A	N/A	N/A	4	100%

Rate: 9% (the percentage of teachers that were employed by the school at the beginning of one school year but are no longer employed at the beginning of the following school year)

Salary Range for Teachers: \$39,000 to \$58,500

Average Teacher Salary: \$48,750

Salary Range for School Administrators: \$84,000 to \$127,500

Number of School Administrators: 4


Salary Range for Central Office Administrators: NA

Number of Central Office Administrators: NA

E. Governance

1. Board of Trustees members

Eagle Academy Board Member Roster 2009-2010



Finance Committee: Gowon Thorpe, Davene White, Joe Smith (CFO) Academic Committee: Davene White, Eular Robinson, Betty Williams, Cassandra Pinkney Operations Committee: Davene White, John Johnson, Shannon Settle

Advisory committees (member names and affiliations)
 Parents Organization: Frank Bonner, President;

3. Conferences and Training

- Board members attended the National Charter Schools Conference in Chicago
- Board members attended the NAEYC National Conference in Washington, DC
- Board members attended training offered by PCSB.

F. Finance

1. A copy of the school's approved budget for the Fiscal Year 2008-09

See Pages 9-13.

Eagle Academy			2009- 2010			
PCS			2010	Column A	Column C	Column D
REVENUES				501(c)3 School Applicant	Total Revenues by Funding Source	Percent of Total Public Funding
KEVENUES	Per Pupil Charter Payments			4,887,521	4,887,521	
	Per Pupil Facilities Allowance			1,234,800	1,234,800	
	Special Education			597,412	597,412	
	Summer School			223,635	223,635	
	Federal Entitlements NCLB			160,000	160,000	
B/L	Other Government Funding/Grants			90,000	90,000	
		Total Publ ic Fun ding		7,193,368	7,193,368	
	Head Start			440,000	440,000	
550	Summer Camp			55,000	55,000	
	Lease revenue			79,555	79,555	
	Paid Lunch			23,750	23,750	
	Property Tax Rebate			202,000	202,000	
	NJ Ave Property Tax Rebate			160,991	160,991	
	Other Income (aftercare)			180,000	180,000	
		Total Non- Publ ic Fun ding		1,141,296	1,141,296	(MANA)
	TOTAL REVENUES			\$8,334,664	\$8,334,664	
EXPENSES				501(c)3 School Applicant	Combined Total	Percent of Total Pub
Personnel						
Salaries and						

Benefits				
	Administrative Salaries	10100		
	Administrative Salaries	424,320	424,320	0.05898
	Clerical Salaries	120,156	120,156	0.01670
	Part-Time Support	18,720	18,720	0.0026
	Instructional Staff			
	Teachers Salaries	1,446,056	1,446,056	0.20102
	Teacher Aides Salaries	560,130	560,130	0.0778
	Other Education Professionals Salaries	344,548	344,548	0.04789
	Support Services			
4.5	Custodial Salaries	137,554	137,554	0.01912
	Before/Aftercare	95,000	95,000	0.01320
<u></u>	Summer School Staff	26,000	26,000	0.00361
23%	Employee Benefits	712,126	712,126	0.09899
	Subtotal: Personnel Costs	\$3,884,609	\$3,884,609	0.46607
Direct Student Costs				
60	Textbooks/Curriculum	26,460	26,460	0.00367
200	Student Supplies and Materials	88,200	88,200	0.01226
	Library and Media Center Materials	15,000	15,000	0.00208
65	Computers and Materials	28,665	28,665	0.00398
	Other Instructional Equipment	6,000	6,000	0.0008
###	Classroom Furnishings and Supplies	21,000	21,000	0.00291
40	Student Assessment Materials	17,640	17,640	0.00245
###	Contracted Student Services	260,000	260,000	0.0361
	Summer School Expenses	16,950	16,950	0.00235
150	Miscellaneous Student Costs **	66,150	66,150	0.00919
	Parent Program Staff & Consultants	16,000	16,000	0.00222
	Subtotal: Direct Student Costs	\$562,065	\$562,065	0.07813
Occupancy Expenses				
	Lease	911,313	911,313	0.12668
11	Operations including utilities	540,951	540,951	0.07520

l	Building Maintenance and		3,500	3,500	0.000486
###	Repairs Janitorial Supplies		12,000	12,000	0.00166
###	Equipment Rental and	-	12,000	12,000	0.00.100
500	Maintenance		6,000	6,000	0.00083
	NJ Avenue Lease		148,740	148,740	0.020677
· ·	NJ Ave Operating Expenses		39,160	39,160	0.00544
	NJ Avenue RE Tax		160,991	160,991	0.02238
	Facility Professional Services		175,000	175,000	0.02432
	Misc Expenses		7,000	7,000	0.00097
	Contracted Building Services		8,343	8,343	0.00115
	Subtotal: Occupancy Expenses		\$2,012,998	\$2,012,998	0.27984
Office Expenses					<u></u>
30	Office Supplies and Materials		13,230	13,230	0.00183
	Office Furnishings and				
	Equipment		9,000	9,000	0.00125
	Office Equipment Rental and		60 044	62,844	0.00873
	Maintenance		62,844	26,400	0.00367
###	Telephone/Telecommunications		26,400	100,000	0.01390
	Professional Services		100,000		0.00183
30	Printing and Copying		13,230	13,230 6,615	0.0008
15	Postage and Shipping		6,615		0.0008
	HR Contract		48,000	48,000	
	Misc Expenses		5,000	5,000	0.00102
	Marketing		40,000	40,000	0.00556
	Subtotal: Office Expenses		\$324,319	\$324,319	0.04508
General Expenses					
	Insurance		33,000	33,000	0.00458
3.6	Food Service		185,987	185,987	0.0258
0.4	Before/After Care snacks		9,975	9,975	0.00138
	Administration Fee (to PCSB)		35,967	_35,967	0
	Travel		42,000	42,000	0.00583
	Depreciation		22,124	22,124	0.00307
	Staff Development Costs		32,000	32,000	0.00444
-	Travel	#####			
	Conferences	6,000			

	Consultants	1		######				
	Other General Expense				5,000	5,000		0.00069508
	Subtotal: General Expenses				\$366,053	\$366,053		0.0508875
						<u>.</u>		
	TOTAL EXPENSES				\$7,150,044	\$7,150,044		0.9939771
EXCESS (OR DEFICIENCY)					\$1,184,620	\$1,184,620		0.1646822
Capital Budget							-	
	Land Loan			#####				
	Construction Loan			######				
	Land				\$2,250,000			
	Construction							
			March 1- June 30		\$6,000,000			
	Bank Fees				\$60,000			
ASSUMPTIONS								
	Student Enrollment		_		441			
	Facility Size (square footage)				50,321			
	Average Teacher Salary	-			48,883			
	Student/Teacher Ratio				14.95			
	Other Major Assumptions				See Notes	-		
NOTES:	Students			teachers				
NOTES:	Pre-S	140		Classroom	24	1,150,560		
	Pre-K	131		Spec Ed	2	95,880		
			1	Resource				
	κ	90		Tchr	2	93,840		
	Grade 1	80		Librarian	0.50	27,316		
	Total	441		Sp/Lang Ther	1.00	74,460		
	,	· · · · ·		total	29.50	1,442,056		
1		 			average	48,883		
				Other Profession	1			
M St Rental		1		al				

###		Head Start Coordinat or	47,277	
18	911,313	Activities Coor	59,160	:
		Business Mngr	68,340	
		Sr. Acct	70,000	
		IT Manager	63,000	.—
"		Nurse	36,771	
			344,548	

2. A list of all donors and grantors that have contributed monetary or in-kind donations having a value equal to or exceeding \$500 during the year reported.

N/A

II. School Performance

This section will report on what has been learned about the school's performance against standards established in its Performance Management Framework(s). The section also will describe actions that are being taken to use data to improve school programs, practices, and performance. Finally, the section will describe how the information is being reported to parents and the public.

- A. Evidence of Performance and Progress
- Provide a summary of the Performance Management Measures.
- a.. Student Academic Performance:
- Using the applicable Performance Management Framework(s), provide a narrative summary of the school's performance data based on each of the academic indicators in the framework. As appropriate, please include actual performance data in the narrative statement. You may reference the PMF Descriptors located on pages 13-15 for more information. For the Standard frameworks. Mission-Specific data must also be submitted online, in addition to the narrative. For the Non-Standard frameworks, Student Progress, Student Achievement, and Gateway Data must be submitted online, in addition to the narrative.

Performance Management Framework

End of School Year Data 2009-2010

Eagle Academy used three (3) different standardized assessment tools to measure student learning. Each assessment instrument is developed to measure appropriate student achievement for that grade/age level. Each instrument is valid and reliable through national norms. The early childhood students performed very well against national norms on both instruments. The Core Knowledge Assessment demonstrated that our students performed at the 89th percentile in math and 83rd percentile in reading. The Brigance demonstrated slightly lower scores with our students scoring at the 80th percentile in mathemantics and the 70.5 percentile in literacy. Eagle staff is conducting a discrepancy analysis to identify which items of content caused the difference in scores in literacy.

The Kindergarten students were assessed with the Brigance and the Houghton Mifflin instruments. The Houghton Mifflin also had validity and reliability studies conducted for its instrument which is aligned with the Houghton Mifflin curriculum. In mathematics and reading, Eagle's students scored at the 83rd percentile. Eagle's students scored slightly higher on the Brigance with students scoring at the 89th percentile in mathematics and the 85th percentile in reading. The differences in scores is not statistically significant.

The First Grade students were administered the Core Knowledge and the Brigance. The students scored exceptionally well on the Brigance with scores in the 99th percentile in mathematics and the 96th

percentile in literacy. There was a great variance with the Core Knowledge assessment in which students scored at the 69th percentile in mathematics and the 75th percentile in reading. The instructional staff is conducting a discrepancy analysis to explain the variation in scores. The variation is statistically significant. This was also the first time teachers and students used the Core Knowledge assessment isntrument and that may also have caused some of the variation.

The special education students were also assessed using their IEP's as a basis for each assessment. For special education students as a group, the students mastered their academic goals in reading and mathematics with 75% mastery.

	Core Knowledge		Houghton Mifflin	
Literacy	Math	Literacy	Math	Reading
70.5%	89%	83%	N/A	N/A
85%	N/A_	N/A	83%	83%
96%	69%	75%	N/A	N/A

b. Non-Academic Performance:

Using results from the 2009-2010 Compliance Review, report on the school's Successes and challenges in meeting its compliance requirements.

Eagle Academy submitted all of the required documents to Public Charter School Board and the Office of the State Superintendent on time.

Challenges

- An extremely large quantity of documents was required by PCSB and OSSE at the same time.
- Almost all documents for both organizations were at the opening of school.
- All documents had to be scanned and transformed into PDF's for AOIS.
- Timing was the greatest issue
- Threat of reprisal for not submitting on-time was not needed and placed undue stress on all of the staff, e.g., threatened with more in-depth inquiry (Triage was the term).
- AOIS was inconsistent in acknowledging whether a required document was actually received; had to contact staff and demonstrate that it was submitted on time with almost half of all documents.
- Sometimes had to re-submit the same document three times before it was registered
- The message sent was that the collection of the documents was more important than the smooth orderly opening of school for the students.

Using results from the 2009-2010 Governance Review, report on the Board's governance practices, successes and challenges.

Eagle Academy submitted all of the required documents to Public Charter School Board on time.

Challenges and Successes

- The Board has worked hard to find additional Board members who would be committed to the school and bring strong support for the school.
- The Board developed a new meeting structure that has enabled the Board to function more effectively in the governance process.
- The Board has been able to use the committee structure better this year but with the addition of new members in 2010-2011, will be able to improve the committee system.
- The Board worked hard with the administrative staff to secure McGogney School award!!
- The Board found it challenging to have so many different experts in to help the Board develop the policies and structures needed to support the financing of the new school.
- Board members participated in a number of meetings with the administrative staff and District
 officials.
- The Board was pleased that PCSB's financial model awarded Eagle an overall score of A.. The one grade that pulled Eagle down from A was in the area of the ratio for payroll and instruction. Eagle is low in that area and will remain low until the new building project is completed in 2012.
- Board members attended the National Charter School Conference in Chicago.
- Board members attended the National Association fro the Education of the Young Child National Conference in Washington, DC.
- 2. Provide Certification that all authorizations (certificate of occupancy, insurance, lease, etc.) required to operate the school are in full force and effect.

See signed Certification Letter below.



August 30, 2010

To Whom It May Concern:

This letter is certify that during the 2009-2010 school year and summer, Eagle Academy Public Charter School had in full force and effect a lease for its facilities, required liability and officers and directors insurances, a certificate of occupancy, and a current business license.

Sincerely,

Joe M. Smith

Chief Financial Officer

B. Unique Accomplishments

 This section of the report offers schools the opportunity to describe a few of their big successes, even those that may have been unexpected or unintended. Schools are encouraged to report their unique accomplishments in vignette form.

The NAEYC Conference

The early childhood community at Eagle Academy, which includes all faculty and staff, were provided the opportunity to attend the NAEYC Conference held in Washington, DC. The conference was chock full of wonderful learning opportunities, including the choice of numerous workshops, numerous occasions for networking with colleagues from across the country, and a chance to observe a host of the latest technologies and early childhood products related to meeting the needs of all students.

Universal School Readiness Conference

Committed to quality professional development, the Eagle Academy faculty and staff attended the 8th Annual Universal School Readiness Conference hosted by the Early Childhood Leadership Institute and the Office of the State Superintendent of Education. The Conference welcomed more than 1900 attendees from across the city, with teachers presenting and attending workshops designed to enrich knowledge and skills. Eagle's Special Education Team presented a workshop on the meeting the social and emotional needs of preschoolers.

The Coalition for Community Schools

The Eagle Academy administrative team attended the Coalition for Community Schools National Forum. Eagle's ongoing efforts to provide a quality education, encourage and foster collaboration with community to build partnerships with long term commitments and create and implement a vibrant before and after program are all closely aligned with the Coalition's actions. The team attended workshops and networked with educators from across the country throughout the Forum, sharing ideas and making new connections for future collaborations. The Coalition for Community Schools has developed a Rational and Results Framework, which makes the case for community schools as a primary vehicle for increasing student success and strengthening families and community. We also define specific results that community schools seek—both in terms of how they function and in relationship to the well being of students, families and communities.

National Grandparent Day

At this event, every child had a grandparent (including a few who were 'borrowed'!). The students treated their grandparents to a continental breakfast and a special performance at the Grandparent's Day Celebration. The grandparents took part in Hand Dancing and had an opportunity to visit classrooms. A photographer was in attendance and provided a photo remembrance for all in attendance that day.

Foster Grandparents

This partnership offers many advantages to the students at Eagle as they learn to build caring relationships. The foster grandparents accompany children on field trips and serve as tutors to support the students.

Thanksgiving Basket

This year, Eagle Academy distributed 58 baskets to families in need. The baskets were chock full of fresh vegetables, fruit, bakery fresh bread and pies. Students participated in the

collection of items with their teachers.

Donuts for Dads

This special celebration program brought to light everything that makes a family unique and special. Participation was huge and the class performances were a high point. A gift ceremony and classroom activities made this morning very special for all who attended.

Walk for Breast Cancer

Students, staff and families participated in the Walk for Breast Cancer. An awareness program for our parents was offered though Howard University Hospital. All Eagle classrooms participated in this event that focused on the importance of helping others.

The Friends and Family Night

On this November evening, participating families were treated to a spaghetti dinner, Karaoke, and games with an academic focus. Many families were in attendance for this special night and all enjoyed a night filled with laughter and learning.

Sharing the Holiday Spirit

First grade students at Eagle Academy captured the holiday spirit by preparing letters that accompanied care packages to deployed Judge Advocate General (JAG) Corps family members all over the world. A letter from the Lieutenant General of United States Air Force recognized the students* efforts and the Colonel provided 490 books for the students.

Haiti Relief Fund

The children at Eagle Academy are given multiple ongoing opportunities to discover the true meaning of helping others in a time of need. In that spirit, Eagle Academy PCS held a dance to raise money for the Haitian victims of the devastating earthquake. All families joined efforts to make a substantial donation to the cause, which included clothing and school supplies.

Black History Month

The students were invited to perform at a Black History Month event for the Judge Advocate General's (JAG) Corps of the US Navy. Students entertained the audience with songs, dance and poetry. Afterward, students were invited to enjoy a wonderful lunch on the base escorted by the JAG Officers.

Third Annual Science Fair

The room was filled with interesting science projects submitted by the students and supported by parental efforts. Children explained what they did for their project, how they did it and what they learned. US Naval Yard scientists helped Eagle Academy by providing 14 judges from their engineering department.

Cinco de Mayo Celebration

This live-learning event offered the students an opportunity to discover how and why Cinco de Mayo is celebrated. Teachers and students designed their own costumes, while the culminating activity found students marching to the playground with musical instruments they made and participating in a May Pole celebration. In the classroom, students listened to Mexican music and danced. Salsa and chips were enjoyed by all.

African Heritage Dances and Drummers Production

This exciting feature presented by WPSA brought the children to their feet. The adventure

was enjoyed by all who attended. The students learned the history of the African instruments and music and had the opportunity to dress in African attire while learning various African dance steps.

Theater Event

The First Grade students and their parents/guardians attended the Broadway production of Lion King in NYC. The students were engaged in many projects in preparation for this excursion. After seeing the spectacular production, the group enjoyed a splendid lunch and concluded the day with a tour of NYC.

Reading is Presidential Recipient

Eagle Academy was selected as a recipient of the 2009 "Reading is Presidential" book donation campaign by Reading is Fundamental. All students enjoyed the new books that were donated to the school library by Scholastic, Inc.

Perfect Attendance

Perfect attendance is a valued goal at Eagle Academy and students achieving that status received free uniform shirts, a medal and certificates this year. A solo headshot of students with perfect attendance was displayed on the Perfect Attendance Wall for all students, families and visitors to observe. Perfect attendance classes were featured on the website. Parents also were acknowledged for their efforts with gas cards.

The Annual Mother - Daughter Tea Party

This year, the tea honored Miss UDC 2009-2010, Nelisa Ballosingh. During the event, singers serenaded the mothers and the international teas enjoyed by the guests were donated by the Navy Yard. All the food platters were prepared by the Job Corp. And prior to the event, the girls attended etiquette class and demonstrated their newly learned skills during the Tea.

The 2nd Annual Fashion

This exciting event featured our students displaying formal wear, uniforms, play clothes and sports attire to a sold out audience with more than 300 parents and friends in attendance. The event was held at the Anacostia High School and a video of the event is provided on the school website.

International Week

Families and friends celebrated the students' demonstrations of learning during International Week. The students engaged in projects that represented different countries - learning about customs, culture, and literature of the people. The scent of foods and sounds of music permeated the hallways. Everyone participated in the parade and fun learning experiences were had by all.

Jumpstart Partnership

The students at Eagle Academy benefited from the efforts of Jumpstart working with the school. Providing individualized tutoring and mentoring, the volunteers worked with our young children on language development and literacy skills, helping to build a strong foundation for their future.

Walk for the Homeless/ Green Door Homeless Walk

Eagle students (with parental permission) participated in a mini walk for the homeless. Teachers helped students make the connections about how their efforts helped to support the

community. All participants received tee shirts in recognition of their work.

Parent Letters

Eagle received tremendous praise from parents regarding the dedication and skill of the instructional staff. Parents also recognized the well developed after-school program that engages children in popular activities such as salsa dancing, construction/building, use of technology and other areas of interest for students.

Week of the Young Child

Eagle Academy sponsored new activities each day of this week to celebrate the Week of the Young Child. Many parents volunteered at the school during the celebration and a special Parent Organization meeting was held as well.

Head Start

Eagle Academy continues the collaboration with United Planning Organization to develop a Head Start program within Eagle's regular early childhood program. Eligible students and families are identified and enrolled in both programs. Head Start students and their teachers receive additional services and supports that benefit all children in the school.

Howard University Medical School & Howard University Hospital

Eagle Academy has a continuing relationship with Howard University Medical School and Howard University Hospital. Medical residents and pediatric interns provided health screenings at a community health fair sponsored by Eagle Academy and performed a medical practicum with our students and families this year. Each pediatric intern was required to perform the Denver Screening with our students. Nursing students also participated in the health screenings as part of their practicum experience.

Community Relations

Eagle Academy PCS has continued to enjoy a good community relationship with the DC Department of Parks and Recreation. Eagle Academy PCS's students are permitted to use the Joe Evans therapeutic playground near the school when it is not in use by therapeutic programs. Eagle Academy PCS continues to provide support to the therapeutic playground's after-school programs.

Eagle Joins the International Centre of Excellence for Community Schools

Eagle Academy PCS became a member of the International Centre of Excellence for Community Schools. ICECs is a new organization based in the United Kingdom, with funding support from the Charles Stewart Mott Foundation, to build an international network of community schools so that practitioners and policy makers learn from each other about best practices in the field. Eagle joins other members from a number of countries, including the Czech Republic, Belgium, Japan, Kazakhstan, Russia, and Ukraine. Eagle Academy PCS has also joined the National Assembly on School-Based Health Care, a membership organization that promotes and supports school-based health centers to assure that all children and adolescents receive high quality, comprehensive health care. Their motto Bringing Health Care to Schools for Student Success demonstrates their belief that school-based health centers greatly enhance access to health care for all

C. Lessons Learned and Actions Taken Based on Performance Management Data and Review Findings What issues, if any, were encountered in collecting and reporting data for applicable performance management framework(s)in light of the new framework Changes or improvements will be made in order to remedy these data collection issues

Eagle Academy Public Charter School continues to strive to utilize Power School to collect and report data for applicable performance management frameworks. The Administrative Team authorized ongoing technical support in order to develop the capacity for everyone to work within the components of Power School.

2. What student-related academic issues were identified as a result to the evaluation of the school's performance frameworks(s)? What program changes will be undertaken or are under consideration as a result of the evaluation of the school's performance?

Eagle Academy continues to provide professional development and training to improve the curriculum frameworks for all grades in addressing the current standards. During the Summer Institute, faculty and staff engaged in professional development to develop a deeper understanding of formative and summative assessment and how to use the data to assess mastery of curriculum standards and in future planning. Additionally, teachers now benefit from common planning periods to collaborate and continue to build upon and internalize the skills and strategies necessary to provide a robust child centered learning environment that engages students in higher level thinking, while making meaningful connections about how the academic program ties in to their life experiences.

3. What program changes or improvements will be undertaken or are under consideration as a result of the most recent program development review findings?

At Eagle Academy, focusing on the improvement and expansion of a sustainable assessment system has been an ongoing project. An assessment team consisting of faculty and administration reviewed assessment tools to determine which systems need to be utilized in providing ongoing data that informs instruction and measures the academic progress of our students over time.

The efforts led to Eagle Academy's ability to provide rich and meaningful data reports to parents and stakeholders regarding the academic, social emotional and cognitive growth of our students through the use of the Gold Assessment System for students enrolled in Preschool through Kindergarten. The 2010 – 2011 school year assessment calendar identifies the external assessments to be administrated, the timeline for assessment, and a data conference schedule. The use of the STAR Assessment Systems for students in grades one and two will begin with the 2010 - 2011 school year. The ongoing professional development and training in the area of assessment provides a structure and protocol for all faculty and staff, and establishes a common language and means in which to monitor our curriculum instruction.

D. Reporting Performance Management Framework Information to Students, Teachers and Parents and the Public

Eagle Academy PCS's Annual Reports are posted on the school web site. The Annual Report was distributed at the parent meeting in November 2009. As announced during this parent meeting, three copies of our Annual Report were made available at the front desk in December. The Annual Report was also mailed to the District of Columbia Library for their files.

ANNUAL REPORT DATA COLLECTION TOOL WORKSHEETS

Enter the school's Mission Statement in the space provided below.

The mission of The Eagle Academy Public Charter School is to build the foundation for a promising future for all students in a rich, robust learning environment that fosters creativity, problem solving abilities, and emphasizing cognitive, social and emotional growth by engaging children as active learners.

- Please choose your Campus/LEA's School Code, LEA Code, and Name from the drop down choices provided below. Each campus must submit a separate data sheet. (For Central Office submissions, use the CENTRAL OFFICE choice provided for your organization).
- 3. Is your organization accredited? If yes, please list the name (s) of the accrediting organization (s) and the accreditation term (month/year start- month/year end). If your accreditation is pending, meaning your organization has formally submitted an application to a nationally recognized accrediting organization, please provide details with the expected date of accreditation in the space provided below

	res IO	
Additional Comments	Middle States	

4. Please list the complete contact information for the person completing the Online Annual Report for your Campus/LEA. This may or may not be a member of school leadership, however be advised that information collected will be used by the PCSB. Fill out all information completely. Contact information should be direct and current.

Name	Ronald A. Hasty			School Ward			6	
Title	Principal 770 M Street, SE			Direct Phone Number Email			202-544-2646 rahasty@eagleacademypcs	
School Street Address								
School Zip	20003				_		7.	Adult Ed
	X		PK3	3	3		8	Adult Ed
The Land of the Control of the Control	at a said lair	PK4		ur	4		9	GED
5. Please select the low	09-2010 schoo	K		5	10	Program		
Campus/LEA in the 200					6		11	
		2			7		12	

6. Please select the highest grade level served by your Campus/LEA in the 2009-2010 school years.

	PK3
	PK4
	K
X	1
	2
	3
	4
	5
	6
	7
	8
	9
	10
	11
	12
	Adult Ed
	GED
	Program

7. Hours of Operation: Enter the Start time for the REGULAR school day for the 09-10 school year. For schools with Multiple Regular Start times please provide details in the additional comments section. Enter time as "8:05 AM" format (See "Definitions")
Scotton. Enter time as

8:30 A.M.

8. Please enter the End time for the REGULAR school day for the 09-10 school year. For schools with Multiple Regular Bell Dismissal Times, please provide details in the additional comments section. (See "Definitions")

4:00 P.M.

9. Enter any additional comments regarding Start time/End time for Regular School Day.

10. Please enter the Start and End Dates for the 2009-2010 School Year.

	0/04/00
Start Date	8/24/09
	6/11/10
End Date	0/11/10

11. Did your campus/LEA operate as a year-round school for the 2009-2010 school year?

	YES (If Yes describe your school's year round structure in the space provided below; Include the dates that indicate the start and end of the academic school year.)
X	NO

Additional Comments

12. Race and Ethnicity: For the 2009-2010 school year, please enter the percentage of all students that have a race and ethnicity designation falling in the categories listed below. Enter the percentage as a decimal. For example 35.56% should be entered as ".3556"

African-American (non-Hispanic)	.92
Hispanic	.03
Asian/Pacific Islander	.03
Caucasian (non-Hispanic)	.02
American Indian/Alaskan Native	0
Other	0

13. Demographics: For the 2009-2010 school year, please list the total percentage of all students enrolled that have a designation in the categories listed below. Enter the percentage as a decimal.

Lewinsoms	.65	
Low Income SPED	.19	
LEP/NEP	0	
Male Male	.45	
> Female	.55	

14. Please enter the average class size and student teacher ratio for the 2009-2010 school year in the space provided below.

Average Class Size:	18	
Student/Teacher Ratio:	12:1	

15. For the 2009-2010 school year, please enter the Average Daily Membership, Average Daily Attendance, and Re-enrollment Rate for all enrolled students.

Average Daily Attendance Rate	97.81	
Average Daily Membership Rate	437	
Re-Enrollment Rate	86%	

16. For the 2009-2010 school year, please provide the total number of students falling into each category listed below.

	20 (imagily military family transfers)
* # Transferring out of school	39 (primarily military family transfers)
* # of Dropouts	0
> Promotion rate	.99
➢ Graduation rate	NA
* # Retained at grade level	3

Questions 17-30: Staff Demographics Enter the Total Number of staff meeting criteria listed below in the spaces provided.


Position	Total Num ber	# with Bach elors degre e	# with Masters degree or +	# with degre e in field	# with license in field (optional)	# meeting NCLB HQT requireme nts	Percentage e meeting NCLB HQT
Director	1	1	1	1	1	1	100
Principal	1	1	1	1	1	1	100
Assistant Principal							N/A
Classroom Teachers	27	22	5	15		19	73
Special Subject Teachers	2	1	0	1		1	N/A
Bilingual/ESL Teachers	0						N/A
Special Education Teachers	3	3	2	3		3	100
Vocational/Ca reer Teachers	0						N/A
Building Resource Teachers	0						N/A
Counselors	0						N/A
Librarians/Me dia Specialists	1	1	1	1		1	N/A
Coordinators	2	1	1	1		1	N/A
Classroom Aides	21	N/A	N/A	N/A	N/A	15	71
Title I Educational Aides	4	N/A	N/A	N/A	N/A	4	100

^{31.} Are you a single-campus LEA or a central office?

pelow.	9%
Staff Attrition Rate	27
Number of Teachers	
Salary Range for Teachers	\$39,000 - \$58,500
Average Teacher Salary	\$48,750
Number of School Administrators	4
Salary Range for School Administrators	84,000 – 127,500
Average School Administrator Salary	104,500
Number of Central Office Administrators	0
O I Danie for Control Office Administrators	0
Colored Administrator Salary	0
1 Coloral Compant Staff	9
Salary Range for School Support Staff	29,000 - 74,000

33. Does your school serve grades 9-12 and/or is considered a high school?

X	YES skip to 34 NO Skip to 35	
Addition		
Comme		



Appendix F

Eagle Academy PCS School Performance Report 2010–2011

Student Progress 2010–2011 Targets	Progress Results	Met Target?
 75% of preschool students will score at or above 75% mastery in literacy on the Core Knowledge Preschool Assessment Tool (CK PAT). 	96% of students scored at least 75% mastery.	Yes
 75% of preschool students will score at or above 75% mastery in mathematics readiness on the Core Knowledge Preschool Assessment Tool (CK PAT). 	97% of students scored at least 75% mastery.	Yes
 80% of pre-kindergarten through first-grade students will score at or above 80% mastery in literacy on Brigance Developmental Inventory. 	58% of students scored at least 80% mastery.	No
 80% of pre-kindergarten through first-grade students will score at or above 80% mastery in mathematics readiness on the Brigance Developmental Inventory. 	57% of students scored at least 80% mastery.	No
 75% of second-grade students will score between 70-75% mastery in literacy on the Star Assessment. 	91% of students demonstrated mastery.	Yes
 75% of second-grade students will score between 70-75% mastery in mathematics on the Star Assessment. 	33% of students demonstrated mastery.	No

Student Achievement 2010–2011 Targets	Achievement Results	Met Target?
 80% of first-grade students will achieve benchmark in literacy on the Dynamic Indicators of Basic Early Literacy Skills (DIBELS) assessment. 	60% of students achieved benchmark.	No
 80% of second-grade students will score at or above 80% mastery in social-emotional development on the Brigance Developmental Inventory. 	Results unavailable*	No

Leading Indicators 2010–2011 Targets	Leading Indicators Results	Met Target?
On average, preschool and pre-kindergarten students will attend school 85% of the days.	The average daily attendance was 99%.	Yes
 On average, kindergarten through second-grade students will attend school 92% of the days. 	The average daily attendance was 100%.	Yes

Eagle Academy PCS School Performance Report 2010–2011

Mission Specific Measures 2010–2011 Targets	Mission Specific Results	Met Target?
 80% of parents of preschool through third-grade children will report being "Satisfied" or "Highly Satisfied" with the school on the end-of-year Parent Satisfaction Survey. 	88% of parents surveyed reported being satisfied or highly satisfied.	Yes

^{*}Primary source data were not available at the time of review.

Targets Met: 6

Targets Missed: 5

Appendix G



Early Childhood Accountability Plan

2011-2012 Final Report: Eagle Academy PCS

Student Progress Targets	Progress Results	Met Target?
 70% of pre-kindergarten-3 students will demonstrate growth of at least one level or maintain 75% mastery in literacy by the spring administration on the Core Knowledge assessment. 	 99.3% of students demonstrated growth of one level or maintained mastery. 	Yes
• 70% of Pre-kindergarten-4 students will demonstrate growth of at least one level or maintain 75% mastery in literacy by the spring administration on the Houghton Mifflin Assessment.	 79.9% of students maintained mastery. 	■ Yes
• 50% of kindergarten through second-grade students will demonstrate growth of at least one level or maintain proficiency in literacy by the spring administration on the STAR Early Literacy assessment.	 78.6% of students demonstrated growth of at least one level or maintained proficiency. 	■ Yes
Student Achievement Targets	Achievement Results	Met Target?
 60% of kindergarten through second-grade students will score proficient on the Dynamic Indicators of Basic Early Literacy Skills (DIBELS) assessment. 	 70.2% of students scored proficient. 	Yes
Leading Indicator Targets	Leading Indicator Results	Met Target?
 On average, pre-kindergarten-3 and pre-kindergarten-4 students will attend school 88% of the days. 	■ The average daily attendance was 94.4%.	■ Yes
 On average, kindergarten through second-grade students will attend school 92% of the days. 	■ The average daily attendance was 92.9%.	■ Yes

Mission Specific Targets	Mission Specific Results	Met Target?
 80% of parents surveyed will report being "satisfied" or "highly satisfied" with the school on the end of year survey. 	 95.6% of parents surveyed reported being "satisfied" or "highly satisfied". 	■ Yes
• 65% of first and second-grade students will score at or above average on the Scale in Social Skills Improvement System (SSIS) assessment.	 81.0% of students scored at or above average. 	■ Yes

Targets Met: 8

Targets Missed: 0

Appendix H



April 25, 2013

Davene B. McCarthy White, Board Chair Eagle Academy PCS – Wheeler Road 3400 Wheeler Road, SE Washington, DC 20032

Dear Ms. White:

The Public Charter School Board ("PCSB") conducts Qualitative Site Reviews to gather and document authentic evidence to support our oversight of PCSB schools. According to the School Reform Act § 38-1802.11, the PCSB shall monitor the progress of each school in meeting student academic achievement expectations specified in the charter granted to each particular school. Your school was selected to undergo a QSR during the 2012-2013 school year for the following reason(s):

o School eligible to petition for 10-year Charter Review

Qualitative Site Review Report

On February 12 and February 20, 2013, a Qualitative Site Review ("QSR") team conducted on-site reviews of Eagle Academy PCS - Wheeler Road. The purpose of these on-site reviews is to gauge the extent to which your school's goals and student academic achievement expectations appeared evident in the everyday operations of your school. In order to ascertain this, the QSR team, composed of PCSB staff and consultants, evaluated your classroom teaching using an abridged version of the Charlotte Danielson *Framework for Teaching* observation rubric. The QSR team also conducted focus groups of a random selection of your students, teachers, and administrators. In addition, the QSR team visited a parent event and a Board of Trustees meeting.

Enclosed is the Qualitative Site Review Report based on consideration of the QSR team's observations. You will find that the QSR Report is focused on the following areas: the mission and goals of the school's charter, classroom environments, instructional delivery, meeting the needs of all learners, professional development, and school climate.

We appreciate the assistance and hospitality that you and your staff gave the QSR team in conducting the Qualitative Site Review at Eagle Academy PCS - Wheeler Road. Thank you for your continued cooperation as the PCSB makes every effort to ensure that Eagle Academy PCS is in compliance with its charter.

Sincerely,

Naomi DeVeaux Deputy Director

Enclosures cc: School Leader

CHARTER GOALS

The table below summarizes Eagle Academy PCS's goals and academic achievement expectations as detailed in its charter and subsequent Accountability Plans, and the evidence that the Qualitative Site Review ("QSR") team observed of the school meeting the goal during the Qualitative Site Visit.

Goal	Evidence
Students will demonstrate proficiency in literacy skills.	Students appeared engaged in the many literacy activities that took place during the observations. Students generally appeared comfortable reading and reflecting in class-wide discussion, small-group collaboration, and independent assignments. Classroom observers did not see teachers, however, challenge students to critically think about what they read. Instructional focus was on technical competency and literal comprehension in response to teacher demonstration; that is, a teacher would comprehensively tell the students what they should look for in the story rather than have the students reason their own way through it with reactive guidance from the teacher. Teachers, nonetheless, were committed to student achievement and sought to clarify confusion among the class with regard to literal reading comprehension. There were a few teachers who pushed students to clarify meaning from the story beyond mere description and toward the interpretive (e.g. teacher asked students to make predictions about what would happen in the story). Teachers took advantage of opportunities to illuminate the meaning of technical terms like "compound words."
Students will demonstrate proficiency in numeracy skills.	The QSR team did not observe math instruction due to site visit scheduling issues. Numeracy instruction was observed during several of the "Do Now" activities, and many teachers had mathematical posters and celebrations of success ("2000 Math Problems Answered" and "5 Hours of Practicing Math") posted in and around their rooms.
Students will exhibit age-appropriate social and emotional developmental behaviors.	Teachers had developed and implemented procedures to compel widespread participation (e.g. equity sticks or classroom jobs) and foster students' communication and relationship management skills. Classrooms prominently featured displays of the values to be admired (honesty, pride, discipline) through "character counts" charts. Classroom rules and standards were also posted in most classrooms. For the most part, students were well behaved and engaged in the learning process across different settings, such as a presentation or a small-group project. Misbehavior was promptly remedied, students made efficient transitions as directed, and cleaned up after themselves. The review team observed very few instances of misbehavior.
Attendance rate for all students will exceed 90%.	The QSR team did not review attendance data. Teachers warmly welcomed students who arrived late (e.g., "So glad you're here" instead of "Why are you late?"). The principal stated he promotes taking this approach.

Goal	Evidence
Create and sustain a positive school	All teachers and administrators in the focus groups indicated that they enjoy being at the school. The
culture.	review team observed teachers warmly welcoming students and pronouncing their happiness in seeing
	them succeed. Student work is prominently and widely displayed in classrooms and in the hallways.
	Students could be heard inquiring about each other's day and students in one class were prompted to say
	"good morning" to each other upon entry. A display entitled "Our Hopes and Dreams" that featured each
	student's professional and personal goals for the future was posted in one classroom. Teachers consistently
	maintained a positive attitude, which spread to the students. For example, a teacher referred to her students as "3 rd grade champions"; another as "brilliant" and "smarties." Observers noted that a few teachers strayed
	from the school's norm in encouraging positivity (e.g. a teacher raised her voice when speaking to students;
	another told students she was going to change her name in response to them repeatedly asking for her to
	look at their work).
Parents will participate in the school	Teachers in the focus group said that parental involvement is increasing. At a recent event, a teacher said
community.	four to five parents were expected to attend and twelve came. According to a teacher, "Parents know that
	school is investing in children beyond the basics." The teacher specifically mentioned the STEM program
	and the school's desire to build a swimming pool. The point system for managing student behavior heavily
	involves parent notification. Students receive points for good behavior, which can be taken away for bad,
	and every week, parents are notified of their child's points.
	A PCSB staff member observed a parent event on February 15, 2013. Eagle Academy PCS was holding
	parent-teacher conferences that day. The conferences seemed to be well attended by parents, with a sign in
	sheet stating almost fifty parents had participated.

SCHOOL MISSION

The rubric below was used to summarize the school's performance in aligning its operations with the mission and goals of its charter.

School Mission	Limited	Satisfactory	Proficient	Exemplary
The school's mission and		Day to day operations and		Day to day operations and
educational goals as	day observations as aligned with			
articulated in the charter	mission and educational goals by	and educational goals are	and educational goals are	mission and educational goals
application and	any school stakeholders.	demonstrated by some staff	demonstrated by nearly all staff	are demonstrated by students
subsequent amendments		members.	members.	throughout the school building.
are implemented in the				
day to day operations of				
The Board and school	Administrators and Board	Administrators and Board	Administrators and Board	All key administrators and
administrators govern	members demonstrate a limited	members demonstrate an	members demonstrate a good	Board members demonstrate an
and manage in a manner	understanding of the school's	adequate understanding of the	understanding of the school's	excellent understanding of the
consistent with the	design. Evidence of its use in the	school's design. There is	design. There is evidence that	school's design. There is
school's design and		evidence that understanding of		significant evidence that
mission.	the school is substantially	the design is sometimes used to	used to effectively manage and	understanding of the design is
	lacking.	effectively manage and govern	govern the school.	used to effectively manage and
The school's curriculum	School curriculum and	School curriculum and	School curriculum and	School curriculum and
and instruction are	instruction are not aligned with	instruction are aligned with the	instruction are aligned with the	instruction are aligned with the
aligned with the school's	the mission and educational	mission and educational goals	mission and educational goals	mission and educational goals
mission and educational	goals and/or are utilized in	and are utilized in some	and are utilized in most	and are utilized in all
The school has met or is	The school demonstrates limited	The school demonstrates	The school demonstrates	The school demonstrates
making progress toward	evidence of progress towards	adequate evidence of progress	proficient evidence of progress	exemplary evidence of progress
meeting the educational	monitoring and making progress	towards monitoring and making	towards monitoring and making	towards monitoring and making
goals of its charter.	towards few of the goals of its	progress towards some of the	progress towards most of the	progress towards all of the goals
	charter.	goals of its charter.	goals of its charter.	of its charter.

School Mission Summary

According to its charter application, the mission of Eagle Academy PCS is to have each student ready socially, emotionally, personally, and academically to succeed in elementary school.

Gathering and documenting evidence of the school's success in fulfilling this mission, as clarified by its goals, served as the ultimate purpose of the on-site reviews. The on-site reviews consisted of a full-day scheduled observation on February 20, 2013, and a half-day unscheduled observation on February 12, 2013. During these school day visits, the QSR team observed

individual classes in session and the school climate in general. In addition, the QSR team conducted separate focus group questioning of students, teachers, and administrators. The on-site reviews also included visits to a Board of Trustees meeting and a parent meeting.

Overall, the school appeared proficient in aligning its operations with its mission, based on assessment of the following elements: day-to-day operations, administrative governance, curriculum and instruction, and the ultimate progress made.

In the administrator focus group, the principal emphasized experiential learning as integral to the school's mission. The QSR team observed experiential learning in various "centers" in each classroom, where students practiced both literacy and numeracy skills via hands-on learning activities. During classroom observations, the review team saw connections of content to student daily life occurring in several classrooms during "sharing-out" sessions and class discussion. In the focus group, the principal also stressed a commitment to higher order learning, yet questioning observed by teachers often did not call for any critical thinking. Instead, the review team observed questioning solely describing what was happening or focused on memorizing a method of problem solving. The administrator focus group indicated that the school employs instructional coaches who assist in interpreting the data from weekly assessments. This response was echoed in the teacher focus group, where teachers described how they used data to differentiate their lesson plans for groups of students with varying abilities. The principal stated that the lesson plan template is tailored to compel differentiation. However, the QSR team did not observe strong examples of differentiation in the classes observed. Some students could have been challenged more or directed to another task once they had completed the current one. Teachers in the focus group stated that part of the mission is to provide an education experience for the *whole child*. While thoughtful, detailed attention was given to behavioral development, (e.g. getting along with each other, following directions), less time was spent on rigorous instruction, with lessons instead centered on rote memorization and literate description.

In a review of first and second quarter Board of Trustees meeting minutes, the QSR team did not discover evidence of attention given to assessing whether activities were aligning with the school's mission in practice. Students in the focus group praised their new principal for wanting them to do well and caring about their health ("He wants us to eat food that is good for us"). In the administrator focus group, one administrator said, "We really believe all students can learn and should be held to high expectations. It's all about our mission – giving our students the best opportunity to learn and be successful. We use all our data and progress monitoring to do this."

On March 20, 2013, a PCSB staff member attended Eagle's Board of Trustees meeting. Thirteen board members attended the meeting, constituting a quorum, and six staff members were also present. According to school leadership, the board supports the school's mission by assuring that budget allocations provide the resources to assist the school in providing services to children. The board members discussed the financial report. Additionally the principals from both Eagle PCS campuses discussed academics,

attendance, and parent participation to update the recruitment and re-enrollment efforts.	ne board members. The executive director and princip	oals also gave an update on
Qualitative Site Review Report	Fagle Academy PCS - Wheeler Road	April 24, 2013

CLASSROOM ENVIRONMENTS

 $\label{thm:continuous} \textit{The rubric below was used to assess the school's performance regarding its classroom environments.}$

Class Environment	Limited	Satisfactory	Proficient	Exemplary
Creating an Environment of Respect and Rapport	Classroom interactions, both between the teacher and students and among students, are negative or inappropriate and characterized by sarcasm, putdowns, or conflict	Classroom interactions are generally appropriate and free from conflict but may be characterized by occasional displays of insensitivity.	Classroom interactions reflect general warmth and caring, and are respectful of the cultural and developmental differences among groups of students.	Classroom interactions are highly respectful, reflecting genuine warmth and caring toward individuals. Students themselves ensure maintenance of high levels of civility among member of the class.
Establishing a Culture for Learning	The classroom does not represent a culture for learning and is characterized by low teacher commitment to the subject, low expectations for student achievement, and little student pride in work.	The classroom environment reflects only a minimal culture for learning, with only modest or inconsistent expectations for student achievement, little teacher commitment to the subject, and little student pride in work. Both teacher and students are performing at the minimal level to "get by."	The classroom environment represents a genuine culture for learning, with commitment to the subject on the part of both teacher and students, high expectations for student achievement, and student pride in work.	Students assumes much of the responsibility for establishing a culture for learning in the classroom by taking pride in their work, initiating improvements to their products, and holding the work to the highest standard. Teacher demonstrates as passionate commitment to the subject.
Managing Classroom Procedures	Classroom routines and procedures are either nonexistent or inefficient, resulting in the loss of much instruction time.	Classroom routines and procedures have been established but function unevenly or inconsistently, with some loss of instruction time.	Classroom routines and procedures have been established and function smoothly for the most part, with little loss of instruction time.	Classroom routines and procedures are seamless in their operation, and students assume considerable responsibility for their smooth functioning.
Managing Student Behavior	Student behavior is poor, with no clear expectations, no monitoring of student behavior, and inappropriate response to student misbehavior.	Teacher makes an effort to establish standards of conduct for students, monitor student behavior, and respond to student misbehavior, but these efforts are not always successful.	Teacher is aware of student behavior, has established clear standards of conduct, and responds to student misbehavior in ways that are appropriate and respectful of the students.	Student behavior is entirely appropriate, with evidence of student participation in setting expectations and monitoring behavior. Teacher's monitoring of student behavior is subtle and preventive, and teachers' response to student misbehavior is sensitive to individual student needs.

Class				
Environment	Limited	Satisfactory	Proficient	Exemplary
Organizing	Teacher makes poor use of the	Teacher's classroom is safe, and	Teacher's classroom is safe, and	Teacher's classroom is safe, and
Physical	physical environment, resulting in	essential learning is accessible to	learning is accessible to all	students contribute to ensuring
Space	unsafe or inaccessible conditions	all students, but the furniture	students; teacher uses physical	that the physical environment
	for some students or a serious	arrangement only partially	resources well and ensures that	supports the learning of all
	mismatch between the furniture	supports the learning activities.	the arrangement of furniture	students.
	arrangement and the lesson		supports the learning activities.	
	activities.			

Classroom Environments Summary

Overall, the classrooms observed were mostly proficient in establishing strong classroom environments, based on the QSR team's assessment of the following elements: creating an environment of respect and rapport, establishing a culture of learning, managing classroom procedures, managing student behavior, and organizing physical space.

Almost all of the observed classrooms were proficient or exemplary in creating an environment of respect. Most teachers fostered an atmosphere of positivity (e.g. "Excellent sentence. I love that sentence"), courtesy (e.g. the teacher encouraged students to say "good morning" to each other upon entering the classroom) and encouraging when confronting problems (e.g. the teacher told the students to "kiss your brain for doing a wonderful job" after a student performed well). Nearly all teacher-to-student interactions were appropriate in content and delivery. Teachers frequently used endearing terms in referring to students (e.g. dear, honey, my friends). Teachers called out good behavior instead of bad; for example, a teacher said, "I like the way you are all still sitting so nicely and paying attention." In the student focus group, the students stated that they like their teachers because they care about them. Most student-to-student interactions were on-topic, respectful, and characterized by sharing, with little need for teacher intervention. Cultural and developmental differences were not sources of disrespect. Students were observed clapping for each other when a correct answer was given. There were even a few instances where students promoted civility between themselves, such as a student saying to another, "Please be quiet. The teacher is trying to talk to us." There were a few instances of student-to-student disrespect where students would tell each other to "shut up"; however, teachers tended to use these indiscretions as teachable moments, e.g., "What's another thing you can say to someone if they are bothering you?" Some students in the focus group mentioned other students had been mean to them, but this seemed rare during the classroom visits.

Approximately 80% of the observed classrooms were proficient or exemplary in establishing a culture of learning. Nearly all teachers appeared committed to helping the students develop intellectually and socially ("I know you can get this. Let's try again!"). Teachers instilled pride in their students over their work. Certificates of Achievement were posted in some classrooms celebrating academic

goals reached by the students. The review team observed objectives posted on classroom whiteboards. Student work prominently decorated the classrooms walls and teachers encouraged students to do their best.

Almost all of the observed classrooms were proficient or exemplary in managing classroom procedures. Classroom procedures were apparent in most classes from the start; for example, students were expected to put bags and lunches in the cubby area and fill in the "Check In" sheet with their names. Teachers were dedicated to keeping students focused and energized (a teacher clapped to get students immediate attention, or led the class in "wiggles" to wiggle out the distractions); maintaining order ("Eyes watching, ears listening, voices quiet bodies still"); and encouraging widespread and full participation (each student was assigned a "job" in the discussion). Teachers rewarded steadfast compliance by allowing students to select a game to play (such as a "Freeze Dance" game) or to discuss topics relevant to the lesson that were of particular interest to them. Transitions within class and between classes were observed to be close to seamless, with little loss of instructional time. Procedures were not uniform across classes but teachers used techniques that worked. In the student focus group, students expressed that they appreciated the way teachers got them to want to learn.

Almost every observed classroom was proficient or exemplary in managing student behavior. Most teachers clearly communicated behavioral standards to the students and carefully monitored them by circulating around the room. Classrooms had behavior expectations posted on the walls. Teachers promoted the positives of being a good person and working hard ("Thank you so much to my friends who are looking at me. That shows me you are paying attention.") Like the general classroom procedures, teachers used their own styles and techniques to influence student behavior. Minimal misbehavior was observed. A few instances of disruption and noncompliance arose, but these were exceptions rather than the rule.

Almost all of the observed classrooms were proficient or exemplary in organizing physical space. Classrooms were safe and were arranged to accommodate interaction between students. Physical space was designed for multiple types of instruction: whole group, small group, and individual work. Each table had work organizers on the back of the chairs. In the center of the tables were caddies for materials. Classrooms had a print-rich environment and cozy furniture that encouraged reading. The review team observed SmartBoards, iPads with headphones, and computers in use by staff and students. However, each member of the QSR team identified at least one classroom that was disorganized and haphazardly put together, featured disheveled stacks of paper, not enough space for moving around comfortably, or lack of sufficient storage. Additionally, one of the inclusion classrooms appeared too small to house the teacher and students in the room.

INSTRUCTIONAL DELIVERY

 $\label{thm:condition} \textit{The below rubric was used to summarize the school's performance regarding instructional delivery}.$

Instructional Delivery	Limited	Satisfactory	Proficient	Exemplary
Communicating with Students	Teacher's oral and written communication contains errors or is unclear or inappropriate to students. Teacher's purpose in a lesson or unit is unclear to students. Teacher's explanation of the content is unclear or confusing or uses inappropriate language.	Teacher's oral and written communication contains no errors, but may not be completely appropriate or may require further explanations to avoid confusion. Teacher attempts to explain the instructional purpose, with limited success. Teacher's explanation of the content is uneven; some is done skillfully, but other portions are difficult to follow.	Teacher communicates clearly and accurately to students both orally and in writing. Teacher's purpose for the lesson or unit is clear, including where it is situation within broader learning. Teacher's explanation of content is appropriate and connects with students' knowledge and experience.	Teacher's oral and written communication is clear and expressive, anticipating possible student misconceptions. Makes the purpose of the lesson or unit clear, including where it is situated within broader learning, linking purpose to student interests. Explanation of content is imaginative, and connects with students' knowledge and experience. Students contribute to explaining concepts to their peers.
Using Questioning and Discussion Techniques	Teacher makes poor use of questioning and discussion techniques, with low-level questions, limited student participation, and little true discussion.	Teacher's use of questioning and discussion techniques is uneven with some high-level question; attempts at true discussion; moderate student participation.	Teacher's use of questioning and discussion techniques reflects high-level questions, true discussion, and full participation by all students.	Students formulate may of the high-level questions and assume responsibility for the participation of all students in the discussion.
Engaging Students in Learning	Students are not at all intellectually engaged in significant learning, as a result of inappropriate activities or materials, poor representations of content, or lack of lesson structure.	Students are intellectually engaged only partially, resulting from activities or materials or uneven quality, inconsistent representation of content or uneven structure of pacing.	Students are intellectually engaged throughout the lesson, with appropriate activities and materials, instructive representations of content, and suitable structure and pacing of the lesson.	Students are highly engaged throughout the lesson and make material contribution to the representation of content, the activities, and the materials. The structure and pacing of the lesson allow for student reflection and closure.

Instructional				
Delivery	Limited	Satisfactory	Proficient	Exemplary
Using	Students are unaware of criteria	Students know some of the	Students are fully aware of the	Students are fully aware of the
Assessment in	and performance standards by	criteria and performance	criteria and performance	criteria and standards by which
Instruction	which their work will be	standards by which their work	standards by which their work	their work will be evaluated,
	evaluated, and do not engage in	will be evaluated, and	will be evaluated, and frequently	have contributed to the
	self-assessment or monitoring.	occasionally assess the quality of	assess and monitor the quality of	development of the criteria,
	Teacher does not monitor student	their own work against the	their own work against the	frequently assess and monitor the
	learning in the curriculum, and	assessment criteria and	assessment criteria and	quality of their own work against
	feedback to students is of poor	performance standards. Teacher	performance standards. Teacher	the assessment criteria and
	quality and in an untimely	monitors the progress of the	monitors the progress of groups	performance standards, and
	manner.	class as a whole but elicits no	of students in the curriculum,	make active use of that
		diagnostic information; feedback	making limited use of diagnostic	information in their learning.
		to students is uneven and	prompts to elicit information;	Teacher actively and
		inconsistent in its timeliness.	feedback is timely, consistent,	systematically elicits diagnostic
			and of high quality.	information from individual
				students regarding understanding
				and monitors progress of
				individual students; feedback is
				timely, high quality, and students
				use feedback in their learning.
Demonstrating	Teacher adheres to the	Teacher demonstrates moderate	Teacher seeks ways to ensure	Teacher is highly responsive to
Flexibility and	instruction plan in spite of	flexibility and responsiveness to	successful learning for all	students' interests and questions,
Responsiveness	evidence of poor student	students' needs and interests, and	students, making adjustments as	making major lesson adjustments
	understanding or of students'	seeks to ensure success of all	needed to instruction plans and	if necessary, and persists in
	lack of interest, and fails to	students.	responding to student interest	ensuring the success of all
	respond to students' questions;		and questions.	students.
	teacher assumes no			
	responsibility for students'			
	failure.			

Instructional Delivery Summary

Overall, the teachers observed were rated either satisfactory or proficient (roughly 50% each) regarding instructional delivery, based on assessment of the following elements: communicating with students, using questioning and discussion techniques, engaging students in learning, using assessment in instruction, and demonstrating flexibility.

Almost all of the observed classrooms were proficient or exemplary in communication with students. Most teachers were articulate in their instruction and questioning, trying different paths to comprehension upon recognition of confusion (rephrasing questions to model correct sentence structure; "sight words"). Most information conveyed was accurate in terms of content and grammar. Many teachers announced the objectives for the lesson at the beginning of the class. In several instances, teachers expressly connected the new material with previously covered material to allow for a more vivid perspective on the value of the lesson's information and skills. Teacher efforts to connect material with student experience and interests were evidenced by consistent, widespread student engagement. Procedural directions were clearly explained for all learners (in one case, directions were specifically tailored for a non-verbal student) such that they understood how to complete activities, if not also why they were doing them. Since activities were frequently interactive and teachers were skilled in facilitating cooperation, students at times helped explain concepts to one another.

Approximately 40% of teachers observed scored proficient or exemplary in questioning and discussion techniques. Although teachers were effective in promoting student engagement through comforting praise and underscoring the value of participation, the questions themselves tended to be low-level, not calling for critical thinking. Discussions were mostly teacher focused with students participating only when they were called upon. Most questions were low-level and designed to determine students' memorization competency. Questions were concerned with "the what" and not the why or how. A few teachers did compel analysis of information rather than merely seeking repetition of what the teacher said (e.g. "Why do you need to explain it? Is that relevant? Why is that important?").

Half of the classrooms observed scored satisfactory in engaging students in learning, with the other half being rated proficient. Most students were engaged in the lesson and contributed to discussion by either volunteering or responding to the teacher when called upon. Students competently worked in several instructive settings: class wide discussion, group work, independently, and turn and talk.

In using assessment in instruction, three-quarters of the classrooms observed scored satisfactory. Most teachers assessed student understanding by asking questions and then gauging student particular responses and general reactions. Teachers observed used thumbs up/down, verbal quizzes, and written responses. During independent assignments or group work, teachers would circulate around the room and check in with each student regarding their progress and testing their understanding by posing questions about their responses. In these interactions, teachers gave direct feedback about what students were doing well and what they could improve. In some classes, however, teachers only asked questions of groups or the class as a whole without creating opportunities for individual assessment. Self-assessment was rare; rubrics were not observed.

Most of the classrooms observed scored satisfactory in demonstrating flexibility. Although teachers and administrators in the focus groups stated that teachers differentiated their lesson plans to accommodate both higher-performing and lower-performing students, such efforts were not apparent in practice in the observed classes. Most teachers were effective in motivating different types of

students (shy, apathetic, frustrated) and implemented their lessons with confidence in purpose and know-how. As the teacher and assistant walked around helping students, there were several instances of students taking a different path than assigned. Instead of the teachers immediately redirecting, they allowed students to explore.

MEETING THE NEEDS OF ALL LEARNERS

The rubric below was used to summarize the school's performance regarding meeting the needs of all learners during the on-site reviews.

All Learners'	Limited	Catiafaatawa	Proficient	Evanulany
The school	The school has implemented a	Satisfactory The school has implemented	The school has implemented	Exemplary The school has implemented
has	limited number of programs to	programs and provided adequate	special programs and provided	research- based and/or special
strategies in	help students who are struggling	resources to help students who are	significant resources to help	programs and provided a full
place to	academically to meet school	struggling academically to meet	students who are struggling	complement of resources to help
meet the	goals. Resources for such	school goals. Based on individual	academically to meet school	students who are struggling
needs of	programs are marginal; or the	needs, student participation is	goals. Based on individual needs,	academically to meet school
students at	programs experience low	moderate.	student participation is moderate	goals. Based on individual needs,
risk of	participation given the students'	moderate.	to high.	student participation is high.
academic	needs.		to mgn.	student participation is high.
foilme	necus.			
The school	The school has a program in	The school has a program in	The school has a successful	The school has a successful
has	place to meet the needs of	place to meet the needs of	program in place to meet the	program(s) in place to meet the
strategies in	English Language Learners	English Language Learners who	needs of English Language	needs of any English Language
place to	who enroll at the school. In	enroll at the school. The services	Learners who enroll at the school.	Learners who enroll at the
meet the	order to comply with federal	are in keeping with federal	The services are in keeping with	school. The services are in
needs of	regulations, however, the	regulations, which include	federal standards for sufficient	keeping with, and in some ways,
English	program could benefit from	sufficient staffing with requisite	staffing with requisite training,	exceed federal standards for
Language	increased staffing, improved	training and resources.	qualifications and resources.	staffing with requisite training,
Learners	staff qualifications and/or			qualifications and resources.
("ELLs").	additional resources.			

Meeting the Needs of All Learners Summary

The teachers in the focus group stated the school has "an excellent inclusion model" to meet the needs of all learners. During the observations, it was difficult to tell which students have IEPs, as well as which teacher was the special education teacher and which was the general education teacher in a classroom. Administrators in the focus group said many general education teachers had dual certifications. Additionally, administrators, coaches, and teachers spoke about the focus on differentiation in planning and instructing; however, this differentiation was not necessarily evident in the QSR team's classroom observations. The campus also provides three self-contained classrooms to meet the needs of students with more severe disabilities. Two of the self-contained classrooms were observed, and observers noted drastically different environments. One room was large, with three adults guiding students at individualized stations. The other self-contained classroom was extremely small, with only one adult providing instruction. The QSR

team was concerned about the small space of this room and asked the PCSB special education specialist to conduct a second review.

The school has five English language learners (ELLs). The special education lead for the 2nd and 3rd grade works with the ELs. The school attempts to make the families feel welcomed and encourage participation by providing report cards in Spanish.

PROFESSIONAL DEVELOPMENT

The rubric below was used to summarize the school's performance in promoting professional development.

Professional Development		Satisfactory	Proficient	Exemplary
Time is made available throughout the year.	The school offers very few professional development days throughout the school year, and teachers indicate that they do not have enough time for ongoing professional development and planning.	The school offers several professional development activities throughout the school year, although teachers indicate they could use more time for planning.	The school day and the annual calendar reflect a strong focus on professional development and planning. Most teachers agree that they are given sufficient time for professional development and planning.	The school day and the annual calendar reflect a high priority given to professional development and planning. All teachers agree that they are given sufficient time for a variety of professional development opportunities and planning.
Extra support is in place for novice teachers.	The school offers limited formal or informal support and guidance for novice teachers. These teachers do not think that the support is adequate.	The school offers formal or informal support and guidance to novice teachers. These teachers think that the support is adequate.	The school has implemented a support system that is effective in meeting the needs of novice teachers.	The school has implemented a highly structured support system that is highly effective in meeting the needs of novice teachers.

Professional Development Summary

According to the administrator and teacher focus groups, professional development takes place four days a week in the form of a common planning period, with additional professional development opportunities at least once a month, and Saturday workshops as needed. Teachers indicated that professional development is usually centered around an area in which they feel they need support. The administration encourages teachers to attend OSSE trainings, and supports teachers earning additional degrees through tuition reimbursement. Aids/assistants are part of the summer institute for additional professional development and are also eligible for tuition reimbursement. Teachers also stated that instructional coaches, which the school has had for three years now, assist with lesson planning. Additionally, all teachers participate in a week-long retreat at the beginning of the school year in which they are divided for collaboration by grade level and content area.

Administrators in the focus group talked about how there are cameras in each classroom so instructional coaches can review teacher performance and offer ways to improve. Teachers are also expected to review them independently.

SCHOOL CLIMATE

The rubric below was used to summarize the school's performance regarding school climate.

School Climate	Limited	Satisfactory	Proficient	Exemplary
The school	The school's disciplinary	The school's discipline policies	The school's discipline policies	The school's discipline policies
is a safe and	policies and practices are not	and practices are adequately	and practices are clearly	and practices are clearly
orderly	well-articulated or understood	articulated and understood by	articulated and understood by	articulated and understood by
learning	by most of the staff, students,	the administration and by most	the administration, staff,	the administration, staff,
environment	and parents. Such policies and	of the staff, students and	students and parents. Such	students and parents. Such
for students.	practices are partially	parents. Such policies and	policies and practices are	policies and practices are fully
	implemented due to the lack of	practices may not be fully	consistently implemented,	implemented by students and
	clarity or understanding and, as	implemented, due to a lack of	providing for a safe and orderly	staff, providing for a
	a result, the learning	clarity or understanding. The	learning environment.	consistently safe and orderly
	environment provides limited	learning environment,		learning environment.

School Climate Summary

Overall, the school appeared to be a safe and orderly learning environment. There are several security guards at the school, all of whom appear to have cordial relationships with students. Students in the focus group all said they feel safe at school due to the presence of the security guards and the calming impact of teachers. Three students mentioned other students in their classes were "mean," or had done "bad things" but blamed it on other people and got away with it. The QSR team did not observe any instances of such misbehavior.

Appendix I



April 25, 2013

Davene B. McCarthy White, Board Chair Eagle Academy PCS – New Jersey Avenue 1017 New Jersey Avenue SE Washington, DC 20003

Dear Ms. White:

The Public Charter School Board (PCSB) conducts Qualitative Site Reviews to gather and document authentic evidence to support the oversight of PCSB schools. According to the School Reform Act § 38-1802.11, PCSB shall monitor the progress of each school in meeting student academic achievement expectations specified in the charter granted to such school. Your school was selected to undergo a Qualitative Site Review during the 2012-13 school year for the following reason(s):

o School eligible for 10-year Charter Review

Qualitative Site Review Report

On February 15 and 21, 2013 a Qualitative Site Review team conducted on-site reviews of Eagle Academy PCS – New Jersey Avenue Campus. The purpose of the site review is for PCSB to gauge the extent to which the school's goals and student academic achievement expectations were evident in the everyday operations of the public charter school. To ascertain this, PCSB staff and consultants evaluated your classroom teaching by using an abridged version of the Charlotte Danielson's *Framework for Teaching* observation rubric. We also visited a board meeting, a parent event, and conducted focus groups with a random selection of students, a group of teachers, and your administrators.

Enclosed is the team's report. You will find that the Qualitative Site Review Report is focused primarily on the following areas: mission/goals of the school's charter, classroom environments, instructional delivery, meeting the needs of all learners, professional development, and school climate.

We appreciate the assistance and hospitality that you and your staff gave the monitoring team in conducting the Qualitative Site Review at Eagle Academy PCS – New Jersey Ave. Thank you for your continued cooperation as the PCSB makes every effort to ensure that Eagle Academy PCS is in compliance with its charter.

Sincerely,

Naomi DeVeaux Deputy Director

Enclosures cc: School Leader

CHARTER GOALS

This table summarizes the goals that Eagle Academy PCS contracted to in its charter and the evidence that the Qualitative Site Review ("QSR") team observed of the school meeting the goal during the Qualitative Site Visit.

Goal	Evidence
Students will demonstrate proficiency in literacy skills.	In classroom observations, teachers engaged students in activities that focused on
	listening and comprehension skills, word identification, vocabulary and phonics.
	Students were required to identify, write, and make the sound of a selected letter from
	the alphabet as well as say words that begin with the letter. Some students used
	manipulatives such as popsicle sticks to make the letter. When reading stories during
	circle time, teachers used questioning and discussion techniques to assess students'
	listening and comprehension skills. During one observation, students were asked to
	identify different elements of a book, such as the author, illustrator, title and title
	page. All classrooms had word walls that were used to introduce students to
	vocabulary words and in some classes, many objects were labeled to assist students
	with learning words.
Students will demonstrate proficiency in numeracy skills.	Review team members observed students working at different centers in mathematics
	classrooms. Each classroom had a math center and expectations for learning and
	activities were posted. Instructional aides provided small group and individualized
	attention to students and assisted them in categorizing activities where they were
	sorting different objects according to size or shape, learning to identify and write
	numbers, or learning to count by using one-to-one correspondence. Teachers taught
	beginning addition by having students make equations using numbers and pictures.
Students will exhibit age-appropriate social and emotional developmental behaviors.	The students in the classrooms observed were generally well behaved and engaged in
	the lessons. According to the administrators, the school uses the Second Step
	Curriculum to foster social and emotional skill development; the tool is intended to
	teach self-regulation and executive function skills. The school also conducts socio-
	emotional assessments twice per year, though these were not observed by the QSR
	team. A part time clinician from the Department of Mental provides play therapy for
	identified students.
Attendance rate for all students will exceed 90%.	The QSR team did not review attendance data as part of the review.
Create and sustain a positive school climate.	The QSR team noted warm, caring, and academically engaging relationships between
	students and teachers in brightly lit and well-organized classrooms. The school
	administrators described its program of recognizing students for academic and
	behavior achievements. However, at the time of the review, the principal had recently
	left and a new interim principal had just started. There was also evidence of high
	teacher turnover, both of which indicate that the school climate is unstable.

Goal	Evidence
Parents will participate in the school community.	According to the administrators, the school conducts a parent satisfaction survey and works to build an ongoing rapport with parents. The school holds four or five parent
	events per year, including literacy and mathematics nights, a science fair, and holiday programs. The school also conducts parent workshops once per month through a
	Department of Education grant. Teachers said that they strive to incorporate parent feedback in their work with students, and formally communicate student progress to
	parents every nine weeks.
	A PCSB staff member observed parent-teacher conferences on February 15, 2013. A sign-in sheet showed almost fifty parents had participated.

SCHOOL MISSION

This rubric summarizes the school's performance on aligning its operations with the mission and goals of its charter.

School Mission	Limited	Satisfactory	Proficient	Exemplary
The school's mission and	Limited observations of day to day		Day to day operations and activities	
educational goals as	observations as aligned with	as aligned with mission and	as aligned with mission and	as aligned with the mission and
articulated in the charter	mission and educational goals by	educational goals are demonstrated	educational goals are demonstrated	educational goals are demonstrated
	any school stakeholders.	by some staff members.	by nearly all staff members.	by students throughout the school
amendments are				building.
implemented in the day to				
day operations of the school.				
manage in a manner consistent with the school's design and mission.	Administrators and Board members demonstrate a limited understanding of the school's design. Evidence of its use in the management and governance of the school is substantially lacking.	demonstrate an adequate understanding of the school's design. There is evidence that	of the school's design. There is evidence that understanding of the design is used to effectively manage and govern the school.	All key administrators and Board members demonstrate an excellent understanding of the school's design. There is significant evidence that understanding of the design is used to effectively manage and govern the school.
and instruction are aligned with the school's mission	School curriculum and instruction are not aligned with the mission and educational goals and/or are utilized in limited/no classrooms.	School curriculum and instruction are aligned with the mission and educational goals and are utilized in some classrooms.	are aligned with the mission and educational goals and are utilized	School curriculum and instruction are aligned with the mission and educational goals and are utilized in all classrooms.
	The school demonstrates limited evidence of progress towards monitoring and making progress towards few of the goals of its charter.	The school demonstrates adequate evidence of progress towards monitoring and making progress towards some of the goals of its charter.	monitoring and making progress towards most of the goals of its	The school demonstrates exemplary evidence of progress towards monitoring and making progress towards all of the goals of its charter.

School Mission Summary

According to its charter, the mission of Eagle Academy PCS is to have each student ready socially, emotionally, personally, and academically to succeed in elementary school.

The QSR team found students to be engaged in rich learning experiences with high-level curricula. Students were encouraged to become creative problem-solvers through techniques like inquiry-based learning and the opportunity to choose learning centers and activities. The

curriculum is aligned to the Common Core State Standards and is intended to support socio-emotional learning. The school leadership considers Eagle Academy PCS – New Jersey Ave a "full service school," providing additional non-academic services based on needs identified by parents and teachers. The school has a full time occupational and physical therapists, and a behavior intervention specialist providing services to students.

In classroom observations, the QSR team noted that the teachers observed generally scored well on the elements of the rubric related to creating a good social environment for students: all of the teachers observed were proficient or exemplary on Environment of Respect, Organizing Physical Space, and Communicating with Students. The QSR team noted warm, caring, and academically engaging relationships between students and teachers in brightly lit and well-organized classrooms. However, the teachers were less successful at providing a rigorous academic program: just over half of teachers (57%) were proficient in Using Questioning and Discussion Techniques and Using Assessment in Instruction, techniques specifically cited by Eagle Academy PCS's leadership team as key observable elements of the mission's implementation in everyday operations. School leadership stated that the QSR team would observe differentiated instruction in classrooms, which was supported through ongoing, individualized and small group instruction. During the observations, the QSR team observed mostly whole-group instruction with some class discussions. Additionally, there were little to no examples of assessment of students observed throughout the classrooms. The leadership team also cited an interdisciplinary approach to integrating arts instruction across the curriculum, but the QSR team was unable to observe this in practice.

The administrator focus group participants indicated that the school is working to improve teacher satisfaction, but the QSR team noted a high turnover rate. The school provides bonus pay and conducts a teacher appreciation week. However, teachers in the focus group indicated frustration with the school's constant technological problems and concerns about insufficient reading materials to support student learning and centers. Apparently, the school has previously provided expense reimbursements for teachers to acquire additional instructional materials, but, by February, this has not yet been available for this school year. The school leadership said that video cameras were being installed in every classroom to support teacher observation and professional development; the teacher focus group participants did not discuss their opinions on this policy.

According to school leadership, the board supports the school's mission by assuring that budget allocations provide the resources to assist the school in providing services to children, the board attends school-sponsored events. On March 20, 2013 a PCSB staff member attended Eagle's Board of Trustees meeting. Thirteen board members attended the meeting, constituting a quorum. Six staff members were also present. The meeting agenda items included the following:

- Minutes from previous meeting to be approved
- Financial report
- Executive Director's report
- Principals report for Wheeler Road and NJ Avenue campus which included:

- o Academic
- o Attendance
- o Re-enrollment and recruitment events
- o Increasing parent participation for 2013-14 school year

CLASSROOM ENVIRONMENTS

This rubric summarizes the school's performance on the Classroom Environments elements of the rubric during the scheduled and unscheduled visits.

Class Environment	Limited	Satisfactory	Proficient	Exemplary
Creating an Environment of Respect and Rapport	Classroom interactions, both between the teacher and students and among students, are negative or inappropriate and characterized by sarcasm, putdowns, or conflict	Classroom interactions are generally appropriate and free from conflict but may be characterized by occasional displays of insensitivity.	Classroom interactions reflect general warmth and caring, and are respectful of the cultural and developmental differences among groups of students.	Classroom interactions are highly respectful, reflecting genuine warmth and caring toward individuals. Students themselves ensure maintenance of high levels of civility among member of the class.
Establishing a Culture for Learning	The classroom does not represent a culture for learning and is characterized by low teacher commitment to the subject, low expectations for student achievement, and little student pride in work.	The classroom environment reflects only a minimal culture for learning, with only modest or inconsistent expectations for student achievement, little teacher commitment to the subject, and little student pride in work. Both teacher and students are performing at the minimal level to "get by."	The classroom environment represents a genuine culture for learning, with commitment to the subject on the part of both teacher and students, high expectations for student achievement, and student pride in work.	Students assumes much of the responsibility for establishing a culture for learning in the classroom by taking pride in their work, initiating improvements to their products, and holding the work to the highest standard. Teacher demonstrates as passionate commitment to the subject.
Managing Classroom Procedures	Classroom routines and procedures are either nonexistent or inefficient, resulting in the loss of much instruction time.	Classroom routines and procedures have been established but function unevenly or inconsistently, with some loss of instruction time.	Classroom routines and procedures have been established and function smoothly for the most part, with little loss of instruction time.	Classroom routines and procedures are seamless in their operation, and students assume considerable responsibility for their smooth functioning.
Managing Student Behavior	Student behavior is poor, with no clear expectations, no monitoring of student behavior, and inappropriate response to student misbehavior.	Teacher makes an effort to establish standards of conduct for students, monitor student behavior, and respond to student misbehavior, but these efforts are not always successful.	Teacher is aware of student behavior, has established clear standards of conduct, and responds to student misbehavior in ways that are appropriate and respectful of the students.	Student behavior is entirely appropriate, with evidence of student participation in setting expectations and monitoring behavior. Teacher's monitoring of student behavior is subtle and preventive, and teachers' response to student misbehavior is sensitive to individual student needs.

Class Environment	Limited	Satisfactory	Proficient	Exemplary
Organizing Physical Space	Teacher makes poor use of the physical environment, resulting in unsafe or inaccessible conditions for some students or a serious mismatch between the furniture arrangement and the lesson activities.	Teacher's classroom is safe, and essential learning is accessible to all students, but the furniture arrangement only partially supports the learning activities.	Teacher's classroom is safe, and learning is accessible to all students; teacher uses physical resources well and ensures that the arrangement of furniture supports the learning activities.	Teacher's classroom is safe, and students contribute to ensuring that the physical environment supports the learning of all students.

Classroom Environments Summary

Almost 90% of all classroom observations scored proficient or exemplary on elements of the Classroom Environment Rubric, which includes five elements: Environment of Respect, Culture of Learning, Managing Classroom Procedures, Managing Student Behavior, and Organization of Physical Space.

All of the classrooms observed scored proficient or exemplary on Environment of Respect, with most being rated as "proficient." During the QSR team's observations, students and teachers were mutually respectful; teachers welcomed each student individually and apologized when classroom procedures did not conform to students' expectations. Students smiled during lessons, gave each other high fives as encouragement, and helped each other move between learning centers.

Eighty-five percent of the teachers observed scored proficient or exemplary on Culture of Learning. The QSR team observed teachers clearly setting learning expectations with SWBAT (Students will be able to...) and orally; in one case, when the written expectations were complex, the teacher translated them into student-friendly terms. Teachers congratulated students on displaying their learning and reminded them of the importance of the lesson. The QSR team observed "exciting word" posters, pride walls, and student achievement data trackers posted in classrooms.

Eighty-five percent of the teachers observed scored proficient or exemplary on Managing Classroom Procedures. Classroom transitions were managed in a timely and efficient manner. Class rules were simple, clearly posted, and generally consistent across classrooms. In several classrooms, the QSR team observed students signing in to the classroom when they arrived. Teachers used hand signals, claps, thumbs up/thumbs down, and chants in engaging students and transitioning between activities. In one classroom, the QSR team observed a student reminding another student to join the carpet circle for morning meeting. In the teacher focus group, the QSR team learned that teachers are concerned about insufficient reading materials to support student learning and centers, though the teachers reported that the school has been investing in additional books.

Seventy-one percent of the teachers observed were rated as proficient or exemplary in Managing Student Behavior. Many teachers proactively managed student behavior by constantly surveying the room, moving between students, praising good behavior, and clearly setting expectations for good behavior before transitions and activities; in these classrooms, the QSR team observed no instances of student misbehavior. In other classrooms, student behavior management was more reactive, though there were no major incidences in most classrooms.

All of the classrooms observed were rated proficient or exemplary in Organizing Physical Space. Students and teachers moved easily around classroom furniture and between learning centers, which were clearly distinguished and had a variety of learning materials. The classrooms, including walls, carpets, and posters, were bright and colorful. The QSR team observed computers and Smart Boards; however, teachers in the focus group noted, and the QSR team's observations confirmed, that the Smart Boards are mounted too high for students to be able to use them.

INSTRUCTIONAL DELIVERY

This rubric summarizes the school's performance on the Instructional Delivery elements of the rubric during the scheduled and unscheduled visits.

Instructional Delivery	Limited	Satisfactory	Proficient	Exemplary
Communicating with Students	Teacher's oral and written communication contains errors or is unclear or inappropriate to students. Teacher's purpose in a lesson or unit is unclear to students. Teacher's explanation of the content is unclear or confusing or uses inappropriate language.	Teacher's oral and written communication contains no errors, but may not be completely appropriate or may require further explanations to avoid confusion. Teacher attempts to explain the instructional purpose, with limited success. Teacher's explanation of the content is uneven; some is done skillfully, but other portions are difficult to follow.	Teacher communicates clearly and accurately to students both orally and in writing. Teacher's purpose for the lesson or unit is clear, including where it is situation within broader learning. Teacher's explanation of content is appropriate and connects with students' knowledge and experience.	Teacher's oral and written communication is clear and expressive, anticipating possible student misconceptions. Makes the purpose of the lesson or unit clear, including where it is situated within broader learning, linking purpose to student interests. Explanation of content is imaginative, and connects with students' knowledge and experience. Students contribute to explaining concepts to their peers.
Using Questioning and Discussion Techniques	Teacher makes poor use of questioning and discussion techniques, with low-level questions, limited student participation, and little true discussion.	Teacher's use of questioning and discussion techniques is uneven with some high-level question; attempts at true discussion; moderate student participation.	Teacher's use of questioning and discussion techniques reflects high-level questions, true discussion, and full participation by all students.	Students formulate may of the high-level questions and assume responsibility for the participation of all students in the discussion.
Engaging Students in Learning	Students are not at all intellectually engaged in significant learning, as a result of inappropriate activities or materials, poor representations of content, or lack of lesson structure.	Students are intellectually engaged only partially, resulting from activities or materials or uneven quality, inconsistent representation of content or uneven structure of pacing.	Students are intellectually engaged throughout the lesson, with appropriate activities and materials, instructive representations of content, and suitable structure and pacing of the lesson.	Students are highly engaged throughout the lesson and make material contribution to the representation of content, the activities, and the materials. The structure and pacing of the lesson allow for student reflection and closure.

Instructional Delivery	Limited	Satisfactory	Proficient	Exemplary
Using Assessment in Instruction	Students are unaware of criteria and performance standards by which their work will be evaluated, and do not engage in self-assessment or monitoring. Teacher does not monitor student learning in the curriculum, and feedback to students is of poor quality and in an untimely manner.	Students know some of the criteria and performance standards by which their work will be evaluated, and occasionally assess the quality of their own work against the assessment criteria and performance standards. Teacher monitors the progress of the class as a whole but elicits no diagnostic information; feedback to students is uneven and inconsistent in its timeliness.	Students are fully aware of the criteria and performance standards by which their work will be evaluated, and frequently assess and monitor the quality of their own work against the assessment criteria and performance standards. Teacher monitors the progress of groups of students in the curriculum, making limited use of diagnostic prompts to elicit information; feedback is timely, consistent, and of high quality.	Students are fully aware of the criteria and standards by which their work will be evaluated, have contributed to the development of the criteria, frequently assess and monitor the quality of their own work against the assessment criteria and performance standards, and make active use of that information in their learning. Teacher actively and systematically elicits diagnostic information from individual students regarding understanding and monitors progress of individual students; feedback is timely, high quality, and students use feedback in their learning.
Demonstrating Flexibility and Responsiveness	Teacher adheres to the instruction plan in spite of evidence of poor student understanding or of students' lack of interest, and fails to respond to students' questions; teacher assumes no responsibility for students' failure.	Teacher demonstrates moderate flexibility and responsiveness to students' needs and interests, and seeks to ensure success of all students.	Teacher seeks ways to ensure successful learning for all students, making adjustments as needed to instruction plans and responding to student interest and questions.	Teacher is highly responsive to students' interests and questions, making major lesson adjustments if necessary, and persists in ensuring the success of all students.

Instructional Delivery Summary

Approximately three-quarters of classrooms were proficient or exemplary in areas of Instructional Delivery, including: Communicating with Students, Using Questioning and Discussion Techniques, Engaging Students in Learning, Using Assessment in Instruction, and Demonstrating Flexibility.

All of the teachers observed were scored proficient or exemplary on Communicating with Students. Teachers' oral and written communication was error free. Teachers clearly stated directions and learning expectations orally and in writing, and presented activities with enthusiasm. There were also directions posted for individual learning centers, such as, "sort objects according to size."

About sixty percent of teachers were rated proficient or exemplary in their use of questioning and discussion techniques. The QSR team observed a small percentage of teachers using higher-order thinking questions, or questions designed to have students think and form opinions before responding, such as, "What does it mean to be persuasive?" Most of the questions observed were low-level recall questions, such as, "What are some of the products that we get from apples?" or "What day was yesterday?"

Eighty-five percent of teachers were rated proficient or exemplary in engaging students in learning. In most of the classrooms observed, all or almost all students were actively engaged in the lesson. Most whole group activities observed were during read alouds where teachers animatedly read stories and encouraged student participation with questions and discussion. During some discussions, teachers addressed students' individual questions that may have been off topic or non-academic, but the instructional activities were age appropriate and captured students' interest most of the time.

Approximately sixty percent of classrooms included assessments to monitor student learning progress. The primary methods of assessment observed were oral questioning of students on lesson content, and teachers monitoring progress during independent work time. Instructional assistants also gave the students immediate feedback as they worked with individual and small groups at various centers.

The QSR team did not review teachers' lesson plans in advance and thus was unable to compare observed instruction to lesson plans. As such, the team could not identify adjustments based on student needs and cannot assess the school's performance on the Flexibility and Responsiveness element of the rubric. However, in some cases, the QSR team was able to observe some adjustments, such as a teacher allowing for additional discussion time on a specific topic. In another case, the teacher's responses to interruptions were detrimental to the quality of the lesson, as the teacher repeated activities when students arrived late or switched between instructional CDs several times.

MEETING THE NEEDS OF ALL LEARNERS

This rubric summarizes the school's performance on the elements of the rubric related to meeting the needs of all learners.

All Learners' Needs	Limited	Satisfactory	Proficient	Exemplary
The school	The school has implemented a	The school has implemented	The school has implemented special	The school has implemented
has strategies	limited number of programs to help	programs and provided adequate	programs and provided significant	research- based and/or special
in place to	students who are struggling	resources to help students who are	resources to help students who are	programs and provided a full
meet the	academically to meet school goals.	struggling academically to meet	struggling academically to meet	complement of resources to help
needs of students at	Resources for such programs are marginal; or the programs	school goals. Based on individual needs, student participation is	school goals. Based on individual needs, student participation is	students who are struggling academically to meet school goals.
risk of	experience low participation given	moderate.	moderate to high.	Based on individual needs, student
academic	the students' needs.	moderate.	moderate to high.	participation is high.
failure.	the students needs.			participation is ingin
The school	The school has a program in place	The school has a program in place to	The school has a successful program	The school has a successful
has strategies	to meet the needs of English	meet the needs of English Language	in place to meet the needs of English	program(s) in place to meet the
in place to	Language Learners who enroll at	Learners who enroll at the school.	Language Learners who enroll at the	needs of any English Language
meet the	the school. In order to comply with	The services are in keeping with	school. The services are in keeping	Learners who enroll at the school.
needs of	federal regulations, however, the	federal regulations, which include	with federal standards for sufficient	The services are in keeping with,
English	program could benefit from	sufficient staffing with requisite	staffing with requisite training,	and in some ways, exceed federal
Language Learners	increased staffing, improved staff qualifications and/or additional	training and resources.	qualifications and resources.	standards for staffing with requisite training, qualifications and
("ELLs").	resources.			resources.

Meeting the Needs of All Learners Summary

Through the focus groups with administrators and teachers, the QSR team learned of several strategies in place to support the needs of all learners, though most of these strategies were not directly observed. There is a Safety Net Program where instructional coaches model strategies for teachers to use with students who need additional support. The school uses technological resources, such as Lexia Reading, to provide intervention and content differentiation for struggling and advanced learners. The school also provides before and after school tutoring. School leaders report that Eagle is a full-service school that focuses on the whole child and provides a variety of resources when needs are identified from parent concerns, or teacher/ staff observations. The leadership stated that there is a full time staff member who serves as a behavior intervention specialist.

There are currently no English Language Learners ("ELLs") enrolled at the school.

PROFESSIONAL DEVELOPMENT

This rubric summarizes the school's performance on the Professional Development elements of the rubric during the scheduled and unscheduled classroom observations and as discussed during the focus groups with administrators, faculty, and staff.

Professional Development	Limited	Satisfactory	Proficient	Exemplary
Time is made available throughout the year.	The school offers very few professional development days throughout the school year, and teachers indicate that they do not have enough time for ongoing professional development and planning.	The school offers several professional development activities throughout the school year, although teachers indicate they could use more time for planning.	The school day and the annual calendar reflect a strong focus on professional development and planning. Most teachers agree that they are given sufficient time for professional development and planning.	The school day and the annual calendar reflect a high priority given to professional development and planning. All teachers agree that they are given sufficient time for a variety of professional development opportunities and planning.
Extra support is in place for novice teachers.	The school offers limited formal or informal support and guidance for novice teachers. These teachers do not think that the support is adequate.	The school offers formal or informal support and guidance to novice teachers. These teachers think that the support is adequate.	The school has implemented a support system that is effective in meeting the needs of novice teachers.	The school has implemented a highly structured support system that is highly effective in meeting the needs of novice teachers.

Professional Development Summary

Eagle Academy PCS uses a READ-DC grant from the federal government to improve the quality of language and literacy instruction, including optional Saturday literacy workshops and a literacy mentor who provides intensive teacher coaching. The school uses the Classroom Assessment Scoring System (CLASS) and Early Language and Literacy Classroom Observation (ELLCO) tools to conduct classroom observations. The results of these, along with teacher surveys on their strengths and weaknesses, help determine the focus of professional development. A master artist from the Wolf Trap Foundation for the Performing Arts provides professional development related to integrating arts across the curriculum; however, the QSR team did not observe any arts-based instruction. Administrators in the focus group indicated that the QSR team should see differentiated instruction and ongoing assessment in classrooms, but these were also not observed.

The QSR team also learned that all classrooms will soon be outfitted with cameras for teacher reflection and feedback; they are expected to be installed by February 22, 2013.

According to the focus group participants, instructional coaches work with new teachers.

SCHOOL CLIMATE

This rubric summarizes the school's performance on the School Climate elements of the rubric during the scheduled and unscheduled classroom observations and as discussed during the focus groups with students, faculty, and staff.

School Climate	Limited	Satisfactory	Proficient	Exemplary
The school is	The school's discipline policies and	The school's discipline policies and	The school's discipline policies and	The school's discipline policies and
a safe and	practices are not well-articulated or	practices are adequately articulated	practices are clearly articulated and	practices are clearly articulated and
orderly	understood by most of the staff,	and understood by the	understood by the administration,	understood by the administration,
learning	students and parents. Such policies	administration and by most of the	staff, students and parents. Such	staff, students and parents. Such
environment.	and practices are partially	staff, students and parents. Such	policies and practices are	policies and practices are fully
	implemented due to the lack of	policies and practices may not be	consistently implemented, providing	implemented by students and staff,
	clarity or understanding and, as a	fully implemented, due to a lack of	for a safe and orderly learning	providing for a consistently safe
	result, the learning environment	clarity or understanding. The	environment.	and orderly learning environment.
	provides limited safety and order.	learning environment, however, is		
		relatively safe and orderly.		

School Climate Summary

The learning environment was one of respect and caring. The review team observed that teachers and students interacted well with each other and students were very helpful to each other when moving to and from centers. The classrooms were painted in bright, cheery colors and there were brightly colored carpets for sitting and for defining centers. Students were generally well behaved and happy but the review team did not host a focus group with students since the school does not serve students older than grade 3.

The school has a high teacher turnover rate, all but one of the teachers are new this year. At the time of the review the principal had been reassigned and an interim principal was assigned to the school. According to the teacher focus group participants, the school tries to support teachers by working with instructional coaches to improve pedagogical skills, professional development opportunities, and adequate instructional resources. Administrators report that teachers are allocated \$250-\$500 quarterly to purchase additional classroom materials; however the teacher focus group reported that they did not receive an allotment for materials this year. Teachers are celebrated with performance incentive bonuses, and teacher appreciation week.

Appendix J

10 Year Review Data

Core Knowledge - Emergent Literacy Skills

*Percentage represents grade level average

School Year	
(End of Year	PK3, PK4
Performance)	
2008-2009	Not available
2009-2010	83%
2010-2011	92%
2011-2012	88% (PK3
	only)
2012-2013	In Progress

Core Knowledge - Emergent Numeracy Skills

*Percentage represents grade level average

School Year	
(End of Year	PK3, PK4
Performance)	
2008-2009	Not available
2009-2010	89%
2010-2011	92%
2011-2012	88% (PK3
	only)
2012-2013	In Progress

DIBELS - Emergent Literacy Skills

Percentages represent grade level breakdowns of performance at each instructional level.

2010-2011

	Beginning of Year			End of Year		
Grade	Benchmark	Strategic	Intensive	Benchmark	Strategic	Intensive
Level						
K	48%	48%	4%	88%	8%	2%
1	48%	38%	14%	57%	29%	13%
2	42%	20%	38%	52%	13%	35%

	Beginning of Year		End of Year			
Grade	Benchmark	Strategic	Intensive	Benchmark	Strategic	Intensive
Level		_				
K	69%	28%	3%	84%	10%	6%
1	82%	15%	3%	63%	25%	11%

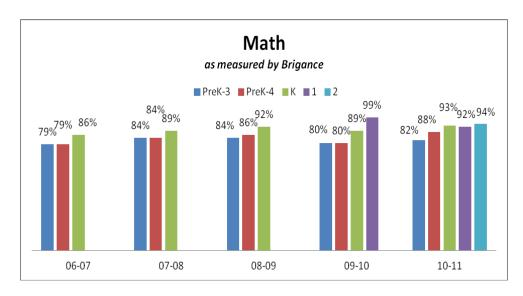
2	48%	32%	20%	52%	17%	32%
3	51%	21%	28%	39%	37%	24%

2012-2013 (End of Year results not yet available)

	Beginning of Year			Middle of Year		
Grade	Benchmark	Strategic	Intensive	Benchmark	Strategic	Intensive
Level						
K	67%	28%	5%	75%	18%	6%
1	72%	18%	10%	71%	16%	13%
2	50%	29%	21%	57%	18%	25%
3	38%	33%	29%	43%	18%	39%

Brigance - Emergent Numeracy Skills

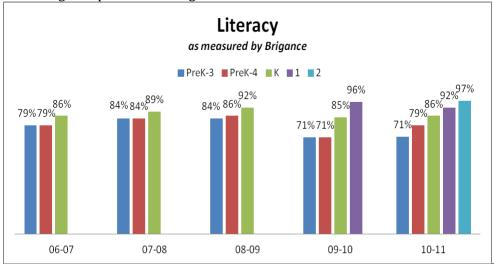
Percentages represent average scores.



School Year (End of Year	Grade Levels	Performance	
Performance)	Tested		
2007-2008	PK3-KG	89%	
2008-2009	PK3-KG	92%	
2009-2010	PK3-1st	99%	
2010-2011	PK3-2 nd	94%	
2011-2012	Aggaggman	t Diagontinued	
2012-2013	- Assessment Discontinued		

Brigance - Emergent Literacy Skills

Percentages represent average scores.



School Year (End of Year	Grade Levels	Performance
Performance)	Tested	
2007-2008	PK3-KG	89%
2008-2009	PK3-KG	92%
2009-2010	PK3-1st	96%
2010-2011	PK3-2nd	97%
2011-2012	Aggaggmant	+ Discontinued
2012-2013	Assessmen	t Discontinued

STAR - Emergent Literacy Skills

Percentage is a measure of proficiency (performance "At or above the $40^{\rm th}$ percentile) The percentage denoted with a * indicates the number of students of "At or above 70% Proficiency"

School Year (End of Year Performance)	К	1	2	3		
2006-2007						
2007-2008	Assessment Not Administered					
2008-2009						
2009-2010	N/A	N/A	97%*	N/A		
2011-2012	89%	57%	58%	66%		
2012-2013	Assessment Discontinued					

STAR - Emergent Numeracy Skills

Percentage is a measure of proficiency (performance "At or above the 40^{th} percentile) The percentage denoted with a * indicates the number of students of "At or above 70% Proficiency"

School Year (End of Year	К	1	2	3		
Performance)						
2006-2007						
2007-2008		Assessment Not Administered				
2008-2009						
2009-2010	N/A	N/A	77%	N/A		
2011-2012	89%	44%	40%	66%		
2012-2013	Assessment Discontinued					

Houghton-Mifflin Emergent Literacy Skills

As reported on previous PCSB reviewed and approved Accountability Plans. Numbers reported indicate average score.

School Year		
(End of Year	PK4	K
Performance)		
2006-2007	N/A	72%
2007-2008	N/A	84%
2008-2009	N/A	92%
2009-2010	N/A	83%
2011-2012		N/A
2012-2013	Asses	sment
	Discon	tinued

Houghton-Mifflin Emergent Numeracy Skills

As reported on previous PCSB reviewed and approved Accountability Plans. Numbers reported indicate average score.

School Year		
(End of Year	PK4	K
Performance)		
2006-2007	N/A	85%
2007-2008	N/A	77%
2008-2009	N/A	93%
2009-2010	N/A	83%
2011-2012		N/A
2012-2013	Asses	sment
	Discon	tinued

Learning Accomplishment Profile

As reported on previous PCSB reviewed and approved Accountability Plans. Numbers

reported indicate average score.

School Year (End of Year Performance)	PK3	PK4	K
2006-2007	98	3%	98%
2007-2008	91%		98%
2008-2009	94%	95%	98%
2009-2010			
2010-2011	Assessment Discontinued		
2011-2012			

Social-Emotional Data

As assessed by Brigance from 2007-2011

SSIS (for the 2011-2012 school year only) percentage indicates the number of 1st and 2^{nd} grade students that scored average or above (as indicated by a score of 85 or greater

School Year (End of	PK3	PK4	K	1	2
Year Performance)	1 110	1 11 1	11	*	_
2006-2007	98	98	98	N/A	N/A
2007-2008	91	91	98	N/A	N/A
2008-2009	94	95	98	N/A	N/A
2009-2010	95	98	99	99	N/A
2010-2011	80	95	93	U/A	80
2011-2012 (SSIS)	Unavailable			819	6

Appendix K

PARENT/FAMILY EVENTS

2008-2009SY

EVENT	DATE	TOTAL ATTENDANCE
		(SIGN-IN SHEETS ARE
		PROVIDED AND COLLECTED
		AT EACH EVENT)
Parent Orientation	8/19/2008	193
Back to School Night	9/30/2008	124
Grandparents Classroom Visit Day	11/21/2008	95
Grandparents Day Celebration	11/21/2008	115
Thanksgiving Basket Giveaway	11/26/2008	61
Christmas Carols in the City	12/14/2008	10
Annual Holiday Performance	12/17/2008	114
PTO Meeting	1/15/2009	50
Black History Program	2/20/2009	59
1 st Grade Enrollment Fair	2/24/2009	31
Muffins for Moms	3/19/2009	64
Week of the Young Child (Fun Day)	4/24/2009	92
Students of Spring Fashion Show	4/25/2009	94
Before and After Care Program	5/28/2009	111
Breast Cancer Walk-A-Thon	10/19/2009	86
4 quarter	ly Parent Teacher Confe	rence

PARENT/FAMILY EVENTS

2010-2011SY

EVENT	DATE	TOTAL ATTENDANCE
		(SIGN-IN SHEETS ARE PROVIDED AND
		COLLECTED AT EACH EVENT)
Parent Orientation	8/18/2010	220
Parent Orientation	8/19/2010	172
Back To School Night	9/30/2010	141
PTO Meeting	10/28/2010	40
Parents, Friends & Family Night	11/10/2010	84
PTO Meeting	11/18/2010	39
Grandparents' Day	11/19/2010	129
Thanksgiving Basket Giveaway	11/22/2010	360
Dads Rock n' Read	12/10/2010	42
Eagle Academy Christmas Performance	12/14/2010	220
Parent Workshop	1/19/2011	18
PTO Meeting	2/17/2011	30
Parents, Friends & Family Night	2/24/2011	106
Black History Program	2/25/2011	29
PTO Meeting	3/17/2011	30
Parents, Friends & Family Night	4/7/2011	63
Poetry Café'	4/13/2011	47
Eagle Going Green School Celebration	4/27/2011	46
PTO Meeting	5/19/2011	25
4 quart	erly Parent Teacher (Conference

PARENT EVENTS

2011-2012SY

EVENT	DATE	TOTAL ATTENDANCE
		(SIGN-IN SHEETS ARE
		PROVIDED AND COLLECTED
		AT EACH EVENT)
Parent Orientation	8/18/2011	276
Back To School Night	9/29/2011	124
Asthma Workshop	9/27/2011	17
PTO Meeting	9/15/2011	34
PTO Meeting	10/20/2011	37
Grandparents' Day	10/19/2011	69
Parents, Friends & Family Night	11/14/2011	89
PTO Meeting	11/22/2011	51
Thanksgiving Basket Giveaway	11/23/2011	320
PTO Meeting	1/19/2012	32
Martin Luther King Jr. Program	1/26/2012	30
PTO Meeting	2/23/2012	27
PTO Meeting	3/15/2012	53
Parents, Friends & Family Night	4/12/2012	63
Mother's Tea	5/18/2012	78

PARENT/FAMILY EVENTS

2012-2013SY

EVENT	DATE	(SIGN-IN SHEETS ARE PROVIDED AND COLLECTED AT EACH EVENT)
Parent Orientation	8/21/2012	400
Back To School Night	9/27/2012	220
Walk for the Cure	10/20/2012	53
PTO Meeting	11/15/2012	34
Parents, Friends & Family Night	11/16/2012	58
Parent's Nutrition Workshop	11/16/2012	62
Thanksgiving Basket Giveaway	11/23/2012	360
Before & After care Holiday Performance	12/21/2012	180
Black History Program	1/27/2012	200
Parent's Nutrition Workshop	2/8/2013	78
PTO Meeting	2/21/2013	16
Parent's Nutrition Workshop	3/26/2013	50
Science Fair	3/26/2013	43
Health & Information Jamboree	3/20/2013	100
4 quarter	ly Parent Teacher Confere	ence

Appendix L



Eagle Academy Public Charter School - New Jersey Ave COMPLIANCE REVIEW REPORT

INDICATOR	DOCUMENTATION	RATIONALE	COMPLIANCE STATUS	COMMENTS
Fair Enrollment Process	Enrollment application for SY 2013-2014	Compliance with School Reform Act	Compliant	
Fair Enrollment Process	Written lottery procedures	Section 38-1802.06	Compliant	
Notice and Due Process (suspension and expulsion)	document that outlines the school's	Compliance with School Reform Act Section 38-1802.06 (g); guidance for PCSB staff when contacted by parents	Compliant	
	Option 1: Notice of assigned nurse on staff	Compliance with School Reform Act Section 38-1802.04 (c)(4) and the Student Access to Treatment Act of 2007	Compliant	
Student Health				
	Current roster of all employees and volunteers (working greater than 10 hours at the school) with indication that background check has been conducted	Compliance with School Reform Act Section 38-1802.04 (c)(4)	Compliant	
Student Safety	Sexual Violation Protocol Assurance Policy	Compliance with Mandated Reporter laws in DC Code Section 4-1321.02	Compliant	
	INCHOOL EMERGENCY RESPONSE Plan	Compliance with School Reform Act Section 38-1802.04 (c)(4)	Compliant	



Eagle Academy Public Charter School - New Jersey Ave COMPLIANCE REVIEW REPORT

INDICATOR	DOCUMENTATION	RATIONALE	COMPLIANCE STATUS	COMMENTS	
Charter School Employees	written document on policies and	Compliance with School Reform Act Section 38-1802.04, 38-1802.07, FERPA, the Public Education Reform Amendment Act of 2007, and applicable state and federal employment laws	Compliant		
Insurance		Compliance with School Reform Act Section 38-1802.04 (b)(4)	Compliant		
Occupancy, Lease and License for	Certificate of occupancy with an occupant load equal or greater than the number of students and staff in the building	Compliance with School Reform Act Section 38-1802.04 (b)(4)	Compliant		
the Facility	Lease/Purchase Agreement		Compliant		
	Basic Business License		Compliant		
High Quality Teachers: Elementary and Secondary Education Act (ESEA)	IWITH HI I CTATHE AND HOW THE CTATHE	Compliance with ESEA guidance to ensure that all elementary and secondary subject area teachers are highly qualified	Compliant		



Eagle Academy Public Charter School - New Jersey Ave COMPLIANCE REVIEW REPORT

INDICATOR	DOCUMENTATION	RATIONALE	COMPLIANCE STATUS	COMMENTS
	Board roster with names and titles		Compliant	
Fiduciary Duty: Board of Trustees	Board meeting minutes submitted	Compliance with School Reform Act Section 38-1802.05	Compliant	
	Board calendar with meeting dates		Compliant	
	Board Bylaws		Compliant	
Articles of Incorporation	Articles of Incorporation	Compliance with School Reform Act Section 38-1802.04	Compliant	
School Organization	School Organization Chart	Compliance with School Reform Act Section 38-1802.11 (a)	Compliant	
Litigation Status	Litigation Proceedings Calendar (or nonapplicable memo)	Compliance with School Reform Act Section 38-1802.11 (a)	Compliant	
School Calendar	School Calendar	Compliance with School Reform Act Section 38-1802.11 (a)	Compliant	
High School Courses for Graduation	High School Course Offering	Compliance with School Reform Act Section 38-1802.11 (a)	N/A	
Submission of Annual Report	Annual Report (SY 2011-2012)	Compliance with the School Reform Act Section 38-1802.04 (c) (11)	Compliant	
Accreditation Status	Letter or license of accreditation or seeking accreditation (schools at least 5 years in operation)	Compliance with School Reform Act Section 38-1802.02 (16)	Compliant	



Eagle Academy Public Charter School - Wheeler Road

COMPLIANCE REVIEW REPORT 2012-2013

INDICATOR	DOCUMENTATION	RATIONALE	COMPLIANCE STATUS	COMMENTS
Esta Essallar and Decrease	Enrollment application for SY 2013-2014	Compliance with School Reform Act	Compliant	
Fair Enrollment Process	Written lottery procedures	Section 38-1802.06	Compliant	
Notice and Due Process (suspension and expulsion)	document that outlines the school's	Compliance with School Reform Act Section 38-1802.06 (g); guidance for PCSB staff when contacted by parents	Compliant	
	Option 1: Notice of assigned nurse on staff	Compliance with School Reform Act Section 38-1802.04 (c)(4) and the Student Access to Treatment Act of 2007	Compliant	
Student Health	Option 2: Copy of staff certificate to administer medications			
			,	
	Current roster of all employees and volunteers (working greater than 10 hours at the school) with indication that background check has been conducted	Compliance with School Reform Act Section 38-1802.04 (c)(4)	Compliant	
Student Safety	Sexual Violation Protocol Assurance Policy	Compliance with Mandated Reporter laws in DC Code Section 4-1321.02	Compliant	
	INCHOOL EMERGENCY RECOONSE Plan	Compliance with School Reform Act Section 38-1802.04 (c)(4)	Compliant	



Eagle Academy Public Charter School - Wheeler Road

COMPLIANCE REVIEW REPORT 2012-2013

INDICATOR	DOCUMENTATION	RATIONALE	COMPLIANCE STATUS	COMMENTS	
Charter School Employees	Employee handbook or other written document on policies and procedures governing employment at the school, including employee handling of student records	Compliance with School Reform Act Section 38-1802.04, 38-1802.07, FERPA, the Public Education Reform Amendment Act of 2007, and applicable state and federal employment laws	Compliant		
Insurance	Certification that appropriate levels of insurance have been secured	Compliance with School Reform Act Section 38-1802.04 (b)(4)	Compliant		
			•		
Occupancy, Lease and License for	Certificate of occupancy with an occupant load equal or greater than the number of students and staff in the building	Compliance with School Reform Act Section 38-1802.04 (b)(4)	Compliant		
the Facility	Lease/Purchase Agreement		Compliant		
	Basic Business License		Compliant		
High Quality Teachers: Elementary and Secondary Education Act (ESEA)	For Title I schools, teacher roster with HQ status, and how the status was met; action plans indicated for all non-HQT staff	Compliance with ESEA guidance to ensure that all elementary and secondary subject area teachers are highly qualified	Compliant		



Eagle Academy Public Charter School - Wheeler Road

COMPLIANCE REVIEW REPORT 2012-2013

INDICATOR	DOCUMENTATION	RATIONALE	COMPLIANCE STATUS	COMMENTS
	Board roster with names and titles		Compliant	
Fiduciary Duty: Board of Trustees	Board meeting minutes submitted	Compliance with School Reform Act Section 38-1802.05	Compliant	
	Board calendar with meeting dates		Compliant	
	Board Bylaws		Compliant	
Articles of Incorporation	Articles of Incorporation	Compliance with School Reform Act Section 38-1802.04	Compliant	
School Organization	School Organization Chart	Compliance with School Reform Act Section 38-1802.11 (a)	Compliant	
Litigation Status	Litigation Proceedings Calendar (or nonapplicable memo)	Compliance with School Reform Act Section 38-1802.11 (a)	Compliant	
School Calendar	School Calendar	Compliance with School Reform Act Section 38-1802.11 (a)	Compliant	
High School Courses for Graduation	High School Course Offering	Compliance with School Reform Act Section 38-1802.11 (a)	N/A	
Submission of Annual Report	Annual Report (SY 2011-2012)	Compliance with the School Reform Act Section 38-1802.04 (c) (11)	Compliant	
Accreditation Status	Letter or license of accreditation or seeking accreditation (schools at least 5 years in operation)	Compliance with School Reform Act Section 38-1802.02 (16)	Compliant	

Appendix M

Compliance Review

I. STUDENT IN	FORMATION		
A. Student Enroll	ment, Attendance, and Discipline		
	t process been conducted in a manner that is fair and consistent with the law, ment, and the school's announced procedures?		
	7. W	n	
	Indicatori. Enrollment procedures were publicly announced.	Evidence Ad Proof (Sample)	Yes Compliant
	ii. Cutoff date for enrollment was announced in advance.	Printed Newspaper Ad	Yes
	iii. Lottery, if needed, was conducted fairly.	Timed Newspaper Ad	N/A
	iv. Waiting list is accurately maintained. Students are enrolled in order from list.		N/A
Comments:			
B. Student daily a	attendance and changes in student enrollment are carefully documented.		
	Indicator	Evidence	Compliant
	i. Daily attendance reports are on file.	Attendance Roster	Yes
	ii. Student roster is regularly updated.	Aug/Sept Rosters	Yes
	iii. There is a functioning Student Support Team in place at the site level. An identified homeless liaison is required as part of the SST.	SST member list with identified homeless liaison	Yes
Comments: C. Student susper	nsion and expulsion policies are fairly administered and due process proced		
-	iston und expuision ponetes ure funtif duministered und due process proced	ures nave been followed.	
·	Indicator	Evidence	Compliant
-		Evidence	Yes
-	Indicator i. Suspension and expulsion policies were disseminated to students, parents,	Evidence Signed Signature Page of	Yes
-	 Indicator i. Suspension and expulsion policies were disseminated to students, parents, & staff. ii. The basis for suspensions and expulsion recommendations are clearly outlined. (A) There is a recommendation step in the expulsion process. (B) There is at least one distinct level of appeal (i.e. Principal, Hearing Officer, 	Evidence Signed Signature Page of	Yes
	 Indicator i. Suspension and expulsion policies were disseminated to students, parents, & staff. ii. The basis for suspensions and expulsion recommendations are clearly outlined. (A) There is a recommendation step in the expulsion process. (B) 	Evidence Signed Signature Page of Student Handbook on file.	Yes
Comments:	 Indicator i. Suspension and expulsion policies were disseminated to students, parents, & staff. ii. The basis for suspensions and expulsion recommendations are clearly outlined. (A) There is a recommendation step in the expulsion process. (B) There is at least one distinct level of appeal (i.e. Principal, Hearing Officer, BOT, etc.). 	Evidence Signed Signature Page of Student Handbook on file. Discipline policy in	Yes Yes
Comments:	 Indicator i. Suspension and expulsion policies were disseminated to students, parents, & staff. ii. The basis for suspensions and expulsion recommendations are clearly outlined. (A) There is a recommendation step in the expulsion process. (B) There is at least one distinct level of appeal (i.e. Principal, Hearing Officer, BOT, etc.). 	Evidence Signed Signature Page of Student Handbook on file. Discipline policy in	Yes Yes
Comments:	 i. Suspension and expulsion policies were disseminated to students, parents, & staff. ii. The basis for suspensions and expulsion recommendations are clearly outlined. (A) There is a recommendation step in the expulsion process. (B) There is at least one distinct level of appeal (i.e. Principal, Hearing Officer, BOT, etc.). iii. There is evidence that due process procedures have been followed. 	Evidence Signed Signature Page of Student Handbook on file. Discipline policy in	Yes Yes
Comments:	i. Suspension and expulsion policies were disseminated to students, parents, & staff. ii. The basis for suspensions and expulsion recommendations are clearly outlined. (A) There is a recommendation step in the expulsion process. (B) There is at least one distinct level of appeal (i.e. Principal, Hearing Officer, BOT, etc.). iii. There is evidence that due process procedures have been followed.	Evidence Signed Signature Page of Student Handbook on file. Discipline policy in student handbook.	Yes Yes N/A
Comments:	i. Suspension and expulsion policies were disseminated to students, parents, & staff. ii. The basis for suspensions and expulsion recommendations are clearly outlined. (A) There is a recommendation step in the expulsion process. (B) There is at least one distinct level of appeal (i.e. Principal, Hearing Officer, BOT, etc.). iii. There is evidence that due process procedures have been followed. Indicator	Evidence Signed Signature Page of Student Handbook on file. Discipline policy in student handbook.	Yes Yes N/A Compliant
Comments:	i. Suspension and expulsion policies were disseminated to students, parents, & staff. ii. The basis for suspensions and expulsion recommendations are clearly outlined. (A) There is a recommendation step in the expulsion process. (B) There is at least one distinct level of appeal (i.e. Principal, Hearing Officer, BOT, etc.). iii. There is evidence that due process procedures have been followed. Indicator i. Records are available to authorized personnel.	Evidence Signed Signature Page of Student Handbook on file. Discipline policy in student handbook. Evidence Student Sign-In/Out Log	Yes Yes N/A Compliant Yes
Comments:	i. Suspension and expulsion policies were disseminated to students, parents, & staff. ii. The basis for suspensions and expulsion recommendations are clearly outlined. (A) There is a recommendation step in the expulsion process. (B) There is at least one distinct level of appeal (i.e. Principal, Hearing Officer, BOT, etc.). iii. There is evidence that due process procedures have been followed. Indicator i. Records are available to authorized personnel. ii. Records are stored in locked area.	Evidence Signed Signature Page of Student Handbook on file. Discipline policy in student handbook. Evidence Student Sign-In/Out Log Principal's Office	Yes Yes N/A Compliant Yes Yes
Comments: Comments: Comments: E. Special Education	i. Suspension and expulsion policies were disseminated to students, parents, & staff. ii. The basis for suspensions and expulsion recommendations are clearly outlined. (A) There is a recommendation step in the expulsion process. (B) There is at least one distinct level of appeal (i.e. Principal, Hearing Officer, BOT, etc.). iii. There is evidence that due process procedures have been followed. Indicator i. Records are available to authorized personnel. ii. Records are stored in locked area.	Evidence Signed Signature Page of Student Handbook on file. Discipline policy in student handbook. Evidence Student Sign-In/Out Log Principal's Office Staff Handbook	Yes Yes N/A Compliant Yes Yes Yes Yes
Comments: Comments: Comments: E. Special Education	i. Suspension and expulsion policies were disseminated to students, parents, & staff. ii. The basis for suspensions and expulsion recommendations are clearly outlined. (A) There is a recommendation step in the expulsion process. (B) There is at least one distinct level of appeal (i.e. Principal, Hearing Officer, BOT, etc.). iii. There is evidence that due process procedures have been followed. Indicator i. Records are available to authorized personnel. ii. Records are stored in locked area. iii. Policies and procedures exist for safeguarding student privacy.	Evidence Signed Signature Page of Student Handbook on file. Discipline policy in student handbook. Evidence Student Sign-In/Out Log Principal's Office Staff Handbook	Yes Yes N/A Compliant Yes Yes Yes Yes
Comments: Comments: Comments: E. Special Education	Indicator i. Suspension and expulsion policies were disseminated to students, parents, & staff. ii. The basis for suspensions and expulsion recommendations are clearly outlined. (A) There is a recommendation step in the expulsion process. (B) There is at least one distinct level of appeal (i.e. Principal, Hearing Officer, BOT, etc.). iii. There is evidence that due process procedures have been followed. Indicator i. Records are available to authorized personnel. ii. Records are stored in locked area. iii. Policies and procedures exist for safeguarding student privacy. Ition and physically disabled students (section 504) are properly identified. iii. education assessments being conducted? Are IEPs on file for every student in the staff of th	Evidence Signed Signature Page of Student Handbook on file. Discipline policy in student handbook. Evidence Student Sign-In/Out Log Principal's Office Staff Handbook receiving special education	Yes Yes N/A Compliant Yes Yes Yes Yes Yes
Comments: Comments: Comments: E. Special Education	Indicator i. Suspension and expulsion policies were disseminated to students, parents, & staff. ii. The basis for suspensions and expulsion recommendations are clearly outlined. (A) There is a recommendation step in the expulsion process. (B) There is at least one distinct level of appeal (i.e. Principal, Hearing Officer, BOT, etc.). iii. There is evidence that due process procedures have been followed. Indicator i. Records are available to authorized personnel. iii. Records are stored in locked area. iii. Policies and procedures exist for safeguarding student privacy. tion and physically disabled students (section 504) are properly identified. ial education assessments being conducted? Are IEPs on file for every student in Indicator i. Documentation of parent receipt of Special Education Procedural Manual	Evidence Signed Signature Page of Student Handbook on file. Discipline policy in student handbook. Evidence Student Sign-In/Out Log Principal's Office Staff Handbook receiving special education Evidence Signed Parent Receipt of Manual Current IEP in Student	Yes Yes N/A Compliant Yes Yes Yes Yes Compliant

iv. nvoices are on file to show documentation of special education services. Services

Comments:

PCSE privite to t C o In m priv b n pric C privite t 2 c pool B o riq

Invoices for SPED

Yes

1

Compliance Review

F. English Language Learners (ELLs) are properly identified, assessed and served.

Indicator	Evidence	Compliant
	Written Plan for	
i. School has clear program of instruction for ELLs.	Educating ELLs	Yes
ii. ELL students are properly identified.		N/A
iii. Students identified as PHLOTE (Primary Home Language Other Than		
English) by the Home Language Survey, are administered the Kindergarten		
WIDA ACCESS Placement Test (K-WAPT) or the WIDA ACCESS		
Proficiency Test (W-APT).		N/A
iv. School has appropriate resources and supports available for ELLs.		N/A
v. Students are exited from language support programs when they have		
reached appropriate English proficiency levels.		N/A
vi. All NEP/LEP students are assessed at least annually and FEP students		
continue to be assessed for two years after being mainstreamed.		N/A
vii. School provides communication to homes in native languages that		
families can understand.		N/A

Comments:		

G. Student health records, such as proof of immunization, evidence of allergies, and documentation of health problems are kept accurately and securely.

Indicator	Evidence	Compliant
i. There is a school nurse or staff certified to administer medicine.	Nurse on Staff	yes
	Compliance Certificate	
ii. Student health records exist and are up to date.	from Dept. of Health	Yes
	SIS Teacher Access with	
iii. Teachers are made aware of student health conditions that may require	Conditions Noted in	
emergency response.	Student Roster	Yes
iv. Parents and students are notified of emergency response information	Emergency Posters	
(asthma and anaphylaxis).	Displayed in Building	Yes

Comments:		

H. Reporting Student Information

Are reports on student progress available to students and/or parents in regular intervals?

Indicator	Evidence	Compliant
i. Students and/or parents receive regular written reports of students	Student Quarterly Report	
performance.	Cards	Yes

Comments:		

Compliance Review

II. STAFF INFORMATION

A. The school maintains adequate personnel records for staff.

Indicator	Evidence	Compliant
i. Every employee has an employment agreement (contract) and a job		
description.	Employee Contract	Yes

B. Background checks have been conducted for all employees and volunteers who work over 10 hours per week.

Indicator	Evidence	Compliant
	Each Employee and	
i. Documentation of background checks for all new employees and	volunteer has a	
volunteers is on file.	Background Check	Yes

C. An employee handbook has been developed, distributed to personnel, and regularly updated.

Indicator	Evidence	Compliant
i. An employee handbook is on file and available to all staff (Check key		
sections: sexual harassment, equal opportunity hiring, drug-free workplace,	All key sections are in	
etc.)	place	Yes

D. The school has a complaint resolution process for employees.

Indicator	Evidence	Compliant
i. The complaint resolution process is on file and available to staff.	Employee Handbook	Yes
The complaint resolution process is on the und ununder to stain.	Zimprojee Tiandeson	103
	┑	

Comments	
Comments	٠.

E. Key personnel changes are promptly reported to the Charter Board.

Indicator	Evidence	Compliant
i. Documentation exists to demonstrate that the school has reported key		
personnel changes to the Board. (this applies to administrative positions)	etter or Memo to PCSB	Yes

Comments:		

Compliance Review

TTT	CITE	TNIE	ODA	/ A T	TON
111.	SITE	IINE	UKN	IAI	101

A. Required insurance certificates are on file at both the school and the Charter Board office, and are in force.

Indicator	Evidence	Compliant
i. Insurance certificates meeting charter requirements are on file at the	Current Insurance	
school and the Charter Board office.	Certificate	Yes

Comments:

B. The school maintains an accurate inventory of all school assets.

Indicator	Evidence	Compliant
i. Inventories are complete. (NOTE: Must include item, description,	View electronic copy of	
location, source of funds)	inventory	Yes
	All Sources of Funds are	
ii. Sources of funds are identified.	Present	Yes
iii. Equipment and furnishings are properly labeled. (i.e. barcode or ID		
number)	All Inventory are Labeled	Yes

Comments:		

C. There is a lease and an active certificate of occupancy on file.

Indicator	Evidence	Compliant
i. Lease and certificate (s) of occupancy are available for review.	C of O and Lease	Yes
	7	

Comments:						
-----------	--	--	--	--	--	--

D. The school maintains copies of all building inspections, all Fire Marshall inspections, and emergency drills.

Indicator	Evidence	Compliant
i. There is a certificate showing DCFD inspections within the past year on	Certification from DCFD	
file.	for Required Inspections	Yes
ii. There is an up to date school emergency response plan in place with a	School Emergency	
current School Emergency Response Team.	Response Plan on file	Yes
	Fire Drill Held w/in First	
iii. First emergency evacuation within the first 10 days of the beginning of	10 Days of School and	
the school year and monthly thereafter.	monthly	Yes

Comments:		
Comments.		

E. The school engages in safe food practices as required in the D.C. Food Code.

Indicator	Evidence	Compliant
i. There is a BBL certificate on file from DCRA	BBL Certificate	Yes
	Hand washing Posters are	
ii. Hand washing posters are displayed at sinks and all public and private	Viewed throughout the	
lavatories that employees may use.	Building	Yes
	Identification and/or	
	Certificate for Certified	
iii. There is a certified food handler/manager at the school site.	Food Handler	Yes

Comments:		

F. The school's Board of Trustees is structured in compliance with the School Reform Act.

Indicator	Evidence	Compliant
	Board of Trustee Roster	
i. There is an odd number of Trustees, not exceeding 15.	w/Members Identified	Yes
	Board of Trustees Roster	
	Lists Residential	
ii. A majority are residents of the District of Columbia.	Addresses	Yes
	Board of Trustee Roster	
iii. At least two Trustees are parents of a student attending the school.	w/Members Identified	Yes
	Memo or letter to PCSB	
	notifying staff of BOT	
iv. PCSB has been notified of all Board changes, with updated contact	changes and includes	
information.	updated information.	Yes

Compliance Review

Comments:			
G. The school is in	compliance with the nonsectarian requirement of the School Reform Act		
	Indicator	Evidence	Compliant
		No indication of any	
	i. There is no evidence of religious affiliation or instruction.	religious affiliation	Yes
		_	
Comments:			

Compliance Review

IV. NO CHILD LEFT BEHIND

A. No Child Left Behind Notification & Corrective Actions

Indicator	Evidence	Compliant
i. The school's NCLB report card is posted in a location visible to the		
public.	Main Office	Yes
ii. Offer all students the option to transfer to another school that has not		
been identified for improvement		N/A
iii. Request the option of transfer relationship with (3) schools not		
identified for improvement.		N/A
iv. Offer and provide supplemental services to identified low-income		
students.		N/A
v. Develop a School Improvement Plan		N/A

Comments:	Comm	omments	s:									
-----------	------	---------	----	--	--	--	--	--	--	--	--	--

B. No Child Left Behind HQT

Indicator	Evidence	Compliant
i. Ensure that all elementary and secondary subject area teachers hired after		
the first day of the 2002-2003 school year are "highly qualified."	Praxis Exam Results	Yes
ii. Notify parents of their right to request information on the qualifications		
of their child's teacher.		N/A
iii. Parents must be notified if the child has been taught for four weeks by a		
teacher who is not considered "highly qualified."		N/A
iv. If the request is made, schools must inform parents whether the teacher		
has met the qualifications under NCLB to be considered "highly qualified."		N/A
v. Paraprofessionals meet the HQT requirements of NCLB.	Paraprofessional Praxis	No

Comments: 4 out of compliance

Compliance Review

V. SPECIAL EDUCATION

Variable #/Variable	Specific Area	Federal Requirements	Evidence	Compliant
i. § 300.340-350 - Individualized Education Programs (IEPs)	Content of IEP	Required components included in IEP		
		Additional components for transition services for students age 16 and over		
	Provision of Services	Special education and related services are provided as indicated on IEPs		
ii. §300.530-534 - Protection in Evaluation Procedures	Assessment in All Areas Related to the Suspected Disability	Students are assessed in all areas related to the suspected disability	Copies of evaluation reports	
	Assessment in Student's Native Language	Students are assessed in their native language		
	Reevaluations	Students are evaluated at least every three years, unless parent and LEA agree a reevaluation is unnecessary.		
iii. §300.540-543 - Additional Procedures for Evaluating Children with Specific Learning Disabilities	Additional Team Members	Multidisciplinary team which evaluates students suspected of having a specific learning disability includes required persons		
	Observations	Observation conducted in regular classroom by team member other than regular teacher		
	Written Report	Written report contains all required components	Copy of written report	
iv. §300.550-556 - Least Restrictive Environment (LRE)	All LRE areas	To the maximum extent appropriate students with disabilities participate with their non-disabled peers in academic and non-academic activities	Completed LRE forms: written assurance by principal	

Compliance Review

V. SPECIAL EDU	CATION (Continued)		
v. §300.300-208 - Free Appropriate Public Education	Staff Certification	Special education teachers and related services providers who work directly with students with disabilities are appropriately certified	Copies of staff certification
	Provision of Services	Related services included on students' IEPs and provided as specified	copies of current evaluations, current IEPs, and students'/related services providers' schedules
	Extended School Year	Extended School Year eligibility are considered to ensure FAPE (regression/recoupment)	Copies of current IEPs
§300.340-350 - Individualized Education Programs (IEPs)	Meetings	IEPs are developed/reviewed/revis ed annually	Copies of current IEPs
	Participants in Meetings	Required persons participate in meetings to develop/review/revise IEPs	Copies of current IEPs
		Include additional participants for transition planning for students age 16 and over.	Copies of signed IEPs/notices to representatives of other agencies/evidence that student was invited.
	Parent Participation	Parents are notified and invited to participate in IEP meeting	Parent signature on IEP/Copies of notices sent to parents
		Additional procedures are implemented to ensure parent participation	Logs of attempts to involve parents
vi. §300.560-576 - Confidentiality of Information	Record of Access	A record is maintained of all persons, except parents and authorized staff, who obtain access to students records. Record includes required components	Copies of record of access
miormation	Records of More Than One Child	Parents have the right to inspect and review only information relating to their child (or be informed only of that information)	Policies/procedures; written assurance by principal
	Safeguards	Program maintains, for public inspection, a current list of the names and positions of all employees who may have access to personally identifiable information	Posted copy of safeguards list

Appendix N

DC Public Charter School Board

Phase I - Database Review by PCSB Special Education Monitor

School: Eagle Academy Date: 3/28/13 Leader: Trenice Jett-Jones (Eagle- New Jersey) Jeff Cline (Eagle- Wheeler) Date: 3/28/13 Special Education Manager: Trenice Jett-Jones

Supporting Law

Per District of Columbia School Reform Act (Chapter 18. DC Code 38-1800.01)

38-1802.04

- (a) A public charter school shall comply with all of the terms and provisions of its charter.
- (11) "A public charter school shall submit an annual report" that includes:
- (ii) "Student performance on any districtwide assessments"
- (vi) "Official student enrollment"
- (vii) "Average daily attendance"

38-1802.2

- (B) The methods that will be used, including classroom technology, to provide students with the knowledge, proficiency, and skills needed:
- (ii) To perform competitively on any districtwide assessments."
- (10) "A description of the student enrollment, admission, suspension, expulsion, and other disciplinary policies and procedures of the proposed school, and the criteria for making decisions in such areas."

Per PCSB's Charter School Renewal Application

<u>Legal Requirements for Charter Renewal:</u> Renewal application includes: "A report on the progress of the public charter school in achieving the goals, student academic expectations, and other terms of the approved charter..."

- Criterion 1: Mission and Vision Statement- "If your school's vision and mission statement has changed since your charter was granted, in no more than three pages, provide an updated mission and vision statement applicable to the school's next charter term. Provide a narrative description of how this mission and vision statement serves the students in your school including examples reflecting this service...."
- Criterion 2: Academic Performance "...summarize the school's academic performance over the current fifteen year charter term," including "percentage of students achieving proficient and advanced performance on the SAT-9 and DCCAS exams (include past and current AYP determinations; post-secondary readiness as demonstrated by graduation rates, PSAT/SAT scores, college acceptance rates, AP exams scores, etc.;; and "student attendance and re-enrollment rates..." "Reviewers will look for evidence of....Examples of school performance and reasons for those performance outcomes..."

Special Education Monitoring and Compliance Manual (IDEA Part B), OSSE, 2011

"The IDEA Part B regulations at 34 CFR §300.600 require that the SEA monitor the implementation of DEA Part B, make annual determinations about the performance of each LEA, enforce compliance with IDEA Part B, and report annually on the performance of the SEA and each LEA. The primary focus of the SEA's monitoring activities must be on improving educational results and functional outcomes for all children with disabilities and ensuring that LEAs meet the program requirements of IDEA Part B. In exercising its monitoring responsibilities, the SEA must ensure that when it identifies noncompliance with the requirements of IDEA Part B by LEAs, the noncompliance is corrected as soon as possible, and in no case later than one year after the SEA's identification of the noncompliance."

"The IDEA Part B regulations at 34 CFR §§300.600(c) and 300.603 require the SEA to make 'determinations' annually about the performance of each LEA based on information provided in the SPP/APR, information obtained through monitoring visits, and any other public information made available."

Performance Standards	Supporting Data, Evidence and Information	Comments & Documents			
1. School Profile	Special Education Levels	Eagle – New Jersey Ave Level 1: 2 Level 2: 1 Level 3: 0 Level 4: 1 Total: 4 SWDs/125 Total = 3.2% Eagle – Wheeler Rd Level 1: 28 Level 2: 25 Level 3: 5 Level 4: 15 Total: 73 SWDs/640 Total = 11.41%			
of SWDs ach proficient or a on SAT-9 and exams for th	Percentage of subgroup of SWDs achieving proficient or advanced on SAT-9 and DCCAS exams for the five previous years	Achievement Gap: Eagle – Wheeler Rd General Population v. Eagle – Wheeler Rd Students with Disabilities No Data Available			
2. School has made demonstrable		Achievement Gap: Eagle – New Jersey Ave General Population v. Eagle – New Jersey Ave Students with Disabilities			
improvements in the academic performance	A 1:	2010 2011 2012			
of students with	Achievement gap by percentage between	Reading Math Reading Math Reading Math			
disabilities (SWDs)	SWDs and whole school population on SAT-9	Eagle Academy General Education N/A N/A N/A N/A 38% N/A N/A			
	and DCCAS exams for the five previous years	Eagle Academy Students w/Disabilities Proficiency Rate N/A N/A N/A N/A N/A N/A N/A			
		Eagle Academy Achievement Gap N/A N/A N/A N/A N/A N/A N/A N/A			
3. Pertinent information from charter application, amendment(s), and agreement as they apply to SWDs	Charter application and agreement, and any amendments	The Eagle application contains no discriminatory language. There is a special education goal related to identifying and evaluating students for special education services within 90 days.			

	Annual Determination Score and Notes	FFY 2010 LEA: 94% (Meets Requirement) Indicator 8: Evidence of correction of findings of noncompliance, including progress toward full compliance (points added to total score) – "Less than 90% of noncompliance corrected within one year after the identification of the noncompliance."
4. OSSE Compliance	Part B Onsite Monitoring Report	Areas where Individual Student Corrections must be completed Initial Evaluations and Reevaluations (between 90.701%- 100% compliant) IEP Development (between 83.05%-98.33% compliant) Least Restrictive Environment (between 83.33%-86.21% compliant) Data Verification (between 94.29%-100% compliant) Areas where LEA Corrective Action Must Be Completed Fiscal (all areas are at 100%, except for FIS 44: LEA Appropriately Charges Salaries to IDEA Grant Programs (0%) Corrections (As of 4/18/13): LEA is within time line for correcting noncompliance and has already begun corrections due by designated timeframes to OSSE offices.
	Quarterly Findings and Corrections	6/29/12- No Findings 4/13/12 – No Findings 12/12/11 (For 4/1/11-9/30/11) – Finding for Initial Evaluation 6/20/12 Findings Corrections Report confirms Eagle corrected the compliance concern with timely initial evaluations.

Appendix O



ENCLOSURE 2

FEDERAL FISCAL YEAR (FFY) 2010 IDEA PART B LEA PERFORMANCE DETERMINATIONS

LEA:	Eagle Academy Public Charter School
Final Percentage Rating:	94%
Determination Level:	Meets Requirements

SUMMARY OF EACH REQUIRED ELEMENT AND RATING ASSIGNED

Item Number	Element	Determination	Number of Points Earned
1	History, nature and length of time of any reported noncompliance (APR Indicators 4b, 9, 10, 11, 12, and 13)	 Indicator 4b –in compliance Indicator 9 – in compliance Indicator 10 – in compliance Indicator 11 – not in compliance Indicator 12 – N/A Indicator 13 – N/A 	3
2	Information regarding timely, valid and reliable data	All data are valid and reliable and submitted timely	4
3 a	Identified noncompliance from on-site compliance monitoring and/or focused monitoring (student and/or LEA level)	 LEA did not receive a report in FFY 2010 as the result of an on-site monitoring visit 	N/A
3b	Dispute resolution findings (student and/or LEA level)	 No dispute resolution complaints were filed against the LEA. 	N/A

4	Outcomes of sub-recipient audit reports	 Timely submission of A-133 Report (if applicable) – 4 Type of Auditor's A-133 Report Issued on Compliance (if applicable) – 4 Significant deficiencies identified by the Auditor that are not a material weakness in the A-133 Report (if applicable) – 4 Material weaknesses identified by the Auditor in the A-133 Report (if applicable) – 4 Auditor's designation as low-risk subrecipient in the A-133 Report (if applicable) – 4 Significant deficiencies identified by the Auditor that are not a material weakness in the annual independent audit – 4 Material weaknesses identified by the Auditor in the annual independent audit – 4 Noncompliance or other matters identified by the Auditor that is required to be reported under Government Auditing Standard – 4 	4 (average points)
5	Other data available to OSSE regarding the LEA's compliance with the IDEA, including, but not limited to, relevant financial data	 Timely submission of Phase I and II Applications and the sub-recipient sought valid reimbursement for a minimum of 45% of its IDEA, Section 611 funds within the first fifteen months of the FFY 2010 grant cycle 	4
6	Compliance with the IDEA Maintenance of Effort (MOE) requirement	 LEA in compliance with the IDEA Maintenance of Effort (MOE) requirement and reported on MOE to OSSE timely 	2
7	Performance on selected District of Columbia State Performance Plan (SPP) indicators	 LEA did not meet minimum "n" size for disability subgroup 	N/A

8	Evidence of correction of findings of noncompliance, including progress toward full compliance (points added to total score)	Less than 90% of noncompliance corrected within one year after the identification of the noncompliance	0
	Total	Number of Points Earned + Additional Points	17
	Тс	otal Possible Points from Applicable Elements	18
	Pe	ercentage of Points from Applicable Elements	94%

Appendix P

Eagle Academy

2011-2012 LEA Compliance Monitoring Report



Date of Notification: May 9, 2012

All Corrections Due by: November 9, 2012

Prepared by:
OSSE Quality Assurance & Monitoring Unit

LEA Directions for Compliance Monitoring Workbook

Compliance Summary

Step 1: Review the compliance summary.

the on-site visit. The purpose of the compliance summary is to provide the LEA with a summary of the quantitative data collected during

to verify that systemic change has occurred will not be the files that were reviewed during the on-site visit. For any item in which an LEA has noncompliance, additional files will be reviewed in order to verify that systemic changes have occurred and that the LEA is now correctly implementing the regulatory requirement. The files that will be reviewed

Student Level Noncompliance

Step 2: Review all student level noncompliance.

All instances of noncompliance must be corrected at an individual student level

Step 3: After all student level noncompliance has been corrected, sign and date the student level form

Executive Officer/Head of School) must sign and date the student level tracking sheet When corrections have been made for all items of noncompliance for each student, the appropriate administrator (Chief

Step 4: Submit verification of correction.

completec After the appropriate administrator has signed and dated the form, notify OSSE that the corrections have been

Submit evidence, as required, to OSSE for verification of corrections.

OSSE will verify that all individual student noncompliance has been corrected and also sign the form

LEA Level Noncompliance

Step 5: Review all LEA level noncompliance.

number of student files reviewed. was made. The compliance percentage is calculated by dividing the total number of students found compliant by the total corrective actions must also be completed. The LEA must also complete the LEA Action Log, specifying how correction For any LEA having less than 80% compliance total for each item on the Compliance Summary report, LEA leve

Step 6: After all LEA level noncompliance has been corrected, sign and date the LEA level form

Officer/Head of School) must sign and date the form for each item. When corrections have been made for each item of noncompliance, the appropriate administrator (Chief Executive

Step 7: Submit verification of correction.

Submit evidence, as required, to OSSE for verification of corrections After the appropriate administrator has signed and dated the form, notify OSSE that the actions have been completed

OSSE will verify that all LEA level corrective actions have been completed and also sign the form.

Additional Corrective Actions

Step 8: Review Section 4.1 - Additional LEA Corrections

required corrective action is outlined in Section 4.1. information and/or interviews, OSSE may identify additional noncompliance. If applicable, identified noncompliance and This section provides a summary of qualitative data collected during the on-site visit. Based on a review of additional

When corrections have been made, notify OSSE that the corrections have been completed

Submit evidence, as required, to OSSE for verification of corrections.

OSSE will verify that all corrective actions have been completed.

Certification Page

Step 9: Sign and date Certification.

certification form Executive Officer/Head of School) responsible for ensuring that corrections have been made must sign and date the Upon completion of ALL student level and LEA level corrective actions, the appropriate LEA administrator (Chief

Submission

Step 10: Submit the Certification form and all signature pages of the report.

Submit the Certification page and ALL signature pages to:

Mary Boatright, Director of Quality Assurance & Monitoring

OSSE, Department of Special Education

810 First Street, NE, 5th Floor

Washington, DC 20002

2011-2012 LEA Compliance Monitoring Report Eagle Academy

Date of Notification:

May 9, 2012

All Corrections Due By:

November 9, 2012

2011-2012 Individual Student

2011-2012 LEA Review Compliance Criteria:

80% or above

Compliance Criteria:

100%

Compilation Cittoria.	100/0						
		Individual Student File Review	ual St	udent	File F	Review	
		Par	t C to F	Part C to Part B Transition	ransit	ion	
Question	Legal Reference	Z	Yes	No	N A	Percentage	Corrective Actions
C2B 1: LEA Attended							
Transition Planning							
	§300.124(c)	60	0	0	60	NA	NA
	ln	itial Eva	aluatio	ns and	Reeva	Initial Evaluations and Reevaluations	
IEV 2: Parent Provided							Individual Student Corrections Must Be
Procedural Safeguards	§300.504(a)(1)	60	41	_	18	97.62%	Completed Where Noncompliance Identified
IEV 3: Parent Consent Prior to							Not Correctable at Student Level, No Additional
Initial Evaluation	§300.300(a)	60	39	4	17	90.70%	Actions Required
IEV 4: Variety of Assessments							
Used to Gather Relevant							
Information	§300.304	60	43	0	17	100.00%	Criteria Met
REV 5: Parent Consent Prior							Not Correctable at Student Level, No Additional
to Reevaluation	§300.300(c) (1)	60	18	1	41	94.74%	Actions Required
REV 6: IEP Team Review of							Individual Student Corrections Must Be
Existing Data	§300.305	60	24	1	35	96.00%	Completed Where Noncompliance Identified
REV 7: Variety of Sources							
Used to Determine Continued							Individual Student Corrections Must Be
Eligibility	§300.306(c)	60	22	1	37	95.65%	Completed Where Noncompliance Identified
		8	200			Constitution of the Consti	See and the second seco

			IEP D	IEP Development	ment		
Question	Legal Reference	Z _{II}	Yes	No.	NA A	Percentage	Corrective Actions
IEP 8: Parent Invited to IEP							Individual Student Corrections Must Be
Meeting	§300.322(a)	60	57	ω	0	95.00%	Completed Where Noncompliance Identified
	§300.321(a),						Not Correctable at Student Level, No Additional
Teacher Attended IEP Meeting	§300.321(e)	60	49	10	_	83.05%	Actions Required
IEP 10: LEA Designee	§300.321(a),						Not Correctable at Student Level, No Additional
Attended IEP Meeting	§300.321(e)	60	58	2		96.67%	Actions Required
IEP 11: IEP Contains							Individual Student Corrections Must Be
Measurable Annual Goal(s)	§300.320(a) (2)(i)	60	59	1		98.33%	Completed Where Noncompliance Identified
IEP 12: IEP Contains							
Measurable Annual Related							
Services Goal(s) in Areas of							
ST, PT, OT, Counseling or							Individual Student Corrections Must be
APE	§300.320(a) (2)(i)(B)	60	55	2	ω	96.49%	Completed Where Noncompliance Identified
IEP 13: IEP Contains							
Description of How Progress							
Towards Related Services Will							Individual Student Corrections Must Be
Be Measured	§300.320(a)(3)	60	55	2	ယ	96.49%	Completed Where Noncompliance identified
IEP 14: IEP Docments ESY							Individual Student Corrections Must Be
Was Considered	§300.106(a)(2)	60	59	1		98.33%	Completed Where Noncompliance Identified
IEP 15: PLAAFP States Affect							
of Disability in General							
Curriculum/Appropriate							Individual Student Corrections Must Be
Activities	§300.320(a)(1)	60	54	6		90.00%	Completed Where Noncompliance Identified
IEP 16: Student Informed of	1000						
Transfer of Rights When							
	§300.320(c)	60	0	0	60	NA	NA
IED 17: IED Team Considered							Individual Chiclent Corrections Must Re
200	8300 334(a)	200	л 0	_	>	7022 80	Completed Where Noncompliance Identified
Concerns of the Parents	§300.324(a)	60	99	1	0	98.33%	Completed Where Noncompliance Identified

		Least	Restri	Least Restrictive Environment	nviron	ment	
Question	Legal Reference	Z	Yes	No	N N	Percentage	Corrective Actions
LRE 18: Supplemental Aids and Services Used Before Removal From Regular							Individual Student Corrections Must Be
Education	§300.114(a)(2)(ii)	60	50	8	2	86.21%	Completed Where Noncompliance Identified
LRE 19: Consideration of Harmful Effects	\$300 116/d)	60	50	10		83 33%	Individual Student Corrections Must Be
			0	Discipline	e		-
DIS 20: Manifestation Determination	§300.530(e)	60	0	0	60	NA NA	NA
DIS 21: IEP Team Considered Use of Positive Behavioral							
es	§300.324(a)(2)	60	0	0	60	NA	NA
			Data	Data Verification	tion		
DAT 22: Student Name Same as Reported in SEDS	§300.211	60	60	0		100.00%	Criteria Met
DAT 23: Date of Birth Same as Reported in SEDS	§300.211	00	60	0		100.00%	Criteria Met
DAT 24: Primary Disability Same as Reported in SEDS	§300.211	60	59	4		98.33%	Individual Student Corrections Must Be Completed Where Noncompliance Identified
ß	§300.211	60	60	0		100.00%	Criteria Met
DAT 26: Initial Evaluation Date Same as Reported in SEDS	§300.211	60	49	0	11	100.00%	Criteria Met
DAT 27: Reevaluation Date Same as Reported in SEDS	§300.211	60	33	2	25	94.29%	Individual Student Corrections Must Be Completed Where Noncompliance Identified
	§300.211	60	59	_	0	98.33%	Individual Student Corrections Must Be Completed Where Noncompliance Identified
9: IEP Implementation ame as Reported in							Individual Student Corrections Must Be
SEDS	§300.211	60	58	2	0	96.67%	Completed Where Noncompliance Identified

			EA L	LEA Level Review	eview		
Question	Legal Reference	Z	Yes	N _o	N N	Percentage	Corrective Actions
DAT 30: LEA Entered All Students Referred to Special Education into SEDS	§300.211	09	60	0		100.00%	Criteria Met
			Disput	Dispute Resolution	lution		
Question	Legal Reference	Z	Yes	No	NA A	Percentage	Corrective Actions
DSP 31: LEA implements HODs in Timely Manner	§300.600(e)	_			_	NA	NA
DSP 32: LEA Provides Information to OSSE	OSSE State				_	\$	
DSP 33: LEA Timely	8300 800(6)				٠ .	3	
		Access	to ins	Access to Instructional Materials	nal Ma	terials	
NIM 34: LEA Provision of Instructional Materials	§300.172	_			_	NA	NA
				Fiscal			
FIS 35: LEA Policy/Procedure							
Governing Budgets	§80.20	_				100.00%	Criteria Met
FIS 36: LEA Has Procurment Policy/Procedureto Ensure							
Contractors Perform in							
Accordance of Contract/Purchase Order	\$\$80.36(b)(1), (b)(2)	<u> </u>	_			100.00%	Criteria Met
IDEA	OSSE GAN	_	_			100.00%	Criteria Met
FIS 38: LEA Documentation of Obligation and Reimbursement of Federal Funds Within Grant							
Period	§80.23	_	_			100.00%	Criteria Met

NA	N	_			1	§80.20 OSSE GAN	and Retained Invoices for Expenditures in IDEA RW
Criteria Met	100.00%			_	_	§80.20 OMB Circular A-87	9
NA	NA	_			1	§80.36	lures
NA	NA NA			7	0	§80.20(b)(6)	FIS 46: LEA Has Source Documentation for Items For Which It Purchased and Sought Reimbursement from IDEA Funds
Criteria Met	100.00%			_	_	OMB Circular A-87	FIS 45: LEA Tracks Personnel Supported by IDEA Grant Funds
LEA Corrective Actions Must Be Completed	0.00%		_		_	OMB Circular A-87	
Criteria Met	100.00%			_	_	§80.20	FIS 43: LEA Accurately Tracks IDEA Expenditures, Including Set-Asides
Criteria Met	100.00%			ے	_	§80.20	FIS 42: LEA Accounting Record to Ensure Federal Funds Are Not Co-Mingled
Criteria Met	100.00%			<u> </u>	<u> </u>	§80.36(b)	FIS 41: LEA Code of Conduct For Employees Administering Contracts
Criteria Met	100.00%			_	_	§80.32	FIS 40: LEA Controls in Place to Protect Assets Over \$5,000
Criteria Met	100.00%				_	§80.42 GEPA	FIS 39: LEA Retention of Financial Records for 5 Years
Corrective Actions	Percentage	N.	No	Yes	Z	Legal Reference	Question

FIS 50: LEA Correctly Procures, Utilizes and Charges Construction Expenses OMB Circular A-87 1 NA
100 mg
1 NA
1 NA
NA Z
N N
7
D

				Fiscal			
Question	Legal Reference	Z _{II}	Yes	No	N _A	Percentage	Corrective Actions
FIS 51: LEA Utilizes IDEA	§300.226						
	§300.646	1		N.	_	NA	NA
FIS 52: LEA Properly Tracks							
	§300.226(d)	_			_	NA	NA
FIS 53: LEA Consultation with							
Representative/Parents of							
Parentally-placed Private							
School Students with						A STATE OF THE PARTY OF THE PAR	
	§300.134	-			-	NA	NA
FIS 54: LEA Seeks							
Reimbursement for Serving							
Parentally-placed Students							
with Disabilities in Private							
Schools	§300.134	-			_	NA	NA
FIS 55: LEA Reduction of							
Expenditures for the Education							
of Students with Disabilities	§300.203	_			_	NA	NA

Appendix Q



Annual Report 2009



Ronald A. Hasty Principal Cassandra S. Pinkney
Executive Director & Founder

A. Mission Statement

The mission of The Eagle Academy Public Charter School is to build the foundation for a promising future for all students in a *rich*, *robust* learning environment that fosters *creativity*,

problem solving abilities, and emphasizing cognitive, social and emotional growth by engaging children as active learners.

EAGLE ACADEMY PCS STATEMENTS OF BELIEF

Eagle Academy Public Charter School, a culturally sensitive Early Childhood Learning Community, believes in the following:

- That each classroom setting serves as a provocative learning environment which promotes learning experiences inspiring a sense of awe and wonderment for the young learner.
- That a carefully constructed bridge between school and home encourages and invites parents/guardians to be partners in the education of their child.
- That promoting language acquisition and literacy development through the use of developmentally appropriate practices is a critical component of the early learning years.
- That new discoveries are planned with intentionality to encourage students to be independent, critical thinkers, developing at their own pace.
- That our stakeholders must be committed to the social competence, emotional well being, and individual cognitive growth of all students, in order to achieve and exceed State Early Childhood standards.
- That students learn at high levels through hands-on, creative and imaginative learning opportunities while building a sense of joy for life-long-learning.
- That professional development, training and reflective practices build a common language and a
 deeper understanding of the teaching and learning process for the faculty and lead to improved
 academic and social outcomes for students.

B. School Program

Grade and age levels served*

1. Eagle Academy Public Charter is an early childhood center serving the educational and social emotional needs of students attending:

Eagle Pre-School, Age 3 (must be 3 by December 31 of each year) Pre-Kindergarten, Age 4 Kindergarten, Age 5.

The DCPCSB has granted the extension of educational services beginning 2008 – 2009 to serve students attending first grade.

2. Brief summary of curriculum design and instructional approach, including provisions that are made for students with disabilities and students who are limited- or non-English proficient

The Eagle Academy Public Charter School offers a high quality educational program committed to building social competence, emotional well being, and individual cognitive growth in all students, and to achieve and exceed State Early Childhood standards.

All educators provide a developmentally appropriate, child-centered, hands-on learning environment rich with language development, while implementing curricula and instructional programs that involve active learning and support for all students at their levels of readiness. The educational practices at Eagle Academy meet the standards established by NAEYC and the National Head Start. Eagle has blended the Head Start curriculum with Core Knowledge for Pre-school. At the Pre-Kindergarten level teachers use the Early Learning Standards to inform their practice utilizing the scientifically research based Houghton Mifflin reading and mathematics program. At the Kindergarten Level, the faculty has implemented developmental reading using Houghton Mifflin materials.

All faculty and staff focus on vocabulary development throughout the day, engaging children in language and content rich discussions, modeling language and through reading award-winning literature. A professional librarian works with all students and families and provides weekly opportunities to read books from a vast selection of carefully chosen genres.

Students are provided with multiple opportunities to delve deeply into areas of interests, allowing them to develop deep insights in their areas of study. The courses of inquiry are tailored to each student's level and their demonstrations of learning are celebrated with classmates and families. This system of recognition allows students who have different rates of growth to share success in the same classroom. This year the students also participated in a Science Fair that was judged by the scientists from the Navy Yard as a result of an ongoing partnership with them.

Eagle Academy PCS spotlights the benefits of inclusive education and early intervention as a key educational focus. We enroll students with disabilities from Level 1 through Level 4. Regular education students and classified students learn together as required by law and by best educational practice. Students with disabilities can often outgrow apparent problems with the correct support at home and at school. Due to early intervention, many of the students who come to Eagle with a disability label leave the school with a regular education label and no longer require the support of special services. General education students and students with disabilities learn to grow educationally and to interact appropriately with peers.

This model embraces the belief that general education students and students with disabilities can learn to accept the disability as well as the challenge of growing and learning in a multi-level classroom. Students who require that 100% of their time be spent in a self-contained classroom (based upon their I.E.P.s) are served at Eagle Academy. Eagle Academy was one of the first schools with a primarily general education population to include Non-Categorical students as part of the recruitment process. No Limited English Proficient students were enrolled at Eagle for the 2008-2009 school year. We are prepared to a provide quality education to any students wishing to enroll in the future.

3. Brief description of key mission-related programs

Eagle Academy PCS faculty, staff and the families we serve are committed to the mission and vision of this unique early childhood community. The administrators, faculty and staff utilize the lessons learned from the Design for the Future, the Middle States protocol, applying the Middle States standards to guide the education programs.

The school environment and culture developed and nurtured by administrators, faculty, staff and families facilitate the implementation of best practices to sustain a high quality education program. In an effort to continue the commitment to acknowledge and implement the idea of a 'common language' for teaching and learning and understanding of the components for key mission-related programs, Eagle PCS allocates two weeks prior to the students fall arrival for professional development and training focused on knowledge of skills and data driven strategies to sustain this high quality program. The technology program continues to grow as faculty seeks opportunities for student experiences that are developmentally appropriate. Ongoing professional development, training and support are available to teachers during the school day, throughout the school year.

Our students experience consistency throughout the school. Classroom routines enable students to feel secure in their school environment, to learn to work with peers, to express emotions with words rather than physical actions, and accept direct interventions by staff designed to facilitate social growth. The faculty is well schooled in the cultivation of developmental skills in our students in the social and emotional areas.

Eagle Academy plans multiple meaningful events throughout the year to provide families with opportunities to engage in their child's education. A photo gallery displayed throughout the halls captures events and visitors can see how families, faculty and staff build connections to the mission of the school.

Bi-weekly parent programs and monthly Parent Association Program meetings at Eagle provide a hub for drawing parent activity. This year parent participation was heightened through a number of events including our yearly science fair where parents and students worked together to explore topics. These and numerous other varied and regularly scheduled learning opportunities drew 84% of the families to participate at least once and helped to support our efforts to achieve the mission.

Eagle Academy provides a strong and consistent health program, which ensures student health and well being. The school is in its fourth year of a visitation program with Howard University Medical School's Pediatric Interns. The interns provide support for the emotional, social, and personal growth of the students as well as their physical health.

4. School year and hours of operation

School Year August to June

Hours of Operation: 8:30am- 4:00pm (After School Service 4:00pm-6:00pm)

C. School Staff

1. Name and titles of those in key leadership positions in the school.

Davene White, RN, MPH, Chairperson, Board of Trustees

Gowon Thorpe, Treasurer

Betty Williams, Secretary

Cassandra Pinkney, M.A., Executive Director

Ron Hasty, M. Ed., Principal

Joe M. Smith, Ph.D., Director of Finance

Trenice Jett-Jones, Special Education Coordinator

- 2. Number of teachers* 20
- 3. Number of teacher aides* 14
- 4. Average class size* 18
- 5. Qualifications and assignments of school staff* See data sheet
- 6. Staff attrition rate* .01 %
- 7. Salary range and average salary, for teachers and administrators.* \$39,000 to \$125,000

D. Student Characteristics

1. Number of students enrolled, by grade level*

Pre-School - 116

Pre-Kindergarten - 127

Kindergarten – 77

Non-Category Special Education –10 (one counted in kindergarten and graduated)

- 2. Student attrition rate during the year reported*16%
- 3. Student re-enrollment*88.5%
- 4. Demographics*See Data Sheet

Data Sheet

School: Eagle Academy Public Charter School

Dates of School Year 2008-09: August 25, 2008 – June 12, 2009

Hours of Operation: 8:30 AM – 4:00 PM After school program available

Student Enrollment (based on audited enrollment):

- 1) Enrollment: 226
- 2) Grades/Ages Served: Pre-School, Pre-K and Kindergarten
- 3) Race/Ethnicity:

92% African-American (non-Hispanic)

3% Hispanic

3 % Asian/Pacific Islander

2 % Caucasian (non-Hispanic)

0 % American Indian/Alaskan Native

0 % Other

- 4) 62% Low-Income (qualifying for free or reduced cost lunch)
- 5) 14% Special Education
- 6) 0% LEP/NEP
- 7) 50% Male
- 8) 50% Female
- 9) Average Class Size: 18 (core subjects only—do not include specials)
- 10) Student: Teacher Ratio: 10:1 (the total reported students divided by the number FTE classroom teachers; do not include special needs teachers unless that is your school's focus)
- 11) Average Daily Membership: 301
- 12) Average Daily Attendance: 89%
- 13) Re-enrollment Rate: 88.5%

Student Attrition:

- 14) Number of students transferring out of school: .01%
- 15) Number of dropouts: 0 (students not enrolling in other educational program)

Grade Advancement:

16) Promotion rate: 99% (the percentage of students that moved to the next grade level)

17) Graduation rate: NA (see pg, 4, "Definitions", for calculation)

Eagle Academy Public Charter School Charter School Annual Report Data Worksheet*

Position	Number	Number with Bachelors degree	Number with Masters degree or higher	Number with degree in field	Number with license in field (optional)	Number meeting NCLB HQT requirements	Percentage meeting NCLB HQT requirements
Director	1	1	1	1		1	100%
Principal	1	1	1	1		1	100%
Assistant Principal	1	1	1	1	1	1	100%
Classroom Teachers	20	1	5	15	0	15	75%
Special Subject Teachers	2	1	0	1	0	1	50%
Bilingual/ESL Teachers	0	0	0	0	1	0	0
Special Education Teachers	3	1	2	3	3	3	100%
Vocational/Career Teachers	0	0	0	0	0	0	N/A
Building Resource Teachers	0	0	0	0	0	0	0
Counselors	0	0	0	0	0	0	N/A
Librarians/Media Specialists	1	1	1	1	1	1	N/A
Coordinators	2	1	0	0	0	0	
Classroom Aides	10	N/A	N/A	N/A	N/A	13	68%
Title I Educational Aides	4	N/A	N/A	N/A	N/A	4	100%

Staff Data:

Staff Attrition Rate: .01% (the percentage of teachers that were employed by the school at the beginning of one school year but are no longer employed at the beginning of the following school year)

Salary Range for teachers: \$39,000 to \$57,000

Average Teacher Salary: \$46,138.55

Salary Range for school administrators: \$82,000 to \$125,000

Number of school administrators: 3

Salary Range for central office administrators: NA

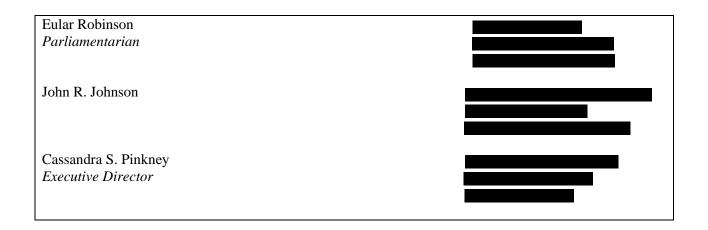
Number of central office administrators: NA

- 5. Percentage of limited- and non-English proficient students* 0
- 6. Percentage of students with special education IEPs*14%
- 7. Percentage of students qualifying for free or reduced price lunch program*61%
- 8. Average daily membership* 301
- 9. Average daily attendance* 89%

E. Governance

1. Board of Trustees members (names, addresses, and affiliations), officers, and committee assignments. Please identify parent members.

Eagle Academy Board Member Roster 2008-2009	
Davene M. White	
Chairperson	
Betty Williams	
Secretary	
Shannon Settle (P)	
Sharon Floyd (P) New	
Gowon Thorpe Acting Treasurer	
Acting Treasurer	
Paul Dalton	



(Finance Committee)

2. Advisory committees (member names and affiliations) Parents Organization: Mykia Mahan, **President**;

Finance

1. A copy of the school's approved budget for the Fiscal Year 2008-09

Eagle Academy PCS		Approved			
Budget	2008-2009SY	Budget			
			Column A	Column C	Column D
				Total	Percent of
			501(c)3 School	Revenues by	Total
			Applicant	Funding	Public
REVENUES			1 Ippireum	Source	Funding
	Per Pupil Charter Payments		3,804,426	3,804,426	
	Per Pupil Facilities Allowance		1,025,970	1,025,970	
	Special Education		459,548	459,548	
	Summer School		186,363	186,363	
	Federal Entitlements NCLB		187,900	187,900	
	Other Government				
B/L	Funding/Grants		70,000	70,000	
		Total Public Funding	5,734,207	5,734,207	
	Headstart	runding	470,000	470,000	
550					
550	Summer Camp		55,000	55,000	
	Lease revenue		80,400	80,400	
	Paid Lunch		23,750	23,750	
	Property Tax Rebate		202,000	202,000	
	Other Income (aftercare)	Total Non-	170,000	170,000	
		Public Funding	1,001,150	1,001,150	
	TOTAL REVENUES	1 thomas 1 through	\$6,735,357	\$6,735,357	
	101111111111111111111111111111111111111		40,722,227	\$0,700,007	
			501(c)3		Percent of
			School	Combined	Total
EXPENSES			Applicant	Total	Public Funding
Personnel Salaries					1 unung
and Benefits					
	Administrative Salaries				
	Administrative Salaries		448,800	448,800	0.07826715
	Clerical Salaries		76,200	76,200	0.01328867
	Instructional Staff				
	Teachers Salaries		1,212,083	1,212,083	0.2113777
	Teacher Aides/Assistance				
	Salaries Other Education Professionals		491,735	491,735	0.08575466
	Other Education Professionals Salaries		140,400	140,400	0.02448464
5000	ERF Trainers (3)		15,000	15,000	0.00261588
3000	Support Services		13,000	13,000	0.00201300
3.5	Custodial Salaries		104,621	104,621	0.01824508
3.3	Before/Aftercare		95,000	95,000	0.01624308
	Summer School Staff	+	35,000	35,000	0.01636724
23%	Employee Benefits			1	0.1017548
25%	1 7		\$3,483	\$83,483	İ
	Subtotal: Personnel Costs		\$3,202,322	\$3,202,322	0.47544958
Direct Student Costs					
100	Textbooks/Curriculum		33,000	33,000	0.00575494
250	Student Supplies and Materials		82,500	82,500	0.00373494
250	Student Supplies and Materials		62,300	02,300	0.01436734

l	Library and Media Center	1 1			1 1
	Materials		15,000	15,000	0.00261588
75	Computers and Materials		24,750	24,750	0.0043162
	Other Instructional Equipment		3,000	3,000	0.00052318
	Classroom Furnishings and				
2500	Supplies		12,500	12,500	0.0021799
175	Student Assessment Materials		7,700	7,700	0.00134282
5000	Contracted Student Services		220,000	220,000	0.03836625
1.50	Summer School Expenses		15,950	15,950	0.00278155
150	Miscellaneous Student Costs ** Parent Program Staff &		49,500	49,500	0.00863241
	Consultants		14,000	14,000	0.01699184
	Subtotal: Direct Student		,,	,	
	Costs		\$477,900	\$477,900	0.08334196
_					
Occupancy Expenses					
	Lease		893,701	893,701	0.15585434
10.45	Operations including utilities Building Maintenance and		525,854	525,854	0.09170483
	Repairs		3,500	3,500	0.00061037
1000	Janitorial Supplies		12,000	12.000	0.0020927
	Equipment Rental and		,	,000	
500	Maintenance		6,000	6,000	0.00104635
	Contracted Building Services		8,343	8,343	0.00145495
	Subtotal: Occupancy		¢1 440 209	\$1,449,398	0.25276355
Office Expenses	Expenses		\$1,449,398	\$1,449,390	0.23270333
20	Office Supplies and Materials		6,600	6,600	0.00115099
20	Office Furnishings and		0,000	0,000	0.00113099
	Equipment		6,000	6,000	0.00104635
	Office Equipment Rental and		62 0.44	62.044	0.01005040
1000	Maintenance		62,844	62,844	0.01095949
1800	Telephone/Telecommunications Legal, Accounting and Payroll		21,600	21,600	0.00376687
	Services		55,000	55,000	0.00959156
20	Printing and Copying		6,600	6,600	0.00115099
15	Postage and Shipping		4,950	4,950	0.00086324
2500	Technology contract		30,000	30,000	0.00617509
	HR Contract		48,000	48,000	0.00988014
	Marketing		30,000	30,000	0.00523176
	Subtotal: Office Expenses		\$271,594	\$271,594	0.04736383
General Expenses					
_	Insurance		33,000	33,000	0.00575494
	Loan Repayment		14,000	14,000	0.00244149
	Debt			0	0
3.45	Food Service		135,254	135,254	0.02358719
0.25	Before/After Care snacks		7,125	7,125	0.00124254
	Administration Fee (to PCSB)		28,671	28,671	0.005
	Travel		36,000	36,000	0.00627811
	Depreciation		24,124	24,124	0.00420703
	Staff Development Costs		35,000	35,000	0.00610372
	Travel	12,000			

	Conferences		6,000			
	Consultants		17,000			
	Repay Loan			125,096	125,096	0.02181575
	Other General Expense			5,000	5,000	0.00087196
	Subtotal: General Expenses			\$443,270	\$443,270	0.07730273
	TOTAL EXPENSES			\$5,844,485	\$5,844,485	1.01923164
EXCESS (OR DEFICIENCY)				\$890,872	\$890,872	0.15536096
ASSUMPTIONS						
	Student Enrollment			330		
	Facility Size (square footage)			50,321		
	Average Teacher Salary			48,032		
	Student/Teacher Ratio			13.47		
	Other Major Assumptions			See Notes		
NOTES:	Students		teachers			
	Pre-S	120	Classroom	20	940,000	
	Pre-K	120	Spec Ed	1	47,000	
	K	90	Resource Tchr	2	90,000	
	Total	330	Librarian	0.50	26,780	
			Sp/Lang Ther	1.00	73,000	
			total	24.50	1,176,780	
				average	48,032	
Rental			Other Professional			
50321			Headstart Dir	46,350		
17.76	893,701		Activities Coor	58,000		
			Nurse	36,050		
				140,400		

School Performance

This section will report on what has been learned about the school's performance against the goals contained in its accountability plan. The section also will describe actions that are being taken to use accountability information to improve school programs, practices, and performance. Finally, the section will describe how the information is being reported to parents and the public.

A. Evidence of Performance and Progress insert Data Report from PCSB



2008-2009 Accountability Plan Summary

Eagle Academy Public Charter School

Reviewer: Carolyn Trice Date: July 20, 200

I. ACADEMIC OBJECTIVES

Annual Target 2008-2009	Data Provided 2009	Target Met?	Comments
1.1	School Reported: 85%	YES	Average of scores of Pre-S & Pre-K students
Pre-S and Pre-K will average 75-85% on	(86% - Pre-K; 84% - Pre-S)		
the Brigance Profile for literacy			Pre-S averaged 84%
	Evidence: Verified students averaged		Pre-K averaged 86%
	85% on the Brigance Developmental		
	Profile for literacy /readiness.		Although the performance indicator is the "percent of students"
			demonstrating proficiency", the school has not been able to
	Baseline: 74%		define proficiency on this instrument. Therefore, Eagle Academy
			has reported and PCSB has verified the average score earned on
			the assessment. It is strongly suggested that the school either re-
			state the performance indicator to reflect average scores or
			determine proficiency and gather and report the data accordingly.
			'04 -'05 - 74% (Baseline)
			'05 –'06 – No data provided
			'06-'07 – 79%
			'07-08 – 84%
			'08-09 – 85%
1.2	School Reported: 85%	YES	Average of scores of Pre-S & Pre-K students
Pre-S and Pre-K will average 75-85% on	(86% - Pre-K; 84% - Pre-S)		
the Brigance Profile for numeracy			Pre-S averaged 84%
			Pre-K averaged 86%
	Evidence: Verified students averaged		
	85% on the Brigance Developmental		The assessment does not have a separate "literacy skills" section.
	Profile for literacy /readiness.		The assessment focuses on the "whole child." Therefore, the
			student performance data is used for both literacy and math
			academic play targets. The section headings are as follows:

Annual Target 2008-2009	Data Provided 2009	Target Met?	Comments
	Baseline: 61%		general information, social emotional, self-help, fine motor, gross, communication, work habit, and class participation.
			School leaders recognize that Academic Play does not provide discrete math and literacy scores, thus the leadership team added the Houghton Mifflin assessment and the Brigance Profile for a more concise evaluation of literacy skill development.
			Eagle Academy uses a score of "11" to determine proficiency for Academic Play
			'03'- 04 - 61% '04-'05 - 73% '05-'06 - 89.4%
			'06-'07 - 79% '07-08 - 84% '08-09 - 85%
1.3 Average score of 80-90% in literacy on Brigance Profile for K students.	School Reported: 92% Evidence: Verified 92% per	YES	Average of scores based on the Brigance Profile for literacy/readiness.
	Brigance Profile assessment for literacy/readiness. Baseline: 91%		The assessment does not have a separate "literacy skills" section. The assessment focuses on the "whole child." Therefore, the student performance data is used for both literacy and math academic play targets. The section headings are as follows: general information, social emotional, self-help, fine motor, gross, communication, work habit, and class participation.
			'03-'04 - 91% '04-'05 - 91% '05-'06 - 85% '06-'07 - 86%
			'07-08 - 89% '08-09 - 92%

Annual Target 2008-2009	Data Provided 2009	Target Met?	Comments
1.4a Average scores of 80-90% for Kindergarten students on Brigance Profile for numeracy	School Reported: 92% Evidence: Verified 92% per Brigance Profile assessment for numeracy/readiness. Baseline: 91%	YES	Average of scores based on the Brigance Profile for literacy/readiness. The assessment does not have a separate "literacy skills" section. The assessment focuses on the "whole child." Therefore, the student performance data is used for both literacy and math academic play targets. The section headings are as follows: general information, social emotional, self-help, fine motor, gross, communication, work habit, and class participation. '03-'04-91% '04-'05-93% '05-'06-83% '06-'07-86% '07-08-89% '08-09-92%
1.4b 2% annual increase in percentage of kindergarten students at proficiency/mastery level in mathematical skills	School Reported: 93% Evidence: Verified 93% of students scored at proficiency/mastery level on Houghton Mifflin kindergarten curriculum assessment Baseline: 82% ('03-04)	YES	Past performance '03-04 - 82% '04-05 - 82% '05-06 - 85% '06-07 - 85% '07-08 - 77% '08-09 - 93%
1.5 85-90 % of Preschool/Pre-Kindergarten students will demonstrate an average readiness score of 80-90%	School Reported: No data reported Evidence: No data reported Baseline: 61%	No	No data provided The assessment does not have a separate "literacy skills" section. The assessment focuses on the "whole child." Therefore, the student performance data is used for both literacy and math academic play targets. The section headings are as follows: general information, social emotional, self-help, fine motor, gross, communication, work habit, and class participation. School leaders recognize that Academic Play does not provide discrete math and literacy scores, thus the leadership team added the Houghton Mifflin assessment and the Brigance Profile for a

Annual Target 2008-2009	Data Provided 2009	Target Met?	Comments
			more concise evaluation of literacy skill development.
			Eagle Academy uses a score of "11" to determine proficiency for Academic Play
			'03-'04 – 61% '04-'05 – 82% '05-'06 – 89% '06-'07 – 90% '07-08 – No data provided
1.6 80-90% of Kindergarten students	School Reported: 92%	YES	Past performance
scoring at proficiency/mastery level in	Evidence: 92% per summary sheets		['] 03-04 – 83%
literacy/reading	of Houghton Mifflin Kindergarten		['] 04-05 – 91%
	Assessment and review of student		'05-06 – 96%
	records.		'06-07 - 72% '07-08 - 84%
	Baseline: 82.5%		'08-09 - 92%
1.7	School Reported: 94% for Pre-S and	YES	Past performance
85-95% of Pre-school/Pre-Kindergarten	95% for Pre-K		Pre-k average score – 91%
students will score proficient on			Pre-S average score – 90.6%
social/emotional adjustment measure.	Evidence: 95% (94.5%) average		
	score per summary sheet on		'03-04 - 86%
	Learning Accomplishment Profile		['] 04-05 – 86%
	(Pre-S, Pre-K) and random review of		['] 05-06 – 96%
	student records		['] 06-07 – 98%
	Baseline: 86%		'07-08 – 91% '08-09 – 95%
1.8	School Reported: 98%	YES	Past performance
85-95% of Kindergarten students will	<u> </u>	120	- ass personness
score proficient on social/emotional	Evidence: 98% per average scores on		'03-04 – 100%
adjustment measure.	Learning Accomplishment Profile-R		'04-05 – No data reported

Annual Target 2008-2009	Data Provided 2009	Target Met?	Comments
	Baseline: 100%		'05-06 - 100% '06-07 - 98% '07-08 - 98% '08-09 - 98%
1.9 75-85% of students receiving special education services will demonstrate adequate yearly progress.	School Reported: 80% (79.5%) Evidence: Verified 80% of students demonstrated progress on IEP reports Baseline: 61%	YES	Based on percentage of special education students who achieve 80% mastery of academic IEP goals based on yearly IEP 5 out of 12 students achieved 80% mastery Past Performance '03-04 - 61% '04-05 - 66% '05-06 - 80% '06-07 - 88% '07-08 - 69% '08-09 - 80%
2.1 a 92% Kindergarten students will attend school.	School Reported: 91% Evidence: Verified 91% (91.06%) through OLAMS	NO	
2.1 b 85% of Pre-S and Pre-K will attend school	School Reported: Pre-school – 87% (87.22%); Pre-K – 89% (88.9%) Evidence: Verified 88% average Pre-S and Pre-K attendance through OLAMS	YES	
2.2 30-50% of parents will participate in at least one event during the school year.	School Reported: 84% Evidence: 84% of parents participated in at least one activity during the school year	YES	Per spreadsheet, parents attended at least one out of 16 school-sponsored events. Past Performance

Annual Target 2008-2009	Data Provided 2009	Target Met?	Comments
	Baseline: 78%		'03-04 – 78% '04-05 – No data reported '05-06 – No data reported '06-07 – 79% '07-08 – No data reported '08-09 – 84%
2.3 a 80-90% of parents responding to the Parent Satisfaction Survey will have an average score of 4 or above.	School Reported: 80% Evidence: Verified 80% per Tally Sheet of responses on Parent Satisfaction Survey. Baseline: 97%	YES	43 out of the 54 surveys returned indicated an average score of 4 (agree) or 5 (strongly agree) on the Parent Satisfaction Survey. School reported that survey numbers are low because survey was administered in June rather than May.) Note: If school uses a Likert Scale to score surveys in the future, be sure ratings are balanced and language is consistent (i.e. strongly agree/agree must be balanced with a strongly disagree/disagree, etc.) Past Performance '03-04 - 97% '04-05 - No data '05-06 - No data '06-07 - 97% '07-08 - 99% '08-09 - 80%
2.3 b 80-85% of teachers will have an average score of 4 or above on a Staff Satisfaction Survey.	School Reported: 100% Evidence: Verified 100% per analysis of individual Staff Satisfaction Surveys. Baseline: 82%	YES	100% of the teachers had average rating of 4 or above on the Staff Satisfaction Survey. Past Performance '03-04 - 82% '04-05 - No data '05-06 - No data '06-07 - 81% '07-08 - 82% '08-09 - 100%

Academic Targets Met - 9
Academic Targets not Met - 1
Total -Academic Targets - 10

Non-Academic Targets Met - 4 Non-Academic Targets not Met - 1 Total Non-Academic Targets - 5

a. Student Academic Performance:

Annual Target 2008 – 2009

1.1 Pre-S and Pre-K will average 75-85% on the Brigance Profile for literacy

Eagle Academy achieved its target for 2008 – 2009 school year with the students in Pre-S and Pre-K achieving an average of 85%. This is the fourth year of steady progress demonstrating student learning.

Annual Target 2008 – 2009

1.2

Pre-S and Pre-K will average 75-85% on the Brigance Profile for numeracy

Eagle Academy achieved this target for 2008 – 2009 school year with the students in Pre-K achieving an average of 85%. This is the fourth year of steady progress demonstrating students learning about numeracy.

Annual Target 2008 – 2009

1.3 Average score of 80-90% in literacy on Brigance Profile for K students.

Eagle Academy achieved its target for the 2008 - 2009 school year with K students averaging 92% on the Brigance. This is the fourth year of steady progress demonstrating growth in students learning.

Annual Target 2008 – 2009

1.5

85-90~% of Preschool/Pre-Kindergarten students $% 10^{10}$ will demonstrate an average readiness score of 80-90%

Eagle Academy did not report data on this target

Annual Target 2008 – 2009

1.6

80-90% of Kindergarten students scoring at proficiency/mastery level in literacy/reading

Eagle Academy achieved its target for the 2008 - 2009 school year with students with 92% of Kindergarten students scoring at proficiency/mastery level in literacy/reading. This is the third year of mastery level in literacy/reading demonstrating continuous progress during the last three years.

Accountability Plan Performance Worksheet

Complete the matrix below with the academic and student non-academic performance objectives that appear in your school's approved accountability plan, most recent version of unapproved plan, or a revision of the accountability plan in the approved application that is better aligned with the program as implemented. For each objective, include the targets, *if established*, and the actual performance each year. Please use verified performance data from previous PCSB's Accountability Plan Summaries.

Academic Performa	nce Objectives						
Performance Objective or Goal	Baseline Data (Year One Performance)	Annual Target	Five-Year Target	Year Two Performance	Year Three Performance	Year Four Performance	Year Five Performance
1.1 Pre-S and Pre-K will average 75-85% on the Brigance Profile for literacy	74%	75-83%	75-83%	No Data	79%	84%	85%
1.2 Pre-S and Pre-K will average 75-85% on the Brigance Profile for numeracy	61%	75 -85%	75 –85%	89.%	79%	84%	85%
1.3 Average score of 80- 90% in literacy on Brigance Profile for K students.	91%	80-90%	80-90%	91%	86%	89%	92%
1.4a Average scores of 80- 90% for Kindergarten students on Brigance Profile for numeracy	91%	80-90%	80-90%	85%	86%	89%	93%
1.4b 2% annual increase in percentage of kindergarten students at proficiency/mastery level in mathematical skills	82%	84%	86%	85%	85%	77%	94%

1.5				_			
85-90 % of Preschool/Pre-	61%	85-90%	85-90%	62%	89%	90%	No Data
Kindergarten students							
will demonstrate an							
average readiness							
score of 80-90% 16							
80-90% of	83%	80-90%	80-90%	96%	72%	84%	92%
Kindergarten students							
scoring at proficiency/mastery							
level in							
literacy/reading							
1.7	0.534	0.50.5	0.5.0.5	0.504			0.50
85-95% of Pre- school/Pre-	86%	85-95%	85-95%	96%	98%	91%	95%
Kindergarten students							
will score proficient							
on social/emotional							
adjustment measure.							
1.8							
85-95% of	100%	85-95%	85-95%	98%	100%	98%	95%
Kindergarten students will score proficient							
on social/emotional							
adjustment measure.							
1.9 75-85% of students	C10/	75.050/	75.050/	000/	000/	CON/	000/
receiving special	61%	75-85%	75-85%	80%	88%	69%	80%
education services							
will demonstrate							
adequate yearly progress.							
progress.							
l	1	l	l .	l	l .	l	ı

Student Non-Acade	mic Performanc	e Objective	S				
Performance Objective or Goal	Baseline Data (Year One Performance)	Annual Target	Five-Year Target	Year Two Performance	Year Three Performance	Year Four Performance	Year Five Performance
2.1 a 92% Kindergarten students will attend school.	87%	92%	92%	83%	No data	91%	91.06%
2.1 b 85% of Pre-S and Pre-K will attend school	87%	85	85	No data	83%	88%	87%
2.2 30-50% of parents will participate in at least one event during the school year.	78%	30-50%	30-50%	No data	79%	No data	84%
2.3 a 80-90% of parents responding to the Parent Satisfaction Survey will have an average score of 4 or above.	97%	80-90%	80-90%	No data	97%	99%	80%
2.3 b 80-85% of teachers will have an average score of 4 or above on a Staff Satisfaction Survey.	82%	80-85%	80-85%	No data	81%	82%	100%

b. Student Non-Academic Performance

 Using the Accountability Plan Performance Worksheet, provide a report of performance on each of the non-academic performance indicators included in the school's accountability plan.

Student Non-Academic Performance

Annual Target 2008 – 2009

1.7

85-95% of Pre-school/Pre-Kindergarten students will score proficient on social/emotional adjustment measure.

Eagle Academy achieved its target for the 2008 - 2009 school year. 95 % of Pre- school and Pre-Kindergarten students scored proficient on social/emotional adjustment measure. Eagle continues to make substantial gains in achieving the target.

Annual Target 2008 – 2009

1.8

85-95% of Kindergarten students will score proficient on social/emotional adjustment measure.

Eagle Academy achieved its target for the 2008 – 2009 school year. 98% of the Kindergarten students surpassed the target scoring proficient on the social/emotional measure.

Annual Target 2008 – 2009

1.9

75-85% of students receiving special education services will demonstrate adequate yearly progress.

Eagle Academy achieved its target for the 2008 - 2009 school year as evidenced with 80% of students demonstrated adequate progress on IEP reports These results surpassed accomplishments from the last school year.

Annual Target 2008 – 2009

2.1 a

92% Kindergarten students will attend school.

Eagle Academy missed its target for the 2008 - 2009 school year with kindergarten attendance at 91.06%, just short of the 92%. The administration and faculty continues to work with families to ensure high attendance rate.

Annual Target 2008 – 2009

2.1 b

85% of Pre-S and Pre-K will attend school

Eagle Academy achieved its target for the 2008 – 2009 school year Eagle Academy verified 88% average Pre-S and Pre-K attendance through OLAMS. The administration and faculty diligently work to encourage parents to bring their young children to school daily.

Annual Target 2008 – 2009

2.2

30-50% of parents will participate in at least one event during the school year

Eagle Academy achieved its target for the 2008 - 2009 school year and achieved 80% parent participation rate. The school provides ongoing activities that engage parents in participation.

Annual Target 2008 – 2009

2.3 b

80-85% of teachers will have an average score of 4 or above on a Staff Satisfaction Survey.

Eagle Academy achieved its target for the 2008 - 2009 school year. Eagle Academy parents responded to the survey with 100% staff satisfaction. This represents an administration and faculty focused on building bridges for the family - school connections.

1. Provide certification that all authorizations (certificate of occupancy, insurance, lease, etc.) required to operate the school are in full force and effect.

Response: Eagle Academy PCS certifies that the following are in effect: lease (5 years remaining); Certificate of Occupancy (on file); Insurance: property, liability, officers coverage



August 28, 2009

To Whom It May Concern:

Eagle Academy Public Charter School has a Certificate of Occupancy and has maintained all the liability, officers and directors and related insurance required by the DC Public Charter School Board and the District of Columbia. Eagle Academy PCS is in compliance with all legal and regulatory requirements for the operation of a public charter school in the District of Columbia and in compliance with all federal regulations governing public schools and special needs students.

Sincerely,

Joe M. Smith, PH.D. Chief Financial Officer

B. Unique Accomplishments

Middle States Accreditation

Eagle Public Charter upholds high standards while working to create and successfully implement a high quality Early Childhood Public Charter School program for the children. In order to ensure continued forward movement, the Eagle Academy entered into a year long study of the school programming under the guidance of the Middle States Accreditation Board while using their protocol for creating a quality strategic plan entitled *Design for the Future*. In September 2009, after a year of intensive self-study and evaluation, and with the combined efforts of teachers, staff, Middle States staff and peer reviewers, the Middle States Accreditation Board officially recognized the Eagle Academy Public Charter School as having met the criteria for accreditation under the Middle States Accreditation standards.

The Eagle Academy Board, Administration, faculty and staff share a tremendous sense of accomplishment. The school's program was recognized as meeting the high standards required to provide a top quality educational plan and a for creating a viable strategic plan for future efforts of the school based on the *Design for the Future* protocol.

Eagle Academy PCS Charter Status

At the February 23, 2009 DC Public Charter School Board Meeting, Dr. Dora Marcus moved that Eagle Academy PCS's charter status remain in full continuance. The Charter Board recorded a unanimous vote. This accomplishment makes it possible for Eagle to move forward while adhering to the accountability plan and strategic goals.

LEA Status

Eagle Academy requested permission of DC Public Charter School Board (DCPCB) to change the LEA status from a D.C. Public School (DCPS) to become its own LEA for purposes of the amended section of Part B of the IDEA and the amended Section 504 of the Rehabilitation Act of 1973. Approval from DCPCSB was granted at the Board meeting held on February 23, 2009.

Expansion to First Grade

Eagle Academy received permission from its authorizing agency to expand the grades served from Pre-School to 1st grade for the 2009 – 2010 school year. Parents had requested that the school make this change so Eagle could continue to provide a high quality educational program for their children. This is significant because it demonstrates that Eagle Academy staff implemented strategies and systems from "Lessons Learned" in last year's Annual Report and improved significantly in all areas. Eagle staff members are open to change and to improving the quality of all of our programs.

Curriculum Change

Eagle has been granted permission by the DCPCSB to change the current curriculum to incorporate the Core Knowledge curriculum phasing in with Pre-School and First Grade in the 2009 - 2010 school year.

Promoting Positive Education of Parents (PPEP)

Each month a facilitator meets with parents to discuss how best to help their child in school, as well as topics that relate to how to enhance parenting skills across all domains: social, emotional, psychological, and recreational. Ten PPEP meetings were held during the school year. The average number of families attending PPEP was twenty-two (22) with a total fifty-one families participating in the meetings.

Parent Involvement

Eagle's Parent Teacher Organization achieved 82% participation by the parents. In its fourth year, the organization has continued to be active and supportive in helping the school.

Graduation

Eagle Academy sponsored its fourth graduating class. The event was held at Eagle Academy cafeteria. The crowd exceeded the room's capacity of 275. Eagle students performed, and displayed their many talents, including public speaking. Eagle's students with special needs had significant roles in the graduation program. All graduating students with special needs achieved at least 90% of their IEP goals and objectives with the majority achieving 100%. Eagle staff members are very proud of all of our students.

Eagle Academy's Family Fun Night

The family fun night has been designed to bring families together and was a success for all who attended. Games were developed to enable parents/guardians to part take in organized fun while demonstrating how learning can be incorporated into family events. All who attended shared a Spaghetti Dinner.

Celebration of Black History Month

The Office of Judge Advocate General Corp and the Naval Facilities Engineering Command hosted Eagle Academy's Black History Celebration. The evening program hosted hundreds of parents who came to watch their children perform recitations, songs, poetry, and speeches that recognized important figures in African - American history.

1st Annual Fashion Show

Faculty and staff volunteers came together to make the first Fashion Show a huge success. Everyone was welcomed to attend, and families brought friends to enjoy the event. The guests attending agreed that the event met everyone's interest.

Pre-School Peanut Butter and Jelly Pow-Wow

This well attended social gathering offers students and their families a time to meet, greet and build a foundation for building positive relationships that will last throughout the school year. The theme for this year's POW wow was *Dances from Around the World*.

Walk for the Homeless/ Green Door Homeless Walk

Eagle students (with parental permission) participated in a mini walk for the homeless. Teachers helped students make the connections about how their efforts can help support the community. All participants received T-Shirts.

Letters for Soldiers

Students wrote letters and drew pictures for soldiers in the United States Air Force at the Joint Contracting Command-Iraq, in the International Zone of Baghdad. The students received a letter thanking them for the items sent.

DC Arts and Humanities Collaboration

The students at Eagle Academy benefited from the support of the DC Arts and Humanities Collaboration by attending theatre productions during the school year. These events were much enjoyed by students and faculty alike.

Parent Letters

Eagle received tremendous praise from parents regarding the dedication and skill of the instructional staff. Parents also recognized the well developed after school program that engages children in popular activities such as salsa dancing, construction/building, use of technology and other areas of interest for students. By offering a comprehensive and meaningful after school program, Eagle continues to encourage parent participation in other school activities.

Thanksgiving Sharing

As a caring community, Eagle Academy staff and parents collected food for needy families within school. Eagle collected so much food that there was a surplus, which was distributed to needy families outside of the Eagle family.

Week of the Young Child

Eagle Academy sponsored new activities each day of this week to celebrate the Week of the Young Child. This was a time during which many parents volunteered at the school to help classes celebrate. A special Parent Organization meeting was held as well.

Donuts for Dads

Engaging the supporting Dads and Grandfathers in the school community helped build a special connection between school and family. This unique celebration was well attended and appreciated by those in attendance.

Community Relations

Eagle Academy PCS has continued to enjoy a good community relationship with Parks and Recreation. Eagle Academy PCS's students are permitted to use the Joe Evans therapeutic playground near the school during the times it is not used for the therapeutic programs. Eagle Academy PCS provides support for the therapeutic playgrounds after-school programs.

Howard University Medical School & Howard University Hospital

Eagle Academy has a continuing relationship with Howard University Medical School and Howard University Hospital in which residents and pediatric interns provided health screenings at a community health fair sponsored by Eagle Academy and performed a medical practicum with ours students and families this year. Every pediatric intern was required to perform the Denver Screening with our students. Nursing students also participated in the health screenings as part of their practicum.

SE Library

Eagle Academy PCS has continued in their partnership with the SE Library Branch of the District of Columbia Public Library. Eagle Academy students participate in a weekly library program designed to meet needs of the Early Childhood students. The Library and Eagle Academy staff believe it is important for students to learn as early as possible how to use a library and about the resources a library can provide for students. Together we work to build a positive disposition toward reading.

Head Start

Eagle Academy continues the collaboration with United Planning Organization to develop a Head Start program within Eagle's regular early childhood program. Eligible students and families are identified and enrolled in both programs. Head Start students and their teachers receive additional services and support that benefits all children in the school. Eagle is proud to have developed this program and initiated the operation this year.

Lessons Learned and Actions Taken Based on Accountability Information and Review Findings

- 1. Eagle Academy Public Charter School has developed systems for collecting and reporting data on the school's accountability plan performance. The systems for collecting data for new Performance Management Framework will continued to be monitored to ensure all measures are build into our systems.
- 2. Eagle Academy achieved 90 % of the Academic Targets. As we continued our efforts to reach high quality standards in Pre-school and Pre-K we did not use the measurement for academic play this year. The DC PCSB has approved the integration of Core Knowledge curriculum for phase in for Pre K- First Grade.
- 3. The leadership team at Eagle Academy reviewed the findings of the Program Development Review to determine areas of foci for ongoing professional growth. Specifically the faculty continues the study of differentiated instructional focused in the areas of reading and math developmental levels Professional development and training will continue to develop formative and summative assessment tools.
- **D.** Reporting Accountability Information to Students, Teachers, Parents, and the Public

Eagle Academy PCS's Annual Report was posted on our web site. The Annual Report was distributed at the parent's meeting in November 2008. Three copies of our annual Report were made available at the front desk in November. This was announced at a parent's meeting.

The Annual Report was mailed to the District of Columbia Library.

Appendix R



Starting Early, Soaring High ...

An Early Childhood Education Institution for children ages 3 to 8 years old

Ronald A. Hasty, Principal Cassandra S. Pinkney, Executive Director | Founder

ANNUAL REPORT 2011

Fagle Academy Public Charter School 770 M Street, SE [1017 New Jersey Ave, SE

> Washington, DC 20003 202-544-2646phone 202-544-0187 fax

www.eagleacademypcs.org

Office Hours: Monday - Friday | 8:00AM-4:00PM

Table of Content

I. School Description	
A. Mission Statement	Page 3
B. School Program	Page 3-6
C. School Staff	Page 7
D. Student Characteristics	Page 7-8
E. Governance	Page 9-10
F. Finance	Page 11-14
II. School Performance	
A. Evidence of Performance and Progress	Page 15-22
B. Lessons Learned and Actions Taken Based on Performance Management Data and Review Finding	Page 23-24
C. Reporting Performance Management Framework Information to Students, Teachers, Parents, & the Public	Page 24
D. Unique Accomplishments	Page 25-30
ANNUAL REPORT DATA COLLECTION TOOL WORKSHEETS	Page 31-37

A. Mission Statement

The mission of Eagle Academy Public Charter School is to build the foundation for a promising future for all students in a rich, robust learning environment that fosters creativity, problem solving abilities, and emphasizing cognitive, social and emotional growth by engaging children as active learners.

EAGLE ACADEMY PCS STATEMENTS OF BELIEF

Eagle Academy Public Charter School, a culturally sensitive Early Childhood Learning Community, believes in the following:

- That each classroom setting serves as a provocative learning environment which promotes learning experiences inspiring a sense of awe and wonderment for the young learner.
- That a carefully constructed bridge between school and home encourages and invites parents/guardians to be partners in the education of their child.
- That promoting language acquisition and literacy development through the use of developmentally appropriate practices is a critical component of the early learning years.
- That new discoveries are planned with intentionality to encourage students to be independent, critical thinkers, developing at their own pace.
- That our stakeholders must be committed to the social competence, emotional well being, and individual cognitive growth of all students in order to achieve and exceed State Early Childhood standards.
- That students learn at high levels through hands-on, creative and imaginative learning opportunities while building a sense of joy for life-long-learning.
- That professional development, training, and reflective practices build a common language and a deeper understanding of the teaching and learning process for the faculty, and lead to improved academic and social outcomes for students.

B. School Program

1. Grade and age levels served*

Eagle Academy Public Charter School is an Early Childhood/Primary School serving the emotional needs of students attending Eagle Academy PCS:

- Pre-School, Age 3 (must be 3 by December 31 of each year)
- Pre-Kindergarten, Age 4
- Kindergarten, Age 5
- Grade 1-2

^{*}The DCPCSB has granted the extension of educational services beginning 2011-2012 to serve students attending third grade.

2. School year and hours of operation

School Year: August 23, 2010 to June 10, 2011

Hours of Operation: 8:30am-4:00pm (After School Service 4:00pm-6:00pm)

3. Brief summary of curriculum design and instructional approach, including provisions that are made for students with disabilities and students who are limited- or non-English proficient

Eagle Academy Public Charter School offers a high quality educational program that is committed to building social competence, emotional well - being, and individual cognitive growth in all students, and to achieve and exceed State Early Childhood standards. The practices of the school community are culturally responsive and take into account the diversity of children's ethnic and racial background.

All educators provide a developmentally appropriate, child-centered, hands-on learning environment, rich with language development while implementing curricula and instructional programs that involve active learning and support for all students at their levels of readiness. The educational practices at Eagle Academy PCS meet the standards established by NAEYC and National Head Start. Eagle has blended the Head Start curriculum with Core Knowledge for Preschool. At the Pre-Kindergarten level, teachers use the Early Learning Standards to inform their practice by utilizing the scientific research-based Houghton Mifflin reading and mathematics program with the Core Knowledge curriculum sequence. At the Kindergarten Level, the faculty has implemented developmental reading using Houghton Mifflin materials and integrated Core Knowledge sequence. Grades 1 and 2 utilizes the Core Knowledge curriculum sequence supplemented by Houghton Mifflin resources. Kindergarten through Grade 2 curricula is designed to build a positive disposition towards learning with a desire to be engaged in mathematical thinking and scientific inquiry.

All faculty and staff focus on vocabulary development throughout the day, engaging children in language and content rich discussions, modeling language and through reading award-winning literature. Two professional librarians engage all students and families in a positive disposition toward reading and provide weekly opportunities to read books from a vast selection of carefully chosen genres. The school library, rich with children's literature, is open to all families on a daily basis.

Students are provided with multiple opportunities to delve deeply into areas of interests, allowing them to develop deep insights in their areas of study. The courses of inquiry are tailored to each student's level and their demonstrations of learning are celebrated with

classmates and families. This system of recognition allows students who have different rates of growth to share success in the same classroom. This is the fifth year that students participated in a Science Fair. Each student created an exhibit that was judged by the scientists from the Washington Navy Yard.

Eagle Academy PCS spotlights the benefits of inclusive education and early intervention as a key educational focus. We enroll students with disabilities from Level I through Level 4. General education students and classified students learn together as required by law and by best educational practice. Students with disabilities can often outgrow apparent problems with the correct support at home and at school. As a result of individualized early intervention services, many of the students who enter Eagle Academy PCS with exceptionality are able to obtain the compensatory skills necessary to succeed in the general education curriculum. General education students and students with disabilities learn to grow educationally and to interact appropriately with peers.

This model embraces the belief that general education students and students with disabilities can learn to accept the disability as well as the challenge of growing and learning in a multi-level classroom. Students who require that 100% of their time be spent in a self-contained classroom (based upon their I.EP.s) are also served at Eagle Academy PCS. Eagle was one of the first schools with a primarily general education population to include Non-Categorical students as part of the recruitment process. During the 2009 – 2010 school year, no Limited English Proficient students were enrolled at Eagle. We are prepared to a provide quality education to any students wishing to enroll in the future.

4. Brief description of key mission-related programs

Eagle Academy PCS faculty, staff and families we serve are committed to the mission and vision of this unique early childhood/primary community. The administrators, faculty and staff utilize the lessons learned from the Design for the Future, the Middle States protocol, and the application of the Middle States standards to guide the educational programs.

The school environment and culture developed and nurtured by administrators, faculty, staff and families facilitate the implementation of best practices to sustain a high quality education program. In the fall of 2009 - 2010, Eagle Academy PCS embarked upon a yearlong self-study to learn the environment supports student outcomes and examining the competencies of effective interactions with students.

Committed to continuous improvement, Eagle Academy PCS contracted with Howard University for Urban Progress to conduct pre and post classroom observations with research based assessment tools to study how the skills, strategies and instructional practices of the school community aligned with our mission. The Fall administration of the assessment was conducted utilizing Early Childhood Environmental Rating Scale (ECERS) School - Age Care Environment Rating Scale, (SACERS) and The Classroom Assessment Scoring System (CLASS) tools to measure multiple competencies.

Upon completion of the first classroom observation teachers were provided with individual consultation with Howard University to discuss the findings. The data collected provided individual and group results, informing differentiated professional development. Eagle Academy PCS secured online professional development through the University of Virginia to provide weekly support.

The Spring of 2011 assessments were conducted utilizing the Early Language and Literacy Classroom Observation (ELLCO) and CLASS assessment tools. All teachers received the comprehensive data results to review areas of growth, continuing strengths and areas for future development. The data informed areas of foci for differentiated professional development, overall school-wide goals, and have helped shape systemic change.

In an effort to continue the commitment to acknowledge and implement the idea of a 'common language' for teaching and learning and understanding of the components for key mission-related programs, Eagle Academy PCS allocates two weeks prior to the students' Fall arrival for professional development and training focused on a mission driven school with the knowledge, skills, strategies, and disposition to teach in a data driven environment. The technology program continues to grow as faculty members seek opportunities for student experiences that are developmentally appropriate.

Ongoing professional development, training and support are available to teachers during the school day and throughout the school year.

Our students experience consistency throughout the school. Classroom routines and rituals enable students to feel secure in their school environment, to learn to work with peers, to express emotions with words rather than physical actions, and to accept direct interventions by staff designed to facilitate social growth. The faculty is well schooled in the cultivation of developmental skills in our students in the social and emotional areas. Eagle Academy PCS participates in the Safe Schools, Healthy Children Initiative.

Eagle Academy PCS plans multiple meaningful events throughout the year to provide families with opportunities to engage in their children's education. Photo galleries displayed throughout the halls captures our many events, and visitors can see how families, faculty and staff build connections to the mission of the school.

Parent programs and monthly Parent Teacher Organization meetings at Eagle provide a hub for energizing parent activity. This year parent participation was heightened through a number of events, including our yearly science fair, where parents and students worked together to explore topics. These, and other numerous varied and regularly scheduled learning opportunities, drew 92% of the families to participate at least once and helped to support our efforts to achieve the Eagle mission.

Eagle Academy PCS provides a strong and consistent health program, which ensures student health and well being. The school is in its sixth year of a visitation program with Howard University Medical School's Pediatric Interns. The interns provide support for the emotional, social, and personal growth of the students, as well as for their physical health. HUH has administered the

Denver Screening to help identify students with special and unique needs. Additionally, Eagle Academy PCS provided all students with a dental check up including dental prophylaxis and some received fluoride and or dental sealants on their teeth.

C. School Staff

1. Name and titles of those in key leadership positions in the school.

Davene White, RN, MPH, Chairperson, Board of Trustees

Gowon Thorpe, Treasurer

Betty Williams, Secretary

Cassandra Pinkney, M.A., Executive Director

Ronald A. Hasty, Principal

Joe M. Smith, Ph.D., Chief Financial Officer

Trenice Jett-Jones, Special Education Director

- 2. Number of teachers | 33
- 3. Number of teacher aides | 24
- 4. Average class size | 16
- 5. Qualifications and assignments of school staff | See data sheet
- 6. Staff attrition rate | 16 %
- 7. Salary range and average salary, for teachers and administrators.* \$40,000 to \$130,000

D. Student Characteristics

1. Number of students enrolled, by grade level*

770 M Street, SE				
Pre-School				
Pre-Kindergarten	146			
Kindergarten	92			
1 St Grade				
Non-Category Special Education				
Student attrition rate during the 2010-2011 school year	11%			
Student re-enrollment	89%			
Demographics*	92% African-American (non-Hispanic) 3%			

	Hispanic
	3.7% Hispanic
	1.5 % Asian/Pacific Islander
	2.8 % Caucasian (non-Hispanic)
	0 % American Indian/Alaskan Native
	0% Other
Percentage of limited and non-English proficient	0%
students	
Percentage of students with Special Education	11%
IEPs	
Percentage of students qualifying for free or reduced lunch	60%
Average daily membership	395
Average daily attendance	95%
Promotion Rate	99.5%
1017 New J	Jersey AVE
1 St Grade	59
2 nd Grade	46
Non-Category Special Education	6
Student attrition rate during the 2010-	5%
2011Sschool year	
Student re-enrollment	95%
Demographics*	See above
Percentage of limited and non-English proficient	0%
students	
Percentage of students with Special education	30%
IEPs	
Percentage of students qualifying for free or	60%
reduced lunch	
Average daily membership	105
Average daily attendance	95%
Promotion Rate	99.5%

E. Governance

1. Board of Trustees members (names. addresses, and affiliations), officers, and committee assignments. Please identify parent members.

Eagle Academy Board Memher Roster 2010-2011

Davene M. White

Chairperson

Howard University Hospital

Betty Williams

Secretary

District of Columbia Public Charter School

Gowon Thorpe

Treasurer

Internal Revenue Service

Eular Rohinson

Parliamentarian

District of Columbia Government (Ret.)

Paul Dalton

Principal & Lawyer

Dalton & Dalton LLC.

Loray White

Prince George's County Public Schools

Kerry Lewis

Howard University Hospital

Charletta Lewis

Outreach/Behavior Management/LLBNS

Elinor Hardrick

Shannon Settle

Parent Representative

District of Columbia Government

Sharon Floyd

Parent Representative

2. Advisory committee (member names and affiliations)

Committee Assignments

Davene White, Chairperson, is a member of all subcommittees

Audit Committee

Gowon Thorpe, Board

Joe Smith, CFO

Shailendra Baghel, Controller

Andrea Shorter, ACSCPA, Inc., external accountant

Education Committee

Loray White, Board

Eular Robinson, Board

Ronald A. Hasty, Principal

Planning Committee

Paul Dalton, Board

Charletta Lewis, Board

Shannon Settle, Board

Cassandra Pinkney, Executive Director

Joe Smith, CFO

Operations Committee

Betty Williams, Board

Cassandra Pinkney, Executive Director

Ronald A. Hasty, Principal

Advisory Committees - None

- 3. A description of any training received by members of the Board of Trustees, including workshops. Retreats, facilitated work sessions, attendance at conferences, etc.
- Davene White attended the National Charter School Conference, the School Health Conference, and the DC Conference on Public Private Partnerships.
- Charletta Lewis and Davene White participated in four day-long facilitated work sessions
 with executive staff on long range planning, strategic planning, and marketing conducted
 by Edge Advertising.
- Eular Robinson attended a PCSB workshop on Board membership.
- All Board members attended two facilitated workshops on construction financing conducted by the Ten Square Group and by Arendt Fox.
- All Board members attended a facilitated work session on internal controls conducted by ACSCPA, Inc.

	Fagle Acad	lemy PCS Financial Report 2010-	2011	01 D
		Column A	Column C	Column D
ŀ	REVENUES	501(c)3 School Applicant	Total Revenues by Funding Source	Percent of Total Public Funding
	Per Pupil Charter	\$5,673,948	\$5,673,948	
	Payments	61 500 000	C1 550 000	
	Per Pupil Facilities Allowance	\$1,560,000	\$1,560,000 \$1,019,730	
	Special Education	\$1,019,730 \$334,543	\$334,543	
	Summer School	\$334,343	3334,343	
	Federal Entitlements NCLB	\$208,000	\$208,000	
/L	Other Government Funding/Grants	\$105,000	\$105,000	
-	City BUILD Grant	\$998,800	\$998,800	
	Total Public Funding	\$9,900,021	\$9,900,021	
	Headstart	\$495,000	\$495,000	-
5	75 Summer Camp	\$86,250	\$86,250	
	Paid Lunch	\$29,250	\$29,250	
	770 M St. Property Tax Rebate	\$232,000	\$232,000	
	NJ Ave Property Tax Rebate	\$160,991	\$160,991	
	Other Income (aftercare)	\$305,000	\$305,000	
	Total Non-Public Fundi	ng \$1,308,491	\$1,308,491	
	TOTAL REVENUES	\$11,208,512	\$11,208,512	
	EXPENSES	501(c)3 School Applicant	Combined Total	Percent of Total Public Funding
Person	nel Salaries and Benefits			
	Administrative Salaries			
	Administrative Salaries	655,500	655,500	0.06621
	Clerical Salaries	201,000	201,000	0.02030
	Part-Time Support	37,440	37,440	0.003781
	ProInspire Fellows (2)	80,000	80,000	0.008080
	Instructional Staff			
	Teachers Salaries	1,874,628	1,874,628	0.189355
	22 Teacher Aides Salaries	794,109	794,109	0.080212
	Other Education Professionals Salar	ries 435,032	435,032	0.043942
	Support Services			
	Security	47320	42000	0.004242
	6 Custodial Salaries	220,720	220,720	0.022294
	Before/Aftercare	95,000	95,000	0.009595
	Employee Incentives	42,000	42,000	0.004242
	Summer School Staff	26,000	26,000	0.002626
24	4% Employee Benefits	1,056,834	1,056,834	0.106750
	Subtotal: Personnel Costs	\$5,565,582	\$5,560,262	0.496549
Direct	Student			
Costs	100 Textbooks/Curriculum	52,000	52,000	0.005252
	model of the less	57,0001	57 0001	0.005757

200 Student Supplies and Materials	104,000	104,000	0.010505		
Library and Media Center Materials	15,000	15,000	0.0015151		
50 Computers and	26,000	26,000	0.0026263		
Materials	20,000	20,000	0.0020202		
IT I	22,000	22,000	0.0022222		
Support					
Other Instructional Equipment	6,000	6,000	0.0006061		
3500 Classroom Furnishings and Supplies	21,000	21,000	0.0021212		
75 Student Assessment Materials	39,000	39,000	0.0039394		
8000 Contracted Student Services	608,000	608,000	0.061414		
Summer School	16,950	16,950	0.0017121		
Expenses		, II			
150 Miscellaneous Student Costs **	78,000	78,000	0.0078788		
Parent Program Staff & Consultants	16,000	16,000	0.0016162		
Subtotal: Direct Student Costs	\$1,003,950	\$1,003,950	0.1014089		
Occupancy Occupancy		<u> </u>			
Expenses					
Lease	929,540	929,540	0.0938927		
10.25 Operations including	515,790	515,790	0.0520999		
utilities	313,770	313,770	0.0020		
Building Maintenance and Repairs	3,500	3,500	0.0003535		
1000 Janitorial Supplies	12,000	12,000	0.0012121		
500 Equipment Rental and Maintenance	6,000	6,000	0.0006061		
NJ Avenue Lease	148,740	148,740	0.0150242		
	39,160	39,160	0.0039555		
NJ Ave Operating Expenses NJ Avenue RE Tax	160,991	160,991	0.0162616		
	38,400	38,400	0.0038788		
Modular Classroom	36,400	36,400	0.00200		
Lease Construction/Renovation NJ Avenue	150,000	150,000	0.0151515		
	175,000	175,000	0.0176767		
Facility Professional Services	5,000	5,000	0.000505		
Misc	5,000	3,000	0.000505		
Expenses Control Public Complete	8,343	8,343	0.0008427		
Contracted Building Services	\$2,192,463	\$2,192,463	0.0008427		
Subtotal: Occupancy Expenses	\$2,172,403	\$2,192,403	0.2214003		
Office Expenses	15,600	15,600	0.0015758		
30 Office Supplies and Materials	9,000	9,000	0.0013736		
Office Furnishings and Equipment	40,848	40,848	0.0003031		
Office Equipment Rental and Maintenance	36,000	36,000	0.0036364		
3000 Telephone/Telecommunications		150,000	0.0050504		
Professional Services	150,000				
30 Printing and Copying	15,600	15,600	0,001 <u>5758</u> 0,0007879		
15 Postage and Shipping	7,800	7,800			
HR Contract	75,000	75,000	0.0154377		
Misc	5,000	5,000	0.0010292		
Expenses	50,000	50,000	0.0050505		
Marketin	50,000	50,000	0.0050505		
g Subtotale Office	\$404,848	\$404,848	0.0408937		
Subtotal: Office	\$ 404 ,848]	Φ4υ4,040	U.U4U673		
Expenses Company Compa					
General Expenses	33,000	33,000	0.0033333		
Insurance					
4.27 Food Service	223,816	223,816	0.0226077		
0.6 Before/After Care	17,100	17,100	0.0017273		

	snacks					II	
	Administr	ation	Fee (to I	PCSB)	49,500	49,500	0.005
	Travel	ΙĪ	`	i	62,000	62,000	0.0062626
	Depreciat	ion			22,124	22,124	0.0022347
	Staff Dev		nent		32,000	32,000	0.0032323
	Costs	Ι			<u> </u>	·	
	Travel			15,000			
	Conferer	ices		4,000			
	Consulta			13,000			
	nts						
	Other Ger	neral 1	Expense		5,000	5,000	0.000505
	Subtotal:	Gene	eral Exp	enses	\$444,540	\$444,540	0.044903
	·	П					
	TOTAL	EXPE	ENSES		\$9,611,384	\$9,606,064	0.9703075
						Î	
EXCESS DEFICIE					\$1,597,127	\$1,597,127	0.1613257
						<u>f</u> i	
ASSUMP	TIONS	\sqcap					
	Student E	nrollr	nent		520	Ĭ	
	Facility S	ize (s	quare foo	otage)	50,321		
	Average 7				47,831		
	Student/T				13.33		
	Other Ma				See Notes	1	
	Assumption		T				
NOTES:	Students			Teachers	 	- 	
	Pre-S	120		Classroom	30	\$1,424,209	
:	Pre-K	135		Spec Ed	3	\$152,129	
	K	110		Resource Tchr	3	\$156,060	
	Grade I	95		Librarian	1	\$55,000	
	Grade 2	60		Sp/Lang Ther	1	\$78,030	
	Total	520		Reading Specialist	1	\$56,000	
				School Psychologist	1	\$69,000	
M St			1	Total	39.00	\$1,865,428	
Rental						11,000,120	
50321			1		Average	\$47,831	
	\$929,540					27.,	
	,			Other Professional		#	
			1	Headstart Coordinator	\$51,000	#	
			1	Activities Coor	\$62,782		
		\vdash		Business Mngr	\$75,400		
		<u> </u>		Controller	\$77,700	+	
		\vdash	1	IT Director	\$69,430	+	
		\vdash		IT Support 1/2time	\$18,720	+	
		\vdash	1	Nurse (2)	\$80,000	- 	
			i	14130 \ L		11	

List of Donors Who's Contribution Exceeds \$500

None

List of Non-Government Grantors:

General Mills Grant

United Way Grant

Association of American Medical Colleges Grant

Lowes Tools for Education Grant

United Planning Organization; Foster Grandparents Program

School Performance

1. Evidence of Performance and Progress

Provide a summary of the Accountability Plan

Student Progress

Core Knowledge Literacy Assessment - Pre-School

Accountability Plan Link \rightarrow 75 % of all Pre-School students will achieve mastery on the Core Knowledge Assessment

96% of all Pre-School students (3 years old) achieved 75% mastery as measured on the Core Knowledge Assessment in Literacy surpassing the target. This was the second year of implementation of the Core Knowledge literacy sequence at the PreK-3 age groups.

Eagle Academy PCS was without benefit of the PCSB Performance Management Framework with the Early Childhood School Specific Measure Recommendations. The 75% of all students target established for the measurement of Core Knowledge literacy for Pre- School was achieved as written in the Accountability Plan.

Core Knowledge Math Readiness Assessment - Pre-School

Accountability Plan Link \rightarrow 75 % of all Pre-School students will achieve mastery on the Core Knowledge Assessment

97% of all Pre-School students (3 years old) achieved 75% mastery as measured on the Core Knowledge Assessment in Math Readiness skills, surpassing the target. This was the second year of implementation of the Core Knowledge math sequence at the PreK-3 age groups.

Eagle Academy was without benefit of the PCSB Performance Management Framework with the Early Childhood School Specific Measure Recommendations. The 75% target established for the measurement of Core Knowledge Math Readiness for Pre- School was achieved as written in the Accountability Plan.

Brigance - Literacy - Grade Pre-K4 to 1st

Accountability Plan Link →80% of all Pre-Kindergarten 4 – Grade 1 students wills score at or above 80% mastery in Literacy.

In the Spring across grades PreK-4 - First, 86% of all assessed Literacy skills were mastered.

o Pre-Kindergarten 4 students went from 56% skills mastery in the Fall to 79% skills mastery in the Spring, showing an overall percentage gain of 23%.

- Kindergarten students went from 62% skills mastery in the Fall to 86% skills mastery in the Spring, showing an overall percentage gain of 24%.
- o First Grade students went from 73% skills mastery in the Fall to 92% skills mastery in the Spring, showing an overall percentage gain of 19%.

Eagle Academy PCS was without benefit of the PCSB Performance Management Framework with the Early Childhood School Specific Measure Recommendations. The 80% mastery target established for measuring the Brigance in Literacy for PreK through First Grade was not met according to the charter board. Eagle Academy PCS performance met the DCPCSB recommended standard of 50%

Brigance - Math - Grade PreK-4 to 1st

Accountability Plan Link →80% of all Pre-Kindergarten 4 – Grade 1 students wills score at or above 80% mastery in Math Readiness Skills.

In the Spring across grades Pre-K4 to First 91% of all assessed Math Readiness skills were mastered.

- o Pre-Kindergarten 4 students went from 70% skills mastery in the Fall to 88% skills mastery in the Spring, showing an overall percentage gain of 18%.
- o Kindergarten students went from 78% skills mastery in the Fall to 93% skills mastery in the Spring, showing an overall percentage gain of 15%.
- o First Grade students went from 82% skills mastery in the Fall to 92% skills mastery in the Spring, showing an overall percentage gain of 10%.

Eagle Academy PCS was without benefit of the PCSB Performance Management Framework with the Early Childhood School Specific Measure Recommendations. The 80% target established for measuring Brigance achievement in Mathematics for Pre kindergarten through First grade was not met as written in the Accountability Plan. Eagle Academy PCS performance met the DCPCSB recommended standard of 50%.

STAR - Math - 2n d Grade

Accountability Plan Link →75% of all 2nd grade students will score between 70-75% mastery in STAR Math.

- The Grade Equivalent (GE) Score can range from 0.0 to12.9 which describes the grade level at which
 a student is performing, on average
 - o The GE Score for Second Grade students is capped at 5, three grade levels above the average; therefore no student would be reported as scoring higher than 5 in GE.
- Eagle used the STAR Math "Grade Equivalent" score to determine the level of mastery

- o A GE score of 2.7 or higher indicates overall "Mastery" of content.
- o Any student that obtained a GE score of 1.8 or above was considered 70% "Proficient"
- In the Fall, based on pre-test results, students had an average GE score of 1.8
 - o Based on our guidelines, 46% of students were "At or above" the 70% Proficiency level
 - o Based on our guidelines, 54% of students were "Below" the 70% Proficiency level
- In the Spring, based on post-test results, students had an average GE score of 2.4
 - o Based on our guidelines, 77% of students were "At or above" the 70% Proficiency level
 - o Based on our guidelines, 23% of students were "At or above" the 70% Proficiency level
- From the Fall to the Spring, students increased their scores from 1.8 to 2.4, showing an overall percentage gain of 31%¹

Based on our guidelines, 70% of the students achieve Proficiency level and 23% of students were "Below" the 70% Proficiency level in mathematics and the target was not achieved. The Charter Board finding is that we have not met the target.

Student Achievement

DIBELS - Grade 1

Accountability Plan Link →80% of all 1st Grade students will be at Benchmark in literacy.

Overview

There were 93 students in first grade across 5 classes. This information is a summary of the detailed data report pulled from the DIBELS online data management system.

Letter Naming Fluency

This assessment measure is only administered at the <u>beginning</u> of the school year, thus we only have one data point.

- All 93 students were tested in this area
- 56% of students were considered "Low Risk"
- 31% of students were considered "Some Risk"
- 13% of students were considered "At Risk"

 $^{^{1}}$ 31% is derived from the change in percentage from Fall to Spring, 77%-46% = 31%, which represents the overall percentage gain

Phoneme Segmentation Fluency

This assessment measure is administered at the beginning, middle and end of the year

- All 93 students were tested in this area at the BOY, MOY; Only 89 were tested at the EOY
- At the BOY, 30% of students were tested at a "Deficit" benchmark level; by the EOY, only 2% were tested at a that same level
- By the EOY, 98% of students tested at either an "Emerging" or "Established" benchmark level
 - o 78% of students tested at an "Established" benchmark level
 - o 20% of students tested at an "Emerging" benchmark level

Nonsense Word Fluency - CLS

This assessment measure is administered at the beginning, middle and end of the year

- All 93 students were tested in this area at the BOY, MOY; Only 89 were tested at the EOY
- At the BOY, 29% of students were tested at a "Deficit" benchmark level; by the EOY, only 9% were tested at a that same level
- By the EOY, 91% of students tested at either an "Emerging" or "Established" benchmark level
 - o 45% of students tested at an "Established" benchmark level
 - o 46% of students tested at an "Emerging" benchmark level

Oral Reading Fluency - Words Correct

This assessment measure is administered at the middle and end of the year

- All 93 students were tested in this area at the MOY; Only 89 were tested at the EOY
- At the MOY, 22% of students were tested at a "Deficit" benchmark level; by the EOY, 13% were tested at a that same level
- By the EOY, 86% of students tested at either an "Some Risk" or "Low Risk" benchmark level
 - o 57% of students tested at an "Low Risk" benchmark level
 - o 29% of students tested at an "Some Risk" benchmark level

Oral Reading Fluency - Accuracy

This assessment measure is administered at the <u>middle</u> and <u>end</u> of the year. There are no official benchmark levels established for this assessment area.

All 93 students were tested in this area at the MOY; Only 89 were tested at the EOY

Oral Reading Fluency - Retell

This assessment measure is administered at the <u>middle</u> and <u>end</u> of the year. There are no official benchmark levels established for this assessment area.

• All 93 students were tested in this area at the MOY; Only 89 were tested at the EOY

Word Use Fluency

This assessment measure is administered at the <u>beginning</u>, <u>middle</u> and <u>end</u> of the year. There are no official benchmark levels established for this assessment area.

All 93 students were tested in this area at the MOY; Only 89 were tested at the EOY

Eagle Academy PCS was without benefit of the PCSB Performance Management Framework with the Early Childhood School Specific Measure Recommendations. The 80% mastery target established for the measuring DlBELS in Grade 1 was not met. Eagle Academy PCS performance exceeded the DCPCSB recommended standard of 50%

Social and Emotional Development

Eagle Academy PCS was without benefit of the PCSB Performance Management Framework with the Early Childhood School Specific Measure Recommendations. The Brigance Assessment for measuring social and emotional development does not provide assessment measures for second grade students. Therefore, the 2nd grade students were administered the Social Skills Improvement System (SSIS) which addresses the need for an evidence-based, multi-tiered assessment and intervention system to help students develop, improve and maintain important social skills.

Performance Data for Students with Disabilities

• 74 % of students with Individual Educational Plans met their targets in reading and math.

Data for English Language Learners

 In 2010 – 2011 school year the enrollment data reflects no English Language Learners were enrolled at Eagle Academy PCS.

b. Non academic performance data:

The results from the 2010 - 2011 compliance review

 Eagle Academy PCS has 100% compliance for 2010 - 2011 school year. Eagle submitted all of the required documents to Public Charter Board and the Office of the State Superintendent on time. The Board of Trustees meets every other month. Committees of the Board meet with various school administrators and operating groups within the school organization. The Chair of the Board meets with the Executive Director and the Chief Financial Officer at least every other week, plus attends various meetings with members of City Council, the Mayor's Office, and various government agencies with whom we do joint planning. At least two members of the Board attended four strategic planning sessions facilitated by Edge Advertising. The treasurer participated in two of the audit meetings. As a practice, the Board is engaged with the school in terms of policies and procedures and offering support in the development of the school.

Successes

- 1. The Board participated in the submission to the District of Columbia that allowed Eagle Academy PCS to be awarded the right to negotiate for the McGogney Elementary School site.
- 2. Board members worked with the administrative staff to change the education law in DC so that PreK students would be considered part of the elementary education system. That law was passed unanimously by City Council and signed by then Mayor Fenty in December 2010. PreK students are now eligible for NCLB funding throughout the District.
- 3. The Board participated in the selection of the three organizations that provided support in negotiating the terms of the lease with the DC Department of Real Estate Services.
- 4. Eagle was approved by DC PCSB to open a third campus at Howard University for PreK students.
- 5. The Board of Trustees supported the expansion of the school to Third Grade.
- 6. The Board reviewed and approved programs that would improve student and teacher performance. A primary contract was the Howard University Center for Urban Progress contract that brought external experts using validated research instruments to assess the effectiveness of each faculty member and provide data for a professional improvement program.
- 7. The Board was pleased to support the program with the DC Department of Health that allowed over 400 Eagle children to receive free dental care and sealant for their teeth. Eagle has the largest number of student participants in the District.

Challenges

- 1. Completing the lease for McGogney.
- 2. Completing the Financing for The Eagle Center.
- 3. Completing the sublease with Howard University for the occupancy of the healthplex.
- 4. Conducting self-analysis to know how the Board needs to grow to support the new Eagle Academy structure as an active community school.

Department of Consumer and Regulatory Affairs

Permit Operations Division 1100 4th Street SW Washington DC 20024

Tel. (202) 442 - 4589 Fax (202) 442 - 4862
TO SCHEDULE INSPECTIONS PLEASE CALL (202) 442 - 9557



CERTIFICATE OF OCCUPANCY

THIS CERTIFICATE MUST ALWAYS BE CONSPICUOUSLY DISPLAYED AT THE ADDRESS MAIN ENTRANCE

Date: 11/22/2010

Address of Use: 770 M ST SE			Zone: ES/C-3-A	Ward:	Square: 0907	Suffix:	Lot: 0015
Description of Occupancy: PUBLIC CHARTER SCHOOL PRE-K 1	O 3RD GRADE - 493 STUDE	NTS & 53 STAFF WITH A	ACCESSORY FOOD SERV	ICE.	1		
ermission is Hereby Granted To: agle Academy, Inc. Trading As: eagle academey psc.			Floor(s) Occupied PERMIT I		EE: 340.96		
Property Owner: Madispin 770 M Street, Llc	Previous Use(s): Other (Specify)		Occupant Loa	d:	BZA Number: 0		
Type of Application: Load Change	Occupied Sq. Footage: 50321	Approved Use(1): Other (Specify)	JA				gr 7
and in accordance with all app enter upon the property and to be necessary to ensure compliance of	hereby in accordance w licable laws and regulati inspect all spaces whose with all the applicable regula	ith the approved app ons of the District use is authorized b tions of the District of C	offication and plans on of Columbia. The Dist y this Certificate and olumbia.	file wit rict of C to requir	h the Dis	trict Gov	right t
Director: Linda K. Argo			Expiration Date:				
TO REPORT WASTE FRAUD OR ABUSE BY ANY DO FOR CONSTRUCTION INSPECTION TO SCHEDULE INSPECTIONS PLEASE OF	INQUIRIES CALL (202) 442-95		11-1639				

Department of Consumer and Regulatory Affairs

Permit Operations Division
941 North Capitol Street NE Room 2100
Washington DC 20002
Tel. (202) 442 - 4589 Fax (202) 442 - 4862
TO SCHEDULE INSPECTIONS PLEASE CALL (202) 442 9557



CERTIFICATE OF OCCUPANCY

THIS CERTIFICATE MUST ALWAYS BE CONSPICUOUSLY DISPLAYED AT THE ADDRESS MAIN ENTRANCE

PERMIT NO. CO09033	356				Dat	e: 09/10/2	009
Address of Use: 1017 NEW JERSEY AVE SE				Ward:	Square:	Suffix:	Lot: 004
Description of Occupancy: PUBLIC CHARTER SCHOOL FOR 14	CHILDREN (AGES 5 OR OVER) AND 14 STAFF, V	VITH 10 REQUIRED PARK	ING SAPC	ES	N	
Permission is Hereby Granted To: Eagle Academy Pcs	Trading As: EAGLE ACADEMY		Floor(s) Occ		PERMIT FEE: \$89.00		
Property Owner: 1021 New Jersey Ave Lic	Previous Use(s):		Occupant L	1	BZA Number:		
Type of Occupancy: Ownership Change	Occupied Sq. Footage: A	approved Use(1):	JA	1			
Conditions/ Restrictions: As a condition precedent to the maintain the use authorized hand in accordance with all applienter upon the property and to it be necessary to ensure compliance with	ereby in accordance with t cable laws and regulations aspect all spaces whose use	the approved ap of the District is authorized to	plication and plans o of Columbia. The Dir oy this Certificate and	n file wit	th the Dis	trict Governas the	ernmer
Director: Linda K. Argo	Permit Cleri	Luk	Expiration	Date:			
TO REPORT WASTE, FRAUD OR ABUSE B FOR CONSTRUCTION INSPECTION I TO SCHEDULE INSPECTIONS PLEASE CA	NQUIRIES GALL (202) 442-9557	AL CALL THE DC INS	PECTOR GENERAL AT 1-8	00-521-1639			

- B. Lessons Learned and Actions Taken Based
- What issues, if any were encountered in collecting and reporting data for the performance management framework? What issues, if any were encountered in collecting and reporting accountability plan data? In light of the new accountability systems, what changes will be made in order to remedy these data collection issues.

Eagle Academy PCS Accountability Plan was hastily developed in June 2011 due to turn around constraints for Charter Board review and approval. The plan written by Eagle Academy PCS with guidance of the Charter Board representative and approved by the DCPCSB is flawed. Most importantly, the plan was written without benefit of the PCSB Performance Management Framework with the Early Childhood School Specific Measure Recommendations. The Accountability Report for 2011-2012 school year needs to be revised.

Data reports are generated by the assessment tool and need to be organized in a manner that can be easily accessible for reporting. A Data Manager will provide a remedy for easily accessible data collection while working with Power School technology.

2. What student-related academic issues were identified as a result of the evaluation of the school's performance framework and accountability plans? What program changes will be undertaken or are under consideration as a result of the evaluation of the school's performance?

The ongoing evaluation of the school's performance through multiple assessment tools continues to inform Eagle Academy faculty and staff, and parents that our students demonstrate continuous academic growth. The review of data in November 2011 led to the hiring of a reading specialist for the second semester.

Students in need of academic support are served through the Safety Net Program. Safety Net is a method of academic intervention used at Eagle Academy PCS, designed to provide early, effective assistance to young children who are experiencing difficulty mastering readiness skills. Safety Net seeks to prevent academic failure through early intervention and frequent progress monitoring for young children. With our increase in enrollment and the positive outcomes of Safety NET we have increased staffing for the Safety Net Program due to increase enrollment numbers.

3. What program changes or improvements will be undertaken or are under consideration as a result of the most recent Program Development/Self Study Review Findings?

At Eagle Academy PCS, we continue the focus on the improvement and expansion of a sustainable assessment system as a major component of instruction. An assessment team consisting of faculty and

administration reviewed assessment tools to determine which systems need to be utilized in providing ongoing data that informs instruction and measures the academic progress of our students over time. To that end the position of Data Manager has been created, and a reporting system has been developed.

The efforts continue to support Eagle's ability to provide rich and meaningful data reports to parents and stakeholders regarding the academic, social emotional and cognitive growth of our students through the use of the Gold Assessment System for students enrolled in Pre-school through Kindergarten. The 2011 – 2012 school year assessment calendar identified the external assessments to be administrated, the timeline for assessment, and a data conference schedule. The use of the STAR Assessment Systems for students in grades one and two began in the 2010 - 2011 school year. The ongoing professional development and training in the area of assessment provides a structure and protocol for all faculty and staff, and establishes a common language and means by which to monitor our curriculum instruction. Teachers continue to deepen their understanding about formative assessments.

C. Reporting Performance Management Framework and /or Accountability Plan/Self Study Review Findings.

At Eagle Academy PCS, we are intentional in continuous efforts to maintain sustainable systems and structures to report and communicate school-wide data to faculty, staff, school board, parents, the PCSB and other community members. The Annual Report is posted on the school web site and was distributed at the parent meeting in November 2010. As announced during this parent meeting, three copies of our Annual Report were made available at the front desk in September. The Annual Report is also mailed to the District of Columbia Library for their files. Teachers review findings at grade level team meetings. Eagle Academy PCS authors The Annual Report, documenting performance data and program information with pictures that is shared with stakeholders and community as a whole.

D. Unique Accomplishments

McGogney ES Facility

Through a competitive process, the District awarded Eagle a 67,000Sf school on 4.1 acres in Ward 8 (3400 Wheeler Road, SE) – the former McGogney elementary School- in which the develop the Eagle Center: An integrated Community-Services School. The facility will be renovated utilizing healthy and sustainable building components, and the new addition for the gym, pool, and healthplex will be certified at least LEED Silver. An environmental education program will also be established for the community using the building itself as a model for how to be environmentally friendly at home. We estimate that the renovated facilities will be ready for occupation by the Fall of 2012.

High Quality Instructional Program

Committed to a high quality instruction and professional development and training, Eagle Academy PCS now has two dedicated positions for Instructional Coaches who work side by side with the teachers to support the educational program for all students. Common planning periods are supported in focusing on instructional practices, leading to improve student outcomes and professional learning communities.

The partnership with George Mason Early Childhood professors yielded the opportunity to engage in a study of early writing with Pre K teachers. Professors met with teachers to analyze student writing, identify dispositions and attitudes of teachers, and share research and educational articles.

The School Based Dental Sealant Program

Eagle Academy PCS provided all students with a dental prophylaxis, and some received fluoride and/or dental sealants on their teeth. While waiting to see the dentist, an age-appropriate video was shown about brushing the teeth, eating healthy foods, and visiting the dentist.

OSSE Pre-K Enhancement and Expansion Grant Awarded

Through this grant, Eagle Academy PCS acquired the necessary educational and assessment products and training to implement the "Handwriting without Tears" Pre-K program as well as increase the participation of parents in monthly evening meetings. Parent involvement at school boosts program effectiveness and promotes school readiness.

General Mills Foundation and United Way of the National Capital Area in partnership with OSSE – School Physical Fitness and Nutrition Education Grant Awarded

Eagle Academy PCS strengthened and scaled up the approach to fitness and nutrition by (1) implementing a curriculum that focuses on fitness and nutrition for all our students to learn what it means

to live a healthy life; (2) working with our partner, Revolution Foods, to conduct nutrition workshops for parents and nutritional lessons and food tasting sessions for Eagle's Kindergarten – Grade 3 students; and (3) bringing our partner, Southeast Tennis and Learning Center, to the school to teach our Kindergarten – Grade 3 students how to play tennis as well as to develop an age-appropriate fitness program to get these students ready for tennis. Our partner program and Eagle's Physical Education teacher plan jointly for the implementation of the program.

Association of American Medical Colleges Grant Awarded

"Young First Aiders" will prepare Eagle's young students (ages 3 – 8) for emergency medical situations they may encounter when they are not at school. They will acquire the skills needed to identify and handle an emergency situation. The program will promote a healthy lifestyle and teach children injury-prevention activities. Topics in the program include how to respond to an emergency situation, first aid, personal safety, and fire prevention and response. The program builds students' confidence and leadership skills.

Department of Immunization Award

For the fourth consecutive year, Eagle Academy PCS has been awarded the Immunization Excellent Award for 100 % compliance.

Safe Schools/ Healthy Schools completed the second year of providing support in the implementation of Second Steps across all grade levels.

Parents' Night Out

Eagle Academy PCS provided a Friday night respite for parents as their children attended a Campout at school. The children enjoyed Storybook Alive, a Moon Bounce, Smoothie Time and many other fun activities. Parents were most pleased with the opportunity to have their children participate.

Poetry Café

National Poetry Month was celebrated by students and parents at the Eagle Poetry Café. The burgeoning poets of all ages presented their creative work for an audience of family and friends at an evening event.

The Fifth Annual Science Fair

The purpose of the science fair at Eagle Academy PCS is to offer young students the opportunity to deepen their understanding of scientific inquiry and exploration processes while building a positive

disposition toward science concepts. The young scientific investigators were challenged by this year's theme, "Transforming Trash into Treasure." In keeping with the school's commitment to going green, student's projects focused on recycling and re-using materials in their environment. Our engineering partners from the Navy Yard judged the science projects.

Read Across America

Oh, what wonderful engaging events captured the students' involvement during a week of celebrating the stories written by Dr. Seuss! The daily events for this celebration included visits from his popular storybook characters, children dressing like their favorite character, the Dr. Seuss parade, and students from the University of Maryland football team reading to students.

The National Black History Month: Community, Partnership, Mentoring and Diversity

The OJAG – NAVFAC Diversity Committee commemorated the Black History Program entitled, "Past, Present, Future – Limitless Possibility," with United States Navy Judge Advocate General RADM Steven Talon JAGC, USN offering the greeting for this event held at the Navy Yard.

Middle States Accreditation Maintained

Eagle Public Charter continues to uphold high standards while working to create and successfully implement a high quality Early Childhood Public Charter School program for the children. In order to ensure continued forward movement, Eagle Academy PCS entered into a year-long study of the school programming under the guidance of the Middle States Accreditation Board while using their protocol to create a quality strategic plan entitled "Design for the Future." In September 2009, after a year of intensive self-study and evaluation, and with the combined efforts of teachers, staff, Middle States staff and peer reviewers, the Middle States Accreditation Board officially recognized Eagle Academy Public Charter School as having met the criteria for accreditation under the Middle States Accreditation standards.

Expansion to Third Grade

Eagle Academy received permission from its authorizing agency to expand the grades served from Pre-School to Grade 3 for the 2011 - 2012 school year. Parents had requested that the school make this change so Eagle could continue to provide a high quality educational program for their children. This is significant because it demonstrates that Eagle Academy staff implemented strategies and systems from "Lessons Learned" in last year's Annual Report and improved significantly in all areas. Eagle staff members are open to systemic change and to continuous improvement enhancing the quality of all of our programs.

3rd Annual Fashion Show

Back by popular demand, faculty and staff volunteers came together to make the third Fashion Show another huge success. Attended by Eagle families, many also brought friends to enjoy the event to help the event achieve attendance of approximately 450 people! The guests attending agreed that the event surpassed everyone's expectations.

Before and After Care

Eagle Academy PCS provides a rich and robust Before and After Care program for the over 200 students. The program offers a variety of interesting clubs for the students to choose from each semester. Sala/Spanish, Zula Science, Boys Hip Hop, Chant Team, Steppers, Girl Scouts, Pom Poms, Dance, Creative Arts were among the selections

Compton Auditorium on the Howard University campus was the venue for 1000 family members and friends as they enjoyed the wonderful singing, dancing and holiday presentations performed by the Eagle Academy PCS students.

Special Education Sensory Room

Eagle Academy PCS is one of few public schools in the country to have a dedicated Sensory Room. Eagle Academy funded and built the Sensory Room designed to provide important stimulation for special-needs students with sensory issues. It allows the school occupational therapists to incorporate sensory integration treatment into their related services. The suspended equipment allows for intensive "vestibular input" in the form of spinning, swing, jumping and other forms of aggressive movement. Use of the equipment with proper treatment by trained therapists allows students to become more regulated in the classroom and/or school environment. They seek out less movement and are able to remain seated longer, their moods can become more stable, and their sensitivities can become less uncomfortable. Other significant benefits such as an increase in spontaneous language and overall coordination are known to be a result of intensive vestibular input provided by sensory integration equipment.

Near 100% Parent Involvement

Given the fact that parental involvement is an important predictor for school outcomes, Eagle Academy continues to benefit from putting major efforts in place to have parents involved in their children's education. We provide multiple opportunities to bring parents together. During the course of the year, 92% of parents participated in at least one of Eagle Academy's programs and events!

Health Suite with 2 Full-Time Nurses

Eagle Academy PCS has a dedicated health suite and 2 full-time nurses to administer the health program and to take care of our students. Eagle provides all of the necessary funds to staff and run the health suite. The nurses maintain the medical records for all students, ensure that 100% of our students are fully immunized, administer medication as needed, and coordinate and supervise the dental program and annual health screenings. For the past 4 years, Eagle Academy PCS has been recognized by the Immunization Coalition of Washington, DC for having attained at 100% immunization coverage rate.

Special Education Department

Eagle Academy's Special Education Department is one of the best in the Washington region. It includes: (1) Diagnostic and prescriptive Evaluation; (2) Individualized Education Programs; (3) Early Childhood Curricula Related Services, which include Occupational Therapy, Physical Therapy, Speech Language Therapy and Behavior Support Counseling (individual and group therapy); and (4) Mental Health Services. For the 2010-2011 school year, Eagle had 2 full inclusion classrooms consisting of general education, special education, occupational therapy, physical therapy, speech language therapy and counseling services throughout the school day. All students benefited from these services. Our special learners were very successful and experienced several benefits, including, growth in social cognition, improvements in self-concept, development of personal principles, warm and caring friendships, and academic gains

Susan G. Komen Walk for Breast Cancer

Eagle Academy PCS's teachers, staff and parents continued to participate in the annual Susan G. Komen Walk for Breast Cancer at the National Mall. The school has raised over 1,000 by selling Susan G. Komen pins, bumper stickers, t-shirt, wrist bands, and pink lemonade. The students drew pictures for breast cancer patients. Eagle Academy PCS also conducted a breast cancer awareness program for our parents through Howard University Hospital.

Foster Grandparents

Through the partnership with United Planning Organization, Eagle Academy PCS benefits greatly from the foster grandparent program. The volunteers are assigned 2-3 children to work with individually. Specific goals of reading, vocabulary, writing, speech, social interactions and math are assigned for each student and the grandparents help in achieving these goals.

Parent Letters

Eagle continues to receive tremendous praise from parents regarding the dedication and skill of the instructional staff. Parents also recognized the well developed After Care program that engages children in popular activities such as salsa dancing, construction/building, use of technology and other areas of interest for students. By offering a comprehensive and meaningful After Care program, Eagle continues to encourage parent participation in other school activities.

Deployment Type: Web

Completion Time: Sep 12, 2011 11:19AM Page 1 of 13

Mission Statement

1. Enter your Campus/LEA's Mission Statement in the space proyided below.

Eagle Academy Public Charter School's mission is to build the foundation for a promising future for all students in a rich, robust learning environment that fosters creativity, problem solving abilities, emphasizing Cognitive, social and emotional growth by engaging children as active learners.

School Contact Information

2. Please choose your Campus/LEA's School Name. Each campus must submit a separate data sheet. (For Central Office submissions, use the CENTRAL OFFICE choice provided for your organization).

Eagle Academy

3. Was your organization accredited in the 2010-2011 school Year? If yes, please list the name (s) of the accrediting organization (s) and the accreditation term (month/year start-month/year end). If your accreditation is pending, meaning your organization has formally submitted an application to a nationally recognized accrediting organization, please provide details with the expected date of accreditation in the space provided below.

٧.,

Middle States Accreditation

4. Please list the complete contact information for the person completing the Online Annual Report for your Campus/LEA. This may or may not be a member of school leadership, however be advised that information collected will be used by the PCSB. Fill out all information completely. Contact information should be direct and current

Name

Ronald A. Hasty

Title

Principal

School Street Address

770 M STreet, SE 8th Street Entrance Washington, DC

School 2ip

20003

School Ward

6

Direct Phone Number 202-544-2646-EX241

Deployment Type: Web

Completion Time: Sep 12, 2011 11:19AM Page 2 of 13

Email:

rahasty@eagleacademypcs.org

S. Please select the lowest grade level served by your Campus/LEA in the 2010-11 school year.

PK3

6. Please select the highest grade level served by your Campus/LEA in the 2010-11 school year .

,

7. Hours of Operation: Enter the Start time for the REGULAR school day for the 10-11 school year. For schools with Multiple Regular Start times please provide details in the additional comments section. Enter time as 8:05 AM (See Definitions)

8:30

8. Please enter the End time for the REGULAR school day for the 10-11 school year. For schools with Multiple Regular Bell Dismissal Times, please provide details in the additional comments section. (See Definitions)

4:00

9. Enter any additional comments regarding Start time/End time for Regular School Day.

Regular School Day:8:30AM-4:00PM After Care Program:4:00-6:00PM

10. Please enter the Start and End Dates for the 2010-11 School Year.

Start Date

August 23, 2010

End Date

June 10, 2011

11. Did your campus/LEA operate as a year-round school for the 2010-2011 school year?

No

12. Please enter the average class size and student teacher ratio for the 2010-2011 school year in the space provided below. Average Class Size: Calculate using core subjects only-do not include specials. Student: Teacher Ratio: Calculate by using the total reported students divided by the number Full-Time Education classroom teachers; do not include special needs teachers unless that is your school's focus. This value should be entered as "# of Students to # of Teachers" format. For example, a school with 300 students and 20 FTE teachers will enter the student teacher ratio 15 to 1.

Average Class Size:

```
Deployment Type: Web
Completion Time: Sep 12, 2011 11:19AM Page 3 of 13
Student/Teacher Ratio:
16:1
Student Attrition and Grade Advancement
13. For the 2010-2011 school year, please provide the total number of students falling into each category listed below. (Suspension counts should reference the
total number of incidents. For example, one student that is suspended short term 3 times will count as 3 "incidents" of short-term suspension.)
# Transferring out/Withdrawls
# Short Term Out of School Suspensions
# Long Term Out of School Suspensions
# Expulsions
# of Dropouts
# Retained at grade level
Staff Demographics
14. Please complete the following entries regarding the total number of Executive DIRECTORS that fall within the categories listed below.
# of Directors
# with Bachelors
# with Masters
# Degree in Field of Expertise
Deployment Type: Web
Completion Time: Sep 12, 2011 11:19AM Page 4 of 13
# Meeting NCLB Requirements
% Meeting NCLB Requirements
15. Please complete the following entries regarding the total number of PRINCIPALS that fall within the categories listed below.
# of Principals
# with Bachelors
# with Masters
# Degree in Field of Expertise
# Meeting NCLB Requirements
% Meeting NCLB Requirements
16. Please complete the following entries regarding the total number of ASSISTANT PRINCIPALS that fall within the categories listed below.
# of Asst. Principals
# with Bachelors
# with Masters
# Degree in Field of Expertise
```

Meeting NCLB Requirements

```
Deployment Type: Web
Completion Time: Sep 12, 2011 11:19AM Page S of 13
% Meeting NCLB Requirements
100%
17. Please complete the following entries regarding the total number of CLASSROOM TEACHERS that fall within the categories listed below.
# of Classroom Teachers
# with Bachelors
# with Masters
# Degree in Field of Expertise
# Meeting NCLB Requirements
% Meeting NCLB Requirements
18. Please complete the following entries regarding the total number of SPECIAL SUBJECT TEACHERS that fall within the categories listed below.
# of Special Subject Teachers
# with Bachelors
# with Masters
# Degree in Field of Expertise
# Meeting NCLB Requirements
% Meeting NCLB Requirements
Deployment Type: Web
Completion Time: Sep 12, 2011 11:19AM Page 6 of 13
19. Please complete the following entries regarding the total number of Bilingual/ESL Teachers that fall within the categories listed below.
# of Bilingual/ESL Teachers
# with Bachelors
# with Masters
# Degree in Field of Expertise
# Meeting NCLB Requirements
% Meeting NCLB Requirements
20. Please complete the following entries regarding the total number of Special Education Teachers that fall within the categories listed below.
# of SPED Teachers
# with Bachelors
# with Masters
# Degree in Field of Expertise
# Meeting NCLB Requirements
```

21. Please complete the following entries regarding the total number of VOCATIONAL/CAREER ED Teachers that fall within the categories listed below.

% Meeting NCLB Requirements

100%

```
Deployment Type: Web
Completion Time: Sep 12, 2011 11:19AM Page 7 of 13
# of Vocational Teachers
# with Bachelors
0
# with Masters
# Degree in Field of Expertise
22. Please complete the following entries regarding the total number of BUILDING RESOURCE Teachers that fall within the categories listed below.
# of Build Resource Teachers
0
# with Bachelors
0
# with Masters
0
# Degree in Field of Expertise
# Meeting NCLB Requirements
% Meeting NCLB Requirements
0
23. Please complete the following entries regarding the total number of COUNSELORS that fall within the categories listed below.
# of Counselors
# with Bachelors
# with Masters
Deployment Type: Web
Completion Time: Sep 12, 2011 11:19AM Page 8 of 13
# Degree in Field of Expertise
O
24. Please complete the following entries regarding the total number of LIBRARIANS/MEDIA SPECIALISTS that fall within the categories listed below.
# of Librarians/Media Specialists
# with Bachelors
# with Masters
# Degree in Field of Expertise
25. Please complete the following entries regarding the total number of COORDINATORS that fall within the categories listed below.
# of Coordinators
# with Bachelors
# with Masters
# Degree in Field of Expertise
# Meeting NCLB Requirements
% Meeting NCLB Requirements
26. Please complete the following entries regarding the total number of CLASSROOM AIDES that fall within the categories listed below.
# of Classroom Aides
# Meeting NCLB Requirements
```

Deployment Type: Web Completion Time: Sep 12, 2011 11:19AM Page 9 of 13

% Meeting NCLB Requirements

27. Please complete the following entries regarding the total number of TITLE I EDUCATIONAL AIDES that fall within the categories listed below.

of Title I Educational Aides

Meeting NCLB Requirements

% Meeting NCLB Requirements

100%

28. Are you a single-campus LEA or a central office?

29. Please complete the following entries regarding staffing statistics listed below.

Staff Attrition Rate

17%

Number of Teachers

Salary Range for Teachers

40,000-61,000

Average Teacher Salary

50.500

Number of School Administrators

Salary Range for School Administrators

75,000-102,500

Average School Administrator Salary

102,500

Deployment Type: Web Completion Time: Sep 12, 2011 11:19AM Page 10 of 13

Number of Central Office Administrators

Salary Range for Central Office Administrators

50,000-120,000

Average Central Office Administrator Salary

85,000

Number of School Support Staff

Salary Range for School Support Staff

32,000-55,000

Average School Support Staff Salary

30. To ensure that PCSB has up to date information for the 2011-2012 School Year, provide contact information in the fields listed below for the following: School/Organization Board Chair, Executive Director, Principal/Head of School, Assistant Principal, and Business Manager. # #31. Parents, employees, and community members call the PCSB with individual and specific school-related issues and concerns (Complaints). These issues and concerns include questions and at times, complaints about individual schools. In the space provided below, list the desired representatives from your Campus/LEA's staff and one member of your school's Board of Trustees to receive all initial correspondence from PCSB regarding these concernsfor the 2011-2012 school year.

Board Chair Name

Davene White

Board Chair Title

Mrs.

Board Chair Email

dmwhite@howard.edu

Board Chair Phone 202-544-2646

Board Chair Mailing Address

770 M Street, SE 8th Street Entrance

Board Chair Mailing City, State

Washington, DC

Deployment Type: Web

Completion Time: Sep 12, 2011 11:19AM Page 11 of 13

Board Chair Mailing Zip 20003

Exec. Director Name

Cassandra S. Pinkney

Exec. Director Title Mrs.

Exec. Director Email pinkney001@comcast.net

Exec. Director Phone 202-544-2646

Exec. Director Mailing Address 770 M Street, SE 8th Street Entrance

Exec. Director Mailing City, State Washington, DC

Exec. Director Mailing Zip 20003

Principal Name Ronald A. Hasty

Principal Title

Principal Email rahasty@eagleacademypcs.org

Principal Phone 202-544-2646

Asst. Principal Name Royston M. Lyttle

Asst. Principal Title Mr.

Deployment Type: Web Completion Time: Sep 12, 2011 11:19AM Page 12 of 13

Asst. Principal Email roystonmax@yahoo.com

Asst. Principal Phone 202-544-2646

Business Manager Name Jalinda Mallory

Business Manager Title Ms.

Business Manager Email jmallory@eagleacademypcs.org

Business Manager Phone 202-544-2646

Business Manager Mailing Address 770 M Street, SE 8th Street Entrance

Business Manager Mailing City, State Washington, DC

Business Manager Mailing Zip 20003

Complaint Staff Member Name Ronald A. Hasty

Complaint Staff Member Title

Complaint Staff Member Phone 202-544-2646

Complaint Staff Member Email rahasty@eagleacademypcs.org

Complaint Board Member Name Davene White

Deployment Type: Web Completion Time: Sep 12, 2011 11:19AM Page 13 of 13

Complaint Board Member Title

Mrs.

Complaint Board Member Phone 202-544-2646

Complaint Board Member Email dmwhite@howard.edu

Appendix S



ANNUAL REPORT School Year 2011-2012



Eagle Academy Public Charter School

3400 Wheeler Road, SE

1017 New Jersey Avenue, SE

Washington, DC 20032

Washington, DC 20003

(202) 544-2646

(202) 459-6825

Board Chair: Davene M. White

Table of Contents

I. School Descrip	tion	Page 3
A. Mission/Vision	Statement	Page 3
B. School Program	I.	Page 4-10
C. School Staff Cha	racteristics	Page 10
D. Student Charac	teristics	Page 11-12
E. Finance		Page 12
F. Facilities		Page 12-13
II. School Perfort	nance	Page 14
A. Evidence of Per	formance and Progress	Page 14-16
B. Lessons Learne	d and Actions Taken	Page 16-17
C. Unique Accomp	lishments	Page 17-23
APPENDIX A: APPENDIX A:	DATA COLLECTION TEMPLATE (M Street Control of the DATA COLLECTION TEMPLATE (New Jersey	
APPENDIX 1 - Ut APPENDIX 2 - Co APPENDIX 3 - G	ERENCED IN ANNUAL REPORT naudited Year-End Financials for Fiscal Year opy of the School's Approved Budget for the rants Awarded to Eagle Academy PCS for th ualifications and Assignments of School Staf	Fiscal Year 2011 - 2012 e Fiscal Year 2011 -2012
_	arent Involvement Meetings/Activities SY 2	

I. SCHOOL DESCRIPTION

A. Mission/Vision Statement

The mission of Eagle Academy Public Charter School is to build the foundation for a promising future for all students in a rich, robust learning environment that fosters creativity, problem solving abilities, and emphasizing cognitive, social and emotional growth by engaging children as active learners.

EAGLE ACADEMY PCS STATEMENTS OF BELIEF

Eagle Academy Public Charter School, a culturally sensitive Early Childhood Learning Community, believes in the following:

- That each classroom setting serves as a provocative learning environment which promotes learning experiences inspiring a sense of awe and wonderment for the young learner.
- That a carefully constructed bridge between school and home encourages and invites
 parents/guardians to be partners in the education of their child.
- That promoting language acquisition and literacy development through the use of developmentally appropriate practices is a critical component of the early learning years.
- That new discoveries are planned with intentionality to encourage students to be independent, critical thinkers, developing at their own pace.
- That our stakeholders must be committed to the social competence, emotional well being, and individual cognitive growth of all students in order to achieve and exceed State Early Childhood standards.
- That students learn at high levels through hands-on, creative and imaginative learning opportunities while building a sense of joy for life-long-learning.
- That professional development, training, and reflective practices build a common language and a deeper understanding of the teaching and learning process for the faculty, and lead to improved academic and social outcomes for students.

B. School Program

1. Grade and Age Levels Served*

- Pre-School, Age 3 (must be 3 by December 31 of each year)
- Pre-Kindergarten, Age 4
- Kindergarten, Age 5
- Grade 1-2 3

2. Summary of Curriculum Design and Instructional Approach

Eagle Academy Public Charter School offers a high quality educational program that is committed to building social competence, emotional well-being, and individual cognitive growth in all students. The program is aimed at achieving and exceeding State Early Childhood standards at the Pre-K level, and the Common Core Standards from Kindergarten through Third Grade. The practices of the school community are culturally responsive and take into account the diversity of children's ethnic and racial backgrounds.

All educators provide a developmentally appropriate, child-centered, hands-on learning environment, rich with language development while implementing curricula and instructional programs, involving active learning and support for all students at their levels of readiness. The educational practices at Eagle Academy PCS meet the standards established by NAEYC and National Head Start. Eagle has blended the Head Start curriculum and Core Knowledge Curricula to reach all students, Pre-K through Third Grade. Our curriculum is content-driven and designed to build a positive disposition towards learning: to encourage students to gain the desire to be engaged in mathematical thinking and scientific inquiry as proficient readers and writers. We use the City of Washington, DC and surrounding areas as a living textbook bringing the content and concepts to life.

A curriculum team has aligned the Common Core Standards utilizing the Atlas Rubicon system to create curriculum maps for all teachers. This online system provides teachers with the opportunity to access the maps at any time and we remain 'green' in our efforts to be paperless.

In addition to the administrators, the education program is supported by two highly effective instructional coaches who provide side by side coaching, modeling of lessons, data conferences, job embedded professional development, and curriculum support. Teachers receive feedback on lesson plans with recommendations.

To standardize the data-dispersion system at Eagle Academy, the Data Manager and the instructional team held formalized data conferences with individuals and small groups at every checkpoint to review the data compiled from the assessments administered. These conferences were held to ensure that all teachers understood their data, reflected on the meaning and implications of the data, and created an action plan for every student to meet him or her at the correct point to move forward. It is the policy of Eagle Academy that all data must inform instructional practices, and thus all students in grades 1-3 have individual plans for constant growth.

Students in need of academic support are served through the Safety Net Program. Safety Net is a method of academic intervention used at Eagle Academy, which is designed to provide early and effective assistance to young children who are experiencing difficulty in mastering readiness skills. Safety Net seeks to prevent academic failure through early intervention and frequent progress monitoring for young children. With our increase in enrollment and the positive outcomes of Safety Net, we have increased staffing for the Safety Net Program to provide a specialist who is solely focused on providing support.

Intervention and support is also provided at the primary grades through a reading specialist who works with teachers to develop individualized literacy plans and create small group instructional opportunities. All assessment data is reviewed and monitored to determine instructional strategies and materials necessary to support student learning with the focus on our students to achieve proficiency in both reading and mathematics.

In order to foster collaboration, standardization across grade levels, and common assessments, Eagle Academy ensured that due to the largely increased student body, teachers in the same grade levels would be given common planning periods every day. These planning periods were used for a variety of purposes: PLCs, team meetings, planning meetings, coaching meetings, and data conferences. They also served to build cohesive and collaborative programming at Eagle Academy.

Additionally, teachers were encouraged, as always, to seek out those professional development opportunities from outside sources that they felt would be beneficial to their growth. Eagle Academy's administration created a system wherein any staff member could request permission to pursue a professional development opportunity with the promise of a refund from the school's professional development budget. The attending staff member was requested to

provide a summary session of the PD to share key strategies and skills learned with their colleagues. Many staff members took advantage of this opportunity.

Students are provided with multiple opportunities to take advantage of their curiosity and delve deeply into areas of interests, helping them to develop insights in their areas of study. The courses of inquiry are tailored to each student's level and their demonstrations of learning are celebrated with classmates and families. This system of recognition allows students who have different rates of growth to share success in the same classroom. This is the fifth year that students participated in a Science Fair. Each student created an exhibit that was judged by the scientists from the Washington Navy Yard.

Eagle Academy remains committed to providing technology to support the instructional program. Hatch Technology Boards & Promethean Boards were available at every grade level this year, a welcome addition to our program to provide research-based methods of learning. Those classrooms without the boards were able to borrow or collaborate with other classrooms at any time. The boards were used for interactive learning, especially during morning meetings giving students the opportunity to use them in their presentations. Additionally, they were used with a number of educational software programs that provide systems to enhance learning.

All faculty and staff focus on vocabulary development throughout the day, engaging children in language and content rich discussions, modeling language and through reading award-winning literature. Two professional librarians work to engage all students and families in supporting a love for books by providing weekly opportunities to read books from a vast selection of carefully chosen genres. The school library, rich with awarding winning children's literature, is open to all families on a daily basis.

Eagle Academy spotlights the benefits of inclusive education and early intervention as a key educational focus. We enroll students with disabilities which span from Level I through Level 4. General education students and classified students learn together as required by law and by best educational practice. Students with disabilities can often outgrow apparent problems with the correct support at home and at school. As a result of individualized early intervention services, many of the students entering Eagle Academy with exceptionality are able to obtain the compensatory skills necessary to succeed in the general education curriculum. General education students and students with disabilities learn to grow educationally and to interact appropriately with peers.

This model embraces the belief that general education students and students with disabilities can learn to accept the challenge of growing and learning in a multi-level classroom. Students who require that 100% of their time be spent in a self-contained classroom (based upon their IEPs) are also served at Eagle Academy. Eagle Academy was one of the first schools with a primarily general education population to include Non-Categorical students as part of the recruitment process. During the 2011 – 2012 school year, no Limited English Proficient students were enrolled at Eagle. We are prepared to a provide quality education to any students wishing to enroll in the future.

3. <u>Description of Key Mission-Related Programs</u>

Eagle Academy administrators, faculty, staff and the families we serve are committed to the mission and vision of this unique early childhood/primary community. The administrators, faculty and staff utilize the lessons learned from the Design for the Future, the Middle States Accreditation protocol, and the application of the Middle States standards to guide the educational programs.

The school environment and culture developed and nurtured by administrators, faculty, staff and families facilitate the implementation of best practices to sustain a high quality education program. Eagle Academy continues its efforts to build on a year long self study in order to link environmental supports to student outcomes and examining the competencies of effective interactions with students.

To expand the focus on this mission a group of committed educator has developed a culture/climate overhaul for the entire constituency of Eagle Academy. The faculty and staff embraced PRIDE: Professionalism, Respect/Responsibility, Innovation, Dedication, Exceptionalism - the ideals that Eagle Academy's administration has decided will govern the school. A culture and climate team was created last year to assess via a survey the current climate and areas of opportunity. The team created a series of pep events, shout-out boards, and classroom of the month programs to rally around the school's ideals and engage the entire community in their practice.

Continuing our commitment to continuous improvement, Eagle Academy has contracted with Howard University Center for Urban Progress to continue to conduct pre and post classroom observations with research based assessment tools to study how the skills, strategies and instructional practices of the school community align with our mission. The Classroom Assessment Scoring

System (CLASS) and the Early Language and Literacy Classroom (ELLCO) tools - which measure multiple competencies - were conducted for new teachers. The Spring 2011 results served as baseline for returning teachers.

The data collected provided individual and group results, informing differentiated professional development. Eagle Academy secured online professional development through the University of Virginia to provide weekly support. All teachers were provided with differentiated job embedded training and also attended sessions, which built on those skills and strategies, embedded in the assessment tool. Classroom videotaping was conducted to support teacher skills and reflections. The Spring Assessment serves as a starting point for the yearlong professional development and ongoing coaching opportunities provided to each teacher.

In an effort to continue the commitment to acknowledge and implement the idea of a "common language" for teaching and learning and to deepen our understanding of the components for key mission-related programs, Eagle Academy allocates one week prior to the students' Fall arrival for full-time professional development and training. This training period is focused on inspiring the staff in our mission driven school to develop and use the knowledge, skills, strategies, and disposition needed to teach in a data driven environment. The technology program continues to grow as faculty members seek opportunities for student experiences in this area that are developmentally appropriate. Ongoing professional development, training and support are available to teachers during the school day and throughout the school year.

Our students experience consistency throughout the school. Classroom routines and rituals enable students to feel secure in their school environment, to learn to work cohesively with peers, to express emotions with words rather than physical actions, and to accept direct interventions by staff designed to facilitate social growth. The faculty is well schooled in the cultivation of developmental skills in the social and emotional areas. Eagle Academy participates in the Safe Schools, Healthy Children Initiative.

After a summer of professional development and training sessions for teachers, Wolf Trap Science, Technology, Engineering, Arts and Math (STEAM) lessons were implemented in Pre-K classrooms. Artists came to the school on a monthly basis to implement various techniques and team-teach with our Wolf Trap-trained staff. Music, math, art, and games were taught in innovative and engaging ways integrating science and engineering into the curriculum. After a successful year,

planning began to ensure that these lessons become a mainstay Eagle's curriculum. Accordingly, a new STEAM coaching staff member has been added to infuse these Wolf Trap-inspired lessons into every classroom's daily activities.

Eagle Academy provides a strong and consistent health program which ensures student health and well-being. The school is in its sixth year of a visitation program with Howard University Medical School's Pediatric Interns. The interns provide support for the emotional, social, and personal growth of the students, as well as for their physical health. HUH has administered the Denver Screening to help identify students with special and unique needs. Additionally, Eagle Academy provided all students with a dental check up including dental prophylaxis and some students received fluoride and or dental sealants on their teeth.

4. Parent-Involvement Efforts (including types and amounts)

As always, Eagle Academy's parental involvement proved to be crucial to student success. Parent programs and monthly Parent Teacher Organization (PTO) meetings at Eagle Academy provide a hub for energizing parent activity.

Parents came to a variety of school events, volunteer opportunities, assemblies, picnics, and after-school shows. Parents also engaged in a variety of adult-learning opportunities, such as financial literacy, presented by outside consultants. These community-type events are key to Eagle Academy's mission of educating the whole child, as parents who are more informed will be able to instill values into their children at home while away from the school.

Eagle Academy plans multiple meaningful events throughout the year to provide families with opportunities to engage in their children's education. Photo galleries displayed throughout the halls capture our numerous events, and visitors can see how families, faculty and staff build and support connections to the mission of the school.

Given the strong start with social media in the 2010-2011 SY, the administration began strategizing about the best way to use the Facebook and Twitter forums to communicate successes, events, and other relevant information to parents, community members, supporters, and staff.

Eagle Academy's administration continues to enjoy a strong bond with the PTO. This year, the entire 3rd grade graduation and surrounding events were special projects of the PTO, who met with the planning committee at every turn to ensure that funding was available. They also purchased graduation shirts for the entire

graduating class and relevant staff members. Meetings were held monthly, and they created the first-ever Eagle PTO Newsletter to alert all parents of important fundraising opportunities, community events, and more!

Events within included Family Partnership Agreement Meetings, Back to School Night, Grandparents Day, Thanksgiving Basket Donation of 320 baskets, Toys for TOTS and an end of the year family field trip.

C. School Staff Characteristics

- 1. Name and Titles of Those in Key Leadership Positions in the School
 - Davene White, RN, MPH, Chairperson, Board of Trustees
 - · Gowon Thorpe, Treasurer, Board of Trustees
 - Betty Williams, Secretary, Board of Trustees
 - Cassandra Pinkney, M.A., Executive Director
 - Ronald A. Hasty, Principal
 - Joe M. Smith, Ph.D., Chief Financial Officer
 - Trenice Jett-Jones, Special Education Director
- 2. Number of Teachers

33

3. Number of Teacher Aides

24

4. Average Class Size

16

5. Qualifications and Assignments of School Staff

See Appendix 4

6. Staff Attrition Rate

9%

7. Salary Range and Average Salary, for Teachers and Administrators

Salary Range for Teachers: \$28,563.00 - \$56,100.00

Salary Range for Administrators: \$51,500.00 - \$150,100.00

Average Salary for Teachers: \$47,534.53

Average Salary for Administrators: \$101,977.51

D. Student Characteristics

- 1. Student Enrollment by Grade Level*
- 2. Student Re-Enrollment Rate*
- 3. <u>Demographics (race, gender, ethnicity, ELL-status, special education status, FARM status, alternative risk factor classifications)*</u>
- 4. Attendance (in-seat attendance, average daily attendance)*
- 5. Student Discipline Data*

770 M Street, SE					
Pre-School (PreK-3)	147				
Pre-Kindergarten (PreK-4)	148				
Kindergarten	124				
1st Grade	21				
Non-Category Special Education	10				
Student Re-Enrollment Rate	89%				
Demographics	Race/Ethnicity				
	97% African-American				
	1.7% Hispanic/Latino				
	1.3% Caucasian				
	0% Asian/Pacific Islander				
	0% Other Race				
	<u>Gender</u>				
	54% Male				
	46% Female				
	ELL Status				
	0%				
	Special Education Status				
	17%				
	FARM Status				
	61%				
Attendance	In-Seat Attendance				
	82.7%				
	Average Daily Attendance				
	97.2%				
Student Discipline Data	3 Students with Discipline Record				
Average daily membership	395				
Student Attrition Rate	11%				
Promotion Rate	99.5%				
40473	I AVE				
	Jersey AVE				
1st Grade	43				
2 nd Grade	68				
3 rd Grade	39				

Non-Category Special Education	10
Student Re-Enrollment Rate	95%
Demographics	Race/Ethnicity
	98% African-American
	0% Hispanic/Latino
	1.25% Caucasian
	0% Asian/Pacific Islander
	.75% Other Race
	Gender
	52% Male
	48% Female
	ELL Status
	0%
	Special Education Status
	14%
	FARM Status
	61%
Attendance	In-Seat Attendance
	91%
	Average Daily Attendance
	92.9%
Student Discipline Data	0 Students with Discipline Record
Average Daily Membership	105
Student Attrition Rate	5%
Promotion Rate	99.5%

E. Finance

- 1. <u>Unaudited Year-End Financials for Fiscal Year 2011 2012</u> See Appendix 1
- 2. A Copy of the School's Approved Budget for the Fiscal Year 2011 2012 See Appendix 2
- 3. A List of All Donors and Grantors that Have Contributed Monetary or In-Kind Donations Having a Value Equal to or Exceeding \$500 During the Year Reported

 See Appendix 3

F. Facilities

1. Square Footage 770 M Street, SE

1017 New Jersey Avenue, SE

Entire Building: 50,381 Entire Building: 12,000 Classroom Space: 35,000 Classroom Space: 8,000

2. Room Inventory by Grade and Subjects

1017 New Jersey Avenue, SE 770 M Street, SE Grade 1: 3 PreK-3: 9 3 Grade 2: PreK-4: 8 2 Grade 3: 5 K: Ungraded: 1 Grade 1: 1 Ungraded:

3. Student/Classroom and Teacher/Classroom Ratio

770 M Street, SE1017 New Jersey Avenue, SEStudent/Classroom Ratio: 450:24Student/Classroom Ratio: 160:9Teacher/Classroom Ratio: 29:24Teacher/Classroom Ratio: 9:9

II. School Performance

A. Evidence of Performance and Progress

Eagle Academy Public Charter School is proud to report that all of the targets from the 2011 – 2012 School Year Accountability Plan have been achieved. As it relates to our PreK-3 students, our data indicates that they are arriving in dire need of school readiness opportunities and the end of the year data supports the studets have made significant progress.

The results of the Accountability Plan are as follows:

Student Performance:

➤ **Target**: 70% of Pre-Kindergarten-3 students will demonstrate growth of at least one level or maintain 75% mastery in literacy by the spring administration on the Core Knowledge assessment.

Results: 299.3% of students demonstrated growth of one level or maintained mastery surpassing the target. Eagle Academy utilizes the highly regarded Core Knowledge Assessment in Literacy. The 2011-2012 school year was the third year of implementation of the Core Knowledge literacy sequence with the PreK-3 age groups. The teachers focused on the data to inform instruction providing students and family with language development experiences to build on prior knowledge. The teachers focused on the data to inform instruction providing students and family with language development experiences to build on prior knowledge. The teachers focus on the data to inform instruction yielded amazing results. There were 141 PK-3 students assessed during the Fall and Spring cycles. To determine student progress we set a target for at least 70% of students to grow at least one categorical level (i.e. from "Not Yet to Progressing" or "Progressing to Ready"). From the Fall to the Spring cycle, 99.3% of our students achieved this goal.

➤ **Target:** 70% of Pre-Kindergarten-4 students will demonstrate growth of at least one level or maintain 75% mastery in literacy by the spring administration on the Houghton Mifflin Assessment.

Results: The class size of 18:2 benefits students working in small flexible groups. Each student is assessed individually and the teachers provide students opportunities to develop a positive disposition towards learning through building opportunities for success in developing literacy skills. 79.9% of the 139 students that were assessed achieved 75% mastery, with many students showing continuous growth throughout the year.

➤ Target: 50% of Kindergarten through Second Grade students will demonstrate growth of at least one level or maintain proficiency in literacy by the spring administration on the STAR Early Literacy assessment.

Results: 78.6% of students demonstrated growth of at least one level or maintained proficiency. STAR online tool offered monthly assessments for all students. STAR Early Literacy is an online assessment that adapts to each student's current level of understanding. This innovative approach to assessment allows teachers to both understand what students know as well as what skills they are ready to begin targeting. This was the second year of implementation for the STAR Early Literacy assessment. Throughout the year, there were 246 students assessed using this tool. At 78.6% we surpassed our goal of having 50% of K-2 students demonstrate or maintain proficiency.

Student Achievement Targets:

> Target: 60% of Kindergarten through Second Grade students will score proficient on the Dynamic Indicators of Basic Early Literacy Skills (DIBELS) assessment.

Results: 70.2% of students scored proficient. The tool provided individual student progress data informing teachers of student progress and identified areas in need of attention. K-3 students are assessed 3 times per year using DIBELS and the results play a critical role in helping teachers understand student's needs as it pertains to literacy. Across K-2 there were 246 students assessed, of which 70.2% achieved "Benchmark" status indicating proficiency. The data conferences held with teachers and instructional coach and reading specialist built a system for developing individual learning plans targeting area of instructional focus yielded improved results.

Leading Indicator Targets:

➤ **Target:** On average, Pre-Kindergarten-3 and Pre-Kindergarten-4 students will attend school 88% of the days.

Results: The average daily attendance was 94.4%. Eagle Academy has worked with parents to demonstrate the importance of attendance.

➤ **Target:** On average, Kindergarten through Second Grade students will attend school 92% of the days. Eagle Academy holds attendance assemblies to promote the importance of attendance.

Results: The average daily attendance was 92.9%.

Mission Specific Targets:

> **Target:** 80% of parents surveyed will report being "satisfied" or "highly satisfied" with the school on the end of year survey.

Results: 95.6% of parents surveyed reported being "satisfied" or "highly satisfied." Parents have supported Eagle Academy and the school community demonstrates PRIDE for all families.

➤ Target: 65% of First and Second Grade students will score at or above average on the Scale in Social Skills Improvement System (SSIS) assessment.

Results: 81.0% of students scored at or above average. The school community promotes the importance of social skills throughout the day. Parents are true partners in achieving this target.

B. Lessons Learned and Actions Taken

The ongoing evaluation of the school's performance through multiple assessment tools continues to inform Eagle Academy faculty and staff, and parents that our students demonstrate continuous academic growth. At Eagle Academy, we continue the focus on the improvement and expansion of a sustainable assessment system as a major component of instruction. An assessment team consisting of faculty and administration reviewed assessment tools to determine which systems need to be utilized in providing ongoing data that informs instruction and measures the academic progress of our students over time. To that end, the position of Data Manager has been created and a reporting system has been developed.

The efforts continue to support Eagle Academy's ability to provide rich and meaningful data reports to parents and stakeholders regarding the academic, social, emotional and cognitive growth of our students through the use of the Gold Assessment System for students enrolled in Pre-school through Kindergarten. The 2011 – 2012 school year assessment calendar identified the external assessments to be administrated, the timeline for assessment, and a data conference schedule. The use of the STAR Assessment Systems for students in grades one through third continued during the 2011 - 2012 school year. The ongoing professional development and training in the area of assessment provides a structure and protocol for all faculty and staff, and establishes a common language and means by which to monitor our curriculum instruction. The use of technology for student practice and assessment monitoring provided immediate feedback and is improving the efforts of using data to inform instruction.

We have identified areas of overlap in assessments and have streamlined the process. Working with The Achievement Network (ANet), teachers and administrators continue to deepen their understanding and develop processes to address the academic gaps students may demonstrate.

The foci of data conferences conducted with the data manager, coaches and reading specialist, teachers and administrators pinpoint targets with a developed implementation plan and is monitored to ensure quality delivery and outcomes.

The data from the ongoing system of assessment, instruction, data conferences and reflective practice indicate the students are achieving continuous progress.

C. Unique Accomplishments

NEAR 100% PARENT INVOLVEMENT

Given the fact that parental involvement is an important predictor for school outcomes, Eagle Academy continues to benefit from allocating major efforts to involve parents in their children's education. We provide multiple opportunities to bring parents together. During the course of the year, 92% of parents participated in at least one of Eagle Academy's programs and events!

LET'S GO BOYS AND GIRLS

Eagle Academy has partnered with Let's Go Boys and Girls to provide an enrichment program which will enhance student understanding of real-life engineering applications. A team of volunteer engineers came to the school on a bi-weekly basis to work with students on conducting experiments, reading and discussing books, and sharing their interests and experiences in the field of engineering.

SAFETY NET PROGRAMS

Based on ongoing assessments beginning when students are in PreK-3, Eagle Academy identifies those students who are at-risk for not being able to make the necessary gains in literacy and math. The individualized programs assist students as they prepare to grasp the challenging curriculum. Through the "School Ready Safety Net Program," individualized teaching is provided to at-risk students when they are in PreK-4 and Kindergarten. These students are not identified special education students but benefit from an individualized education model. We also individually assess transfer students in Grades 1 – 3 to determine if and where they need support from Eagle Academy's "Early Childhood Safety Net Program." The students are pulled-out of their regular classroom to work with a reading specialist in decoding, comprehension, sight words and/or fluency.

EXPANSION TO THIRD GRADE

The Public Charter School Board approved Eagle Academy's request to add Grade 3 during the 2011-2012 school year. Parents had requested that the school make this change and 39 students who were with Eagle for their Second Grade were enrolled in Third Grade. 3rd Grade Graduation was an important pivotal point for Eagle. The first third grade class graduated at the end of the year and celebrated with a picnic and a graduation ceremony attended by family, friends, teachers and other Eagle Academy staff. The event featured various speakers, including Founder/Executive Director Cassandra Pinkney, both the Principal and Vice Principal, both 3rd grade teachers, and the student Valedictorian and the Salutatorian.

Online Enrollment

As a part of the roll-out of the new website designed over the 2011-2012 school year, online enrollment was the initial piece introduced to the school community at large. The online system allows for parents to complete their student registration for the 2012-2013 school year completely online, and insert all information into a database for all of the DC-wide programs for attendance and lunch. To streamline this process, Eagle Academy placed two computers in the school lobby for any parent to use to register his or her child at any time during the day. This introduction of such technology has reduced labor tremendously and increases efficiency of the front office staff and systems.

MIDDLE STATES ACCREDITATION MAINTAINED

Eagle Academy continues to uphold high standards while working to successfully implement a high quality early childhood education program for the students. In order to ensure continued forward movement, Eagle Academy entered into a yearlong study of the school programming under the guidance of the Middle States Association of Schools, Colleges, and Universities while using their protocol to create a quality strategic plan entitled "Design for the Future."

OVER 400 EAGLE STUDENTS RECEIVED FREE DENTAL CARE

In celebration of the National Children's Dental Health Month, Eagle partnered with the DC Department of Health Oral Health Division "School-Based Dental Program" to offer our students free dental screenings, cleanings, fluoride and sealant programs. There was no charge for participation. Children who needed further assessment and treatment were referred to a pediatric dentist. 406 students participated in the free dental program and the remaining students were screened by their own dentists - 100% of Eagle students have had their annual dental check-up! \square

100% IMMUNIZATION AWARD

For the 5th consecutive year, Eagle Academy has been recognized by the Immunization Coalition of Washington, DC for having attained a 100% immunization coverage rate. We want to make sure our students grow up healthy and free from the effects of serious disease. One of the easiest and most effective steps we can take to help achieve this goal is to make sure that our students receive all the recommended childhood immunizations. Research has proven that healthy children are better learners.

NEW FACILITIES IN WARD 8

This year, Eagle Academy administration was excited to begin the final process of moving to the new facility at 3400 Wheeler Road in Ward 8. The ground-breaking ceremony occurred this year and brought a slew of well-known figures in the city, including Ward 8 Councilmember Marion Barry and Mayor Vincent Gray. Founder/Executive Director Cassandra Pinkney and Chairman of the Board Davene M. White delivered remarks alongside other important figures to Eagle Academy's history. Students and teachers from all grade levels were present to experience this exciting event. It had been a long time coming, and the facility will be inhabited for the 2012-2013 school year. The second campus at 1017 New Jersey Avenue will continue to host Eagle Academy students under the leadership of a new principal. The new facilities will consist of a three-floor main building, a large multi-purpose room, a recreation complex offering a gymnasium and indoor pool, and a community health center to be administered by a local hospital. By thoughtfully and strategically integrating education in a mixed-use development, Eagle Academy is providing students with an enriching learning environment in which they can thrive inside and outside the classroom. Students, teachers, and the community flourish when worlds separated in the past come together.

NCLB FUNDING FOR PREK-3 AND PREK-4 IN DC

Eagle Academy was instrumental in obtaining changes to the DC law that defines elementary school now to include PreK education thus making it legally eligible to receive funds under Title I, Part A of the Elementary and Secondary Education Act (No Child Left Behind - NCLB). Starting with the 2012-2013 school year, the DC Office of State Superintendent of Education has said that it will again include PreK students in the formula for allocating Title I, Part A funds.

CHINESE DELEGATION AND EAGLE'S SCIENCE CURRICULUM

In 2011, a delegation of Chinese research technologists and scientists from the research and development department of one of China's leading education and technology conglomerates visited Eagle Academy to observe the successful implementation of the Zula's Inquiry-Based, Hands-On Science Curriculum currently

being used by our PreK-4 through Grade 3 students. The delegation spent the day at Eagle Academy meeting with educators, reviewing curriculum materials, observing classroom activities and interacting with students.

THE 8TH ANNUAL SCIENCE FAIR

The purpose of the annual science fair at Eagle Academy is to offer students the opportunity to deepen their understanding of scientific inquiry and exploration processes while building a positive disposition toward science projects. Eagle Academy's young scientific investigators were challenged by the 2011 theme, "Transforming Trash Into Treasure." In keeping with the school's commitment to going green, students' projects focused on recycling and reusing materials in their environment. Engineers from the Washington Navy Yard judged the science projects and selected the winners.

THE BEFORE AND AFTER CARE 4TH ANNUAL HOLIDAY PERFORMANCE

The 4th Annual Holiday Extravaganza premiered at Howard University's Cramton Auditorium for an audience of 1500 parents and friends. The program included performances from the various Before and After Care Program Clubs such as Salsa/Spanish, Boys' Hip Hop, Dance, Chant Team, Pom-Pom, Steppers, Creative Arts, Zula Science, Daisies, Musical Theatre, and our newest club, Ballroom Dance. Participating in the clubs and performances teaches students stage presence, balance, teamwork, accountability, appreciation for the arts, and confidence.

THE 3RD ANNUAL FASHION SHOW

Back by popular demand, faculty and staff volunteers came together to make the 3rd Annual Fashion Show another huge success. Approximately 450 guests in attendance agreed that the event surpassed everyone's expectations. The purpose of the annual fashion show is to offer students the opportunity to gain self-confidence by being on stage in front of a large audience.

GOING GREEN AND EARTH DAY CELEBRATION

Last year, DC Council Member Mary Cheh visited Eagle Academy to celebrate Earth Day and the school's efforts in "Going Green." The "Planting Ahead: The Eagle Center" event featured students from each grade level planting trees which at a later date will be transferred and re-planted at our new facilities in Ward 8. Eagle Academy is a green school that is 100% wind powered, uses 100% green cleaning products, provides natural and locally-sourced meals, and runs a recycling program. Eagle Academy teaches and inspires students, faculty and staff the importance of a green environment and lifestyle.

PARENT'S NIGHT OUT

Eagle Academy provided a Friday night respite for parents as their children attended a Campout at school. The children enjoyed Storybook Alive, a Moon Bounce, Smoothie Time and many other fun activities. Parents were most pleased with the opportunity to have their children participate.

MEMBER OF THE ACHIEVEMENT NETWORK

In 2011, Eagle Academy joined The Achievement Network, a national organization designed to provide schools with effective data-driven strategies to identify and close gaps in student learning and embed those strategies into the school's everyday routines. Founded in 2005 as Massachusetts Public School Performance to serve seven schools, The Achievement Network (ANet) provides tools and support for urban, low-income schools to close the achievement gap and raise student achievement. In 2009-2010, ANet is serving 85 schools in five networks, nearly 2,300 teachers and over 18,000 students. ANet schools have consistently outperformed their peers.

LOWE'S TOOLS FOR EDUCATION GRANT

Lowe's Charitable and Educational Foundation selected Eagle Academy to receive a grant for the implementation of "Greenhouses in the Urban Classroom" project. As part of their science curriculum, Eagle Academy students learn about the various parts of a plant, what they need to live and grow, and their relationship to clean air for humans. Students used the indoor greenhouses to see first hand how plants grow. In addition, indoor plants do more than just brighten up a room with color and living energy. Along with being pleasing to the eye, they bring real health benefits to your body. Plants can remove a variety of toxic air emissions including ammonia, formaldehyde and carbon monoxide.

ASSOCIATION OF AMERICAN MEDICAL COLLEGES GRANT

The Association of American Medical Colleges awarded a grant to Eagle Academy for the establishment of the "Young First Aiders" program. The program is preparing Eagle Academy's students for emergency medical situations they may encounter when they are not at school. Students are acquiring the skills needed to identify and handle an emergency situation. The program promotes a healthy lifestyle and teaches children injury-prevention activities. Topics in the program include first aid, personal safety, and fire prevention and response.

GENERAL MILLS FOUNDATION/UNITED WAY GRANT

General Mills Foundation and United Way of the National Capital Area, in partnership with the DC Office of State Superintendent of Education, selected Eagle Academy to receive a grant under the School Physical Fitness and Nutrition Education Program. Eagle is strengthening and scaling up its approach to fitness and nutrition by (1) implementing a curriculum that focuses on fitness and nutrition for all our students to learn what it means to live a healthy life; (2) working with our partner, Revolution Foods, to conduct nutrition workshops for parents and nutritional lessons and food tasting sessions for students; and (3) bringing our partner, SE Tennis and Learning Center, to the school to teach our students how to play tennis as well as to develop an age-appropriate fitness program to get the students ready for tennis.

NEIGHBORHOOD INVESTMENT FUND GRANT

The DC Office of the Deputy Mayor for Planning and Economic Development awarded Eagle Academy a Neighborhood Investment Fund Predevelopment Grant to support the predevelopment and project financing activity for the construction and rehabilitation of The Eagle Center, Eagle Academy's new facilities in Ward 8. The project is about economic development and neighborhood revitalization in Congress Heights, one of 12 DC areas that have been targeted under this program.

SPECIAL EDUCATION SENSORY ROOM

Eagle Academy PCS is one of few public schools in the country to have a dedicated Sensory Room. Eagle Academy funded and built the Sensory Room designed to provide important stimulation for special-needs students with sensory issues. It allows the school occupational therapists to incorporate sensory integration treatment into their related services. The suspended equipment allows for intensive "vestibular input" in the form of spinning, swing, jumping and other forms of aggressive movement. Use of the equipment with proper treatment by trained therapists allows students to become more regulated in the classroom and/or school environment. They seek out less movement and are able to remain seated longer, their moods can become more stable, and their sensitivities can become less uncomfortable. Other significant benefits such as an increase in spontaneous language and overall coordination are known to be a result of intensive vestibular input provided by sensory integration equipment.

SPECIAL EDUCATION DEPARTMENT

Eagle Academy's Special Education Department includes: (1) Diagnostic and prescriptive Evaluation; (2) Individualized Education Programs; (3) Early Childhood Curricula Related Services, which include Occupational Therapy, Physical Therapy, Speech Language Therapy and Behavior Support Counseling (individual and group therapy); and (4) Mental Health Services. For the 2010-2011 school year, Eagle had 2 full inclusion classrooms consisting of general education, special education, occupational therapy, physical therapy, speech language therapy and counseling services throughout the school day. All students benefited from these services. Our special learners were very successful and experienced several benefits, including, growth in social cognition, improvements in self-concept, development of personal principles, warm and caring friendships, and academic gains

SUSAN G. KOMEN WALK FOR BREAST CANCER

Eagle Academy's teachers, staff and parents continued to participate in the annual Susan G. Komen Walk for Breast Cancer at the National Mall. The school has raised over 1,000 by selling Susan G. Komen pins, bumper stickers, t-shirt, wrist bands, and pink lemonade. The students drew pictures for breast cancer patients. Eagle Academy also conducted a breast cancer awareness program for our parents through Howard University Hospital.

FOSTER GRANDPARENTS

Through the partnership with United Planning Organization, Eagle Academy benefits greatly from the foster grandparent program. The volunteers are assigned 2 -3 children to work with individually. Specific goals of reading, vocabulary, writing, speech, social interactions and math are assigned for each student and the grandparents help in achieving these goals.

PARENT LETTERS AND APPRECIATION OF STAFF

Eagle Academy continues to receive tremendous praise from parents regarding the dedication and skill of the instructional staff. Parents also recognized the well-developed After Care program that engages children in popular activities such as Salsa dancing, construction/building, use of technology and other areas of interest for students. By offering a comprehensive and meaningful After Care program, Eagle Academy continues to encourage parent participation in other school activities.

APPENDIX A: DATA COLLECTION TEMPLATE

LEA ANNUAL REPORT

2011-2012 SCHOOL YEAR

Data Collection Template

The 2011-12 school year annual report collects campus-level data in the following three areas: Name and Contact Information, Verified Data Elements, and Unverified Data Elements. Please fill out these three sections for each campus served by the LEA. The data collection template is designed for only one campus. For LEAs with multiple campuses, please complete this template for each school campus it operates and submit to Timothy Harwood at tharwood@dcpcsb.org by August 24. Additionally, include this template for each school campus in the final annual report submission, due September 20.

* Data provided by PCSB and verified by LEAs

^ Data provided by LEAs

Section 1

Name and Contact Information ^

LEA name:	EAGLE ACADEMY PCS	
Campus name:	Eagle Academy at New Jersey	
Address 1	1017 New Jersey Avenue SE, Washington, DC 20003	
Address 2		
Phone:	(202)459-6825	
Fax:	(202)479-6796	
Website:	https://www.eagleacademypcs.org/	

Section 2

Verified Data Elements

Use data validated during PMF AYP validation window, attendance/re-enrollment validation window, and discipline data validation window.

Eagle Academy at New Jersey

School Program Data ^

Ages served	
Enrollment by grade level	
(Please place a check mark next to the grades served by the campus)	□ PK-3; □ PK-4; □ PK; □ KG; ⊠ 01; ⊠ 02; ⊠ 03; □ 04; □ 05; □ 06; □ 07; □ 08; □ 09; □ 10; □ 11; □ 12; ⊠ Ungraded; □ AO/PG

Date: <u>06/08/2012.</u>
of instructional days: # 180

Student Demographic Data ^			
Demographics (%)	Race/ethnicity:		
	African American 98_%		
	Hispanic/Latino%		
	Caucasian 1.25 %		
	Asian/Pacific Islander%		
	Other race <u>0.75</u> %		
	Gender:		
<u> </u>	Male <u>52</u> % Female <u>48</u> %		
Limited or Non-English Proficient	0 %		
Free or Reduced-Price Lunch	<u>61</u> %		
Special Education	<u>14</u> %		
# of students with 504 plan*	☑ 0 students		
(Select from one of the three categories)	☐ Less than 10 students		
	☐ More than 10 students; (specify # students)		
# of students pregnant and/or parents (mothers only)*	☑ 0 students		
(Select from one of the three categories)	☐ Less than 10 students		
	☐ More than 10 students; (specify # students)		
# of students homeless defined by McKinney-Vento Act*	⊠ 0 students		
(Select from one of the three categories)	☐ Less than 10 students		
	☐ More than 10 students; (specify # students)		
# of students incarcerated*	⊠ 0 students		
(Select from one of the three categories)	☐ Less than 10 students		
	☐ More than 10 students; (specify # students)		

^{*}Applies to any student enrolled during SY2011-12 who have been and/or currently fall in the respective category (this is not limited to the current school year).

Elementary/Middle School PMF Metrics* (Leave section(s) blank if not applicable to campus or data is not available by time of submission)

Percent proficient and advanced, whole school population	Math: <u>27</u> %
	Reading: <u>43</u> %
Percent advanced, whole school population	Math:%
	Reading:%
Percent proficient and advanced, for grade 3 and grade 8	Grade 3 Reading: 43% Grade 8 Math:%
Median Growth Percentile, whole school population	Math:
	Reading:

High School PMF Metrics* (Leave section(s) blank if not applicable to campus or data is not available by time of submission)

2012 Graduation rate	%
PSAT performance, 11 th grade	%
SAT performance, 12 th grade	%
College acceptance rate	%
Percent proficient and advanced, whole school population	Math:% Reading:%
Percent advanced, whole school population	Math:% Reading:%
AP/IB – number passing exam scores per 100 students (Grade 12)	# of passing exams per 100 students
Median Growth Percentile, whole school population	Math: Reading:

Attendance Data* (Leave section(s) blank if not applicable to campus)

Average Daily Attendance, whole school (Use validated ADA percentage in column C from the discipline verification spreadsheet)	96.3%	
In-seat Attendance Rate, whole school (Use validated ADA percentage in column F from the discipline verification spreadsheet)	86.2%	
Chronically Absent Rate, whole school (Use validated ADA percentage in column G from the discipline verification spreadsheet)	26.3%	

Note: The discipline verification spreadsheet was sent to each LEA executive director on August 6th.

Accountability Plan Results ^ (Leave section(s) blank if not applicable to campus)

Targets	Results	Target Met
50% K-2 Demonstrate Proficiency in STAR Literacy	79.9%	Υ
60% K-2 Score Proficiency in DIBELS	70.2%	Υ
Attendance rate for K-2	92.9%	Y
80% Parents Report Satisfied or Highly Satisfied	95.6%	Υ
65% 1 st & 2 nd Average or Above Average on SSIS	81.0%	Υ
Design the second secon		

Discipline Data *

Number of Unique Students with Discipline Records, whole school population (Use validated ADA percentage in column J from the discipline verification spreadsheet)	6	
Incident : Student Ratio, whole school population (Use validated ADA percentage in column L from the discipline verification spreadsheet)	1.33.	
Percent of Instructional Days Lost, whole school population (Use validated ADA percentage in column M from the discipline verification spreadsheet)	0.04 %	

Note: The discipline verification spreadsheet was sent to each LEA executive director on August 6th.

Section 3

Unverified Data Elements

School Characteristics ^ (Leave section(s) blank if not applicable to campus)

Average # students per	class,	by grade	level	and wh	ole
school					

PK-3	#
PK-4	#
KG	#
1	# <u>15</u>
2	# <u>22</u>
3	# 20
4	#
5	#
6	#
7	#
8	#
9	#
10	#
11	#
12	#
Ungraded	#_6
AO/PG	#
Whole school	#_16

Student : Teacher Ratio, average by grade level and whole	Student : Teacher Ratio	
chool	PK-3	
	PK-4	
	KG	
	1	15:1.
	2	22:1.
	3	20:1.
	4	
	5	
	6	
	7	
	8	
	9	
	10	
	11	
	12	
the same of the sa	Ungraded	6:1.
	AO/PG	
	Whole school	<u>16: 1.</u>

Staff Characteristics ^

Teacher Years of service, number and percentage for Teachers and Teacher Aides.		Number	Percentage
(Years of service = total years of teaching experience)	0 to 3 years	#_4	50%
	4 to 7 years	#_1	12.5%
	8 or more years	#_3	<u>37.5</u> %
Teacher Attrition, number and percentage for Teachers and Teacher Aides	Ву	years of service:	
	والمستحدث والمستعدد	Number	Percentage
	0 to 3 years	#_4	50%
	4 to 7 years	#_1	12.5%
	8 or more years	#_3	37.5%

Salary	Teachers
	Average \$ 49,000.00 .
	Range Min: \$ 42,000.00 Max: \$ 56,000.00
	Teacher aides
	Average \$ 37,000.00 .
	Range Min: \$30,000.00 , Max: \$44,000.00
	Support Staff
	Average \$ 55,917.63 .
	Range Min: \$ 37,000.00 Max: \$ 81,030.04
	School administration
	Average \$ 101,977.51.
	Range Min: \$ 51,500.00 Max: \$ 150,000.00
	Central Office
	Average \$ 49,176.16.
	Range Min: \$ 30,001.00 Max: \$ 83,100.00
HQT Count	
	Number of teachers #_8

Facilities ^

Square footage			
	Entire for building		#_10000
	Entire for total classroom spa	ice	# <u>8000</u>
Room inventory	Number of room	ns by subjec	t:
	Math	#	
	Science	#	
	Social Studies	#	
	English/Language Arts	#	
	Art/Music/PE/Other	#	
	Library	#	
	Number of rooms	by grade le	vel:
	PK-3:	#	
	PK-4:	#	
	KG:	#	
	1	#_3_	
	2	#_3_	
	3	#_2_	
	4	#	
	5	#	
	6	#	
	7	#	
	8	#	
	9	#	
	10	#	
	11	#	
	12	#	
	Ungraded:	#_1_	
	AO/PG:	#	
Room to students and teacher ratio, average for whole			
school	Student to Classroom ratio	160:9	
	Teacher to Classroom ratio	9:9	

APPENDIX B: FORMULAS

The following formulas detail the methodology in calculations made by PCSB/OSSE for the data supplied to schools* and the methodology for calculations prepared by schools^.

^Attrition Rate (teachers) — percentage of teachers (see Appendix B for definition) who left the school (voluntary or involuntarily) during the 2011-2012 school year

 $\frac{total\ teachers\ who\ retired/resigned/were\ out-placed\ between\ October\ 5,2011\ and\ the\ first\ day\ of\ school\ 2012}{(total\ teachers\ employed\ as\ of\ October\ 5,2011)}\times 100$

*Average Daily Attendance – ratio for the entire population, written as a percentage, of days present (inclusive of excused absences) to days enrolled

 $\frac{(total\ days\ present+total\ excused\ absences)}{total\ days\ enrolled}\times 100$

*Chronically Absent Rate – ratio, written as a percentage, of the number of students who have been enrolled within a school for at least 20 days with at least 20 absences (excused and/or unexcused, not counting suspension days)

 $\frac{(total\ kids\ with\ at\ least\ 20\ absences\ who\ have\ been\ enrolled\ for\ at\ least\ 20\ days)}{(total\ students\ enrolled\ as\ of\ October\ 2011\ audit)}\times 100$

*Graduation Rate (2012) – ratio of the number of students who graduate within four years to the total number of students who compose the adjusted cohort

 $\frac{(\text{total students graduating in June/August 2012 with a standard diploma)}}{(\text{total first time 9th grade students from Fall 2008} + transfers in and out + emigrants + deceased students)} \times 100$

*Incident: Student Ratio – ratio of exclusionary discipline incidents (out-of-school suspensions and proposed expulsions) to number of students with a discipline log for the 2011-2012 school year

(total exclusionary incidents: OSS and proposed expulsion): (total students experiencing exclusionary discipline incidents)

*In-seat Attendance – ratio for the entire population, written as a percentage, of days present – in seat – to days enrolled

 $\frac{(total\ days\ present)}{total\ days\ enrolled} \times 100$

*Instructional Days Lost – percentage of instructional days lost due to exclusionary discipline events (i.e. out of school suspension or proposed expulsion)

(sum of suspension days from exclusionary discipline events)

(sum of enrollment days for all students enrolled as of October 2011 audit) × 100
*Ninth Grade On-track Rate – percentage of 9th grade students who have earned enough credits to be ontrack for graduation within four years (based on a sampling of transcripts)

 $\frac{(total\ 9th\ grade\ students\ on\ track\ as\ of\ first\ day\ of\ school\ 2012-2013)}{(total\ 9th\ grade\ students\ enrolled\ as\ of\ last\ day\ of\ school\ 2011-2012)}\times 100$

^Student : Teacher Ratio – ratio of the number of students as of the October 2011 audit to the number of teachers (*see Appendix B for definitions*) employed as of October 5, 2011

(total students as of October 2011 audit): (total teachers as of October 5, 2011)

* Data provided by PCSB and verified by LEAs

^ Data provided by LEAs

The following definitions were created by PCSB, in concert with OSSE, to provide standardization in reporting.

Central Office Administrator – any adult who is employed by the LEA to oversee central office administrative tasks

Classroom – any room at a campus location whose primary purpose is for the instruction of students

School Administrator – any adult who is employed at the school level to oversee specific campus operations

School Support Staff – any adult who is responsible for the instruction of students less than 50% of the time and/or serve other roles within an LEA, including, but not limited to, school counselor, school social worker, instructional support teachers, etc.

Support Staff – any adult employed by an LEA other than a teacher or administrator

Teacher – any adult responsible for the instruction of students at least 50% of the time, including, but not limited to, lead teachers, teacher residents, special education teachers, and teacher fellows

Teacher's Aide – any adult, excluding those outlined in the definition above, who participates in classroom instruction and management with the support of a lead teacher

APPENDIX D: NOTES FOR MULTI-CAMPUS LEAS

Submission:

- Submission of the Annual Report to AOIS may occur in the Central Office account if all campuses are represented in the file, OR
- Separate Annual Reports for each campus may be uploaded to AOIS

Data Collection:

- The Online Data Collection Tool must be completed for each campus and for the Central Office, meaning schools will need to complete the survey each time
- Updates to the School Contact List should be representative of LEA-level and school-level staff

Presentation:

Presentation of the Annual Report information (board/staff listing; narrative) should be by campus

APPENDIX A: DATA COLLECTION TEMPLATE

LEA ANNUAL REPORT

2011-2012 SCHOOL YEAR

Data Collection Template

The 2011-12 school year annual report collects campus-level data in the following three areas: Name and Contact Information, Verified Data Elements, and Unverified Data Elements. Please fill out these three sections for each campus served by the LEA. The data collection template is designed for only one campus. For LEAs with multiple campuses, please complete this template for each school campus it operates and submit to Timothy Harwood at tharwood@dcpcsb.org by August 24. Additionally, include this template for each school campus in the final annual report submission, due September 20.

* Data provided by PCSB and verified by LEAs

^ Data provided by LEAs

Section 1

Name and Contact Information ^

LEA name:	EAGLE ACADEMY PCS	
Campus name:	Eagle Academy at M Street	
Address 1	770 M St SE, Washington, DC 20003	
Address 2		
Phone:	(202)544-2646	
Fax:	(202)544-0187	
Website:	https://www.eagleacademypcs.org/	

Section 2

Verified Data Elements

Use data validated during PMF AYP validation window, attendance/re-enrollment validation window, and discipline data validation window.

Eagle Academy at M Street

School Program Data ^

Ages served	3yrs-8yrs
Enrollment by grade level (Please place a check mark next to the grades served by the campus)	

Appropriate Control of the Control o
Date: <u>06/08/2012</u> .
I # of instructional days: # 180

Student Demographic Data ^

Student Demographic Data ^	The state of the s
Demographics (%)	Race/ethnicity:
	African American 97%
	Hispanic/Latino 1.7%
	Caucasian 1.3%
	Asian/Pacific Islander 0%
	Other race <u>0</u> %
	Gender:
	Male <u>53</u> % Female <u>46</u> %
Limited or Non-English Proficient	<u>0</u> %
Free or Reduced-Price Lunch	61%
Special Education	<u>17</u> %
# of students with 504 plan*	□ 0 students
(Select from one of the three categories)	□ Less than 10 students
	☐ More than 10 students; (specify # students)
# of students pregnant and/or parents (mothers only)*	☑ 0 students
(Select from one of the three categories)	☐ Less than 10 students
	☐ More than 10 students; (specify # students)
# of students homeless defined by McKinney-Vento Act*	⊠ 0 students
(Select from one of the three categories)	☐ Less than 10 students
	☐ More than 10 students; (specify # students)
# of students incarcerated*	☑ 0 students
(Select from one of the three categories)	☐ Less than 10 students
	☐ More than 10 students; (specify # students)

^{*}Applies to any student enrolled during SY2011-12 who have been and/or currently fall in the respective category (this is not limited to the current school year).

Elementary/Middle School PMF Metrics* (Leave section(s) blank if not applicable to campus or data is not available by time of submission)

Percent proficient and advanced, whole school population	Math:%
	Reading:%
Percent advanced, whole school population	Math:%
	Reading:%
Percent proficient and advanced, for grade 3 and grade 8	Grade 3 Reading:% Grade 8 Math:%
Median Growth Percentile, whole school population	Math:
	Reading:

High School PMF Metrics* (Leave section(s) blank if not applicable to campus or data is not available by time of submission)

2012 Graduation rate	%
PSAT performance, 11 th grade	%
SAT performance, 12 th grade	%
College acceptance rate	%
Percent proficient and advanced, whole school population	Math:% Reading:%
Percent advanced, whole school population	Math:% Reading:%
AP/IB – number passing exam scores per 100 students (Grade 12)	# of passing exams per 100 students
Median Growth Percentile, whole school population	Math: Reading:

Attendance Data* (Leave section(s) blank if not applicable to campus)

Average Daily Attendance, whole school (Use validated ADA percentage in column C from the discipline verification spreadsheet)	97.2%
In-seat Attendance Rate, whole school (Use validated ADA percentage in column F from the discipline verification spreadsheet)	82.7%
Chronically Absent Rate, whole school (Use validated ADA percentage in column G from the discipline verification spreadsheet)	10.2%

Note: The discipline verification spreadsheet was sent to each LEA executive director on August 6th.

Accountability Plan Results ^ (Leave section(s) blank if not applicable to campus)

Targets	Results	Target Met
70% PK3 Demonstrate Mastery Core Knowledge	99.3%	Υ
70% PK4 Demonstrate Mastery Houghton-Mifflin	79.9%	Υ
50% K-2 Demonstrate Proficiency in STAR Literacy	78.6%	Υ
60% K-2 Score Proficiency in DIBELS	70.2%	Υ
Attendance rate for PK3 & PK4	94.4%	Υ
Attendance rate for K-2	92.9%	Υ
80% Parents Report Satisfied or Highly Satisfied	95.6%	Υ
65% 1 st & 2 nd Average or Above Average on SSIS	81.0%	Y

Discipline Data *

Number of Unique Students with Discipline Records, whole school population (Use validated ADA percentage in column J from the discipline verification spreadsheet)	3
Incident : Student Ratio, whole school population (Use validated ADA percentage in column L from the discipline verification spreadsheet)	1.
Percent of Instructional Days Lost, whole school population (Use validated ADA percentage in column M from the discipline verification spreadsheet)	0.01%

Note: The discipline verification spreadsheet was sent to each LEA executive director on August 6th.

Section 3

Unverified Data Elements

School Characteristics ^ (Leave section(s) blank if not applicable to campus)

Average # students per class, by grade level and whole	PK-3	#_16
school	PK-4	#_18
	KG	#_20
	1	#_20
	2	#
	3	#
	4	#
	5	#
	6	#
	7	#
	8	#
	9	#
	10	#
	11	#
	12	#
	Ungraded	#
uning uning and the Manager and the later	AO/PG	#

19

Whole school

Student : Teacher Ratio, average by grade level and whole	Student : Teacher Ratio	
school	PK-3	16:2.
	PK-4	18:2.
	KG	20:2.
	1	20:1.
	2	_ : .
	3	
	4	
	5	
	6	
	7	
	8	
	9	
	10	
	11	
	12	
	Ungraded	
	AO/PG	
	Whole school	114 :9.

Staff Characteristics ^

Teacher Years of service, number and percentage for Teachers and Teacher Aides. (Years of service = total years of teaching experience)		Number	Percentage
	0 to 3 years	# <u>12</u>	21%
	4 to 7 years	# <u>19</u>	34%
	8 or more years	# <u>25</u>	<u>45</u> %
Teacher Attrition, number and percentage for Teachers and Teacher Aides	By years of service:		
		Number	Percentage
	0 to 3 years	# <u>2</u>	0.04%
	4 to 7 years	# <u>2</u>	0.04%
	8 or more years	# <u>1</u>	0.018%

Salary	Teachers		
	Average \$47,534.53.		
	Range Min: \$28,563.00 . Max: \$56,100.00		
	Teacher aides		
	Average \$ <u>33,363.51</u> .		
	Range Min: \$30,000.00 . Max: \$46,840.00		
	Support Staff		
	Average \$_55,917.63.		
	Range Min: \$ 37,000.00 . Max: \$ 81,030.04		
	School administration		
	Average \$ 101,977.51.		
	Range Min: \$ 51,500.00 . Max: \$ 150,100.00		
	Central Office		
	Average \$ 49,176.16.		
	Range Min: \$30,000.00 . Max: \$83,000.00		
	Number of teachers #29		

Facilities ^

Square footage			
	Entire for building		#_50381
	Entire for total classroom spa	ice	#_35000
Room inventory	Number of rooms by subject:		
	Math	#	
	Science	#	
	Social Studies	#	
	English/Language Arts	#	
	Art/Music/PE/Other	#	
	Library	#	
	Number of rooms	by grade lev	vel:
	PK-3:	#_9_	
	PK-4:	#_8_	
	KG:	#_5_	
	1	#_1_	
	2	#	
	3	#	
	4	#	
	5	#	
	6	#	
	7	#	
	8	#	
	9	#	
	10	#	
	11	#	
	12	#	
	Ungraded:	#_2_	
	AO/PG:	#	
Room to students and teacher ratio, average for whole			
school	Student to Classroom ratio	450 : 24	
	Teacher to Classroom ratio	29:24	<u>.</u>

APPENDIX B: FORMULAS

The following formulas detail the methodology in calculations made by PCSB/OSSE for the data supplied to schools* and the methodology for calculations prepared by schools^.

^Attrition Rate (teachers) – percentage of teachers (*see Appendix B for definition*) who left the school (voluntary or involuntarily) during the 2011-2012 school year

 $\frac{total\ teachers\ who\ retired/resigned/were\ out\ -\ placed\ between\ October\ 5,2011\ and\ the\ first\ day\ of\ school\ 2012}{(total\ teachers\ employed\ as\ of\ October\ 5,2011)}\times 100$

*Average Daily Attendance – ratio for the entire population, written as a percentage, of days present (inclusive of excused absences) to days enrolled

 $\frac{(total\ days\ present+total\ excused\ absences)}{total\ days\ enrolled}\times 100$

*Chronically Absent Rate – ratio, written as a percentage, of the number of students who have been enrolled within a school for at least 20 days with at least 20 absences (excused and/or unexcused, not counting suspension days)

 $\frac{(total\ kids\ with\ at\ least\ 20\ absences\ who\ have\ been\ enrolled\ for\ at\ least\ 20\ days)}{(total\ students\ enrolled\ as\ of\ October\ 2011\ audit)}\times 100$

*Graduation Rate (2012) – ratio of the number of students who graduate within four years to the total number of students who compose the adjusted cohort

 $\frac{(total\ students\ graduating\ in\ June/August\ 2012\ with\ a\ standard\ diploma)}{(total\ first\ time\ 9th\ grade\ students\ from\ Fall\ 2008+transfers\ in\ and\ out\ +emigrants\ +\ deceased\ students)}\times 100$

*Incident: Student Ratio – ratio of exclusionary discipline incidents (out-of-school suspensions and proposed expulsions) to number of students with a discipline log for the 2011-2012 school year

(total exclusionary incidents: OSS and proposed expulsion): (total students experiencing exclusionary discipline incidents)

*In-seat Attendance – ratio for the entire population, written as a percentage, of days present – in seat – to days enrolled

 $\frac{(total\ days\ present)}{total\ days\ enrolled} \times 100$

*Instructional Days Lost – percentage of instructional days lost due to exclusionary discipline events (i.e. out of school suspension or proposed expulsion)

 $\frac{\text{(sum of suspension days from exclusionary discipline events)}}{\text{(sum of enrollment days for all students enrolled as of October 2011 audit)}} \times 100$

*Ninth Grade On-track Rate – percentage of 9th grade students who have earned enough credits to be on-track for graduation within four years (based on a sampling of transcripts)

 $\frac{(total~9th~grade~students~on~track~as~of~first~day~of~school~2012-2013)}{(total~9th~grade~students~enrolled~as~of~last~day~of~school~2011-2012)}\times 100$

^Student : Teacher Ratio – ratio of the number of students as of the October 2011 audit to the number of teachers (*see Appendix B for definitions*) employed as of October 5, 2011

(total students as of October 2011 audit): (total teachers as of October 5, 2011)

* Data provided by PCSB and verified by LEAs

^ Data provided by LEAs

The following definitions were created by PCSB, in concert with OSSE, to provide standardization in reporting.

Central Office Administrator – any adult who is employed by the LEA to oversee central office administrative tasks

Classroom – any room at a campus location whose primary purpose is for the instruction of students

School Administrator – any adult who is employed at the school level to oversee specific campus operations

School Support Staff – any adult who is responsible for the instruction of students less than 50% of the time and/or serve other roles within an LEA, including, but not limited to, school counselor, school social worker, instructional support teachers, etc.

Support Staff - any adult employed by an LEA other than a teacher or administrator

Teacher – any adult responsible for the instruction of students at least 50% of the time, including, but not limited to, lead teachers, teacher residents, special education teachers, and teacher fellows

Teacher's Aide – any adult, excluding those outlined in the definition above, who participates in classroom instruction and management with the support of a lead teacher

APPENDIX D: NOTES FOR MULTI-CAMPUS LEAS

Submission:

- Submission of the Annual Report to AOIS may occur in the Central Office account if all campuses are represented in the file, OR
- Separate Annual Reports for each campus may be uploaded to AOIS

Data Collection:

- The Online Data Collection Tool must be completed for each campus and for the Central Office, meaning schools will need to complete the survey each time
- Updates to the School Contact List should be representative of LEA-level and school-level staff

Presentation:

Presentation of the Annual Report information (board/staff listing; narrative) should be by campus

Eagle Academy Public Charter School Balance Sheet (unaudited)

10,570,862.59

ASSETS	(unaudited) As of June 30, 2012
Current Assets	
Cash	941,547,09
Accounts Receivable	804,734.56
Other Current Assets	188,810.03
Total Current Assets	1,935,091.68
Fixed Assets	
Fixed Assets	9,035,820.47
Accumulated Depreciation	(503,082,38)
Total Fixed Assets	8,532,738.09
Other Assets	103,032.82
TOTAL ASSETS	10,570,862.59
LIABILITIES & NET ASSETS Liabilities Current Liabilities	
Accounts Payable	2,914,592.87
Other Current Liabilities	
Accrued Expenses	6,687.59
Retainage Payable	. 412,402.00
Accrued Vacation	38,117.10
Accrued Payroll	402,049.47
Deferred Revenue	99,042.55
Other Current Liabilities	51.80
Total Other Current Liabilities	958,350.51
Total Current Liabilities	3,872,943.38
Long Term Liabilities	2,959,386.69
Total Liabilities	6,832,330.07
Net Assets	
Net Assets	2,363,612.16
Net Income	1,374,920.36
Total Net Assets	3,738,532.52

NET ASSETS

Eagle Academy Public Charter School Statement of Revenue and Expenses (unaudited) For the Period Ending June 30, 2012

For the Peri	iod Ending June 30
Revenue	
Medicaid	18.032.58
Per Pupil Funding	10,168,072.49
Federal Entitlements	329,892.87
Federal Grants	913,754.80
Other Government Funding/Grants	550,094.95
Non-federal Grants	20,500.00
Other Income	715,502.61
Total Revenue	12,715,850.30
Expense	
PERSONNEL EXPENSES	
Payroli Expenses	5,987,113.72
Employee Benefits	1,201,691.28
Total PERSONNEL EXPENSES	7,188,805.00
DIRECT STUDENT COSTS	
Contracted Staff & Consultants	57,303.68
Classroom Furnishings/Equipment	35,032.72
Computers and Materials	174,218.44
Contracted Student Services	229,618.11
Library & Media Center Materials	6,455.28
Miscellaneous Student Costs	81,669.55
Student Assessment Materials	22,034.78
Summer School Expenses	17,737.89
Student Supplies & Materials	112,174.02
Parent/Staff Program	9,334.82
Textbooks/Curriculum	47,541.52
Total DIRECT STUDENT COSTS	793,120.81
OFFICE EXPENSES	
Copying & Printing	3,065.66
Equipment Rental/Maintenance	51,267.13
Marketing/Advertising	123,614.86
Miscellaneous	10.891.70
Office Furnishings/Equipment	8,849.00
Postage & Shipping	2,936.05
Professional Services	402,369.76
Supplies & materials	69,814.98
Telephone	51,566.25
Total OFFICE EXPENSES	724,375.39
OCCUPANCY EXPENSES	
Contracted Building Services	13,550.86
Equipment Rental & Maintenance	11,534.22
Janitorial supplies	57,746.83
Maintenance & Repairs	25,215.02

Eagle Academy Public Charter School Statement of Revenue and Expenses (unaudited)

	anaaanaa
Miscellaneous- OccupancyFor the Pe	riod EndIn ฐ์.3 นิทิศ ี 80, 2012
Operating Expenses	527,864.22
Rent	987,887.73
Utilities	25,853.79
Rent	1,655,042.45
GENERAL EXPENSES	
Staff Development	193,634.63
Administrative Fees	98,999.47
Food Service	244,994.14
Insurance	83,726.40
Miscellaneous General Svcs	17,125.34
Travel	161,465.77
Depreciation Expense	179,640.54
Total GENERAL EXPENSES	979,586.29
Total Expense	11,340,929.94
Change Net Assets	1,374,920.36

	cademy PCS 2011-2012	Personal Control of the Control of t			
			Column A	Column C	Column D
			501(c)3 School	Total Revenues by Funding	Percent of Total Public
REVENU	IEC		Applicant	Source	Funding
REVENO	Per Pupil Charter Payments		\$6,680,425	\$6,680,425	
	Per Pupil Facilities Allowance		\$1,708,000	\$1,708,000	
	Supplemental Facility Allowance	\$200	\$122,000	\$122,000	
	93 Special Education	7200	\$1,697,135	\$1,697,135	
	200 Summer School		\$304,130	\$304,130	
	304 Federal Entitlements NCLB		\$364,800	\$364,800	
B/L	Other Government Funding/Grants		\$105,000	\$105,000	
0, 0	Total Public Funding		\$10,981,490		
	Headstart		\$395,000	\$395,000	
	300 Summer Camp		\$375,000	\$375,000	
	Paid Lunch		\$29,250	\$29,250	
	Property Tax Rebate		\$232,000	\$232,000	
	NJ Ave Property Tax Rebate		\$160,991	\$160,991	
	300 Other Income (aftercare)		\$337,500	\$337,500	
	Total Non-Public Funding	7	\$1,529,741	\$1,529,741	
	City BUILD Grant	•	\$998,800	\$998,800	
	TOTAL REVENUES		\$13,510,030	\$13,510,030	
EXPENSI	FS				
DATE STREET, S	nel Salaries and Benefits				
	Administrative Salaries				
	Administrative Salaries		829,000	829,000	0.0754906
	Clerical Salaries		230,413	230,413	0.02098194
	Admin Part-Time Support		56,160	56,160	0.0051140
	Instructional Staff			17.056.756 175	
	Teachers Salaries		2,695,768	2,695,768	0.24548290
	30 Teacher Aides Salaries		973,645	973,645	0.08866238
	Other Education Professionals Salaries		525,362	525,362	0.0478406
	Support Services		323,332	525,642	
	Security		51500	42000	0.003824618
	9 Custodial Salaries		260,324	260,324	0.023705709
	Before/Aftercare/Summer School/Camp		210,434	210,434	0.0191626
	Emplyee Incentives		50,000	50,000	0.004553110
	23% Employee Benefits		1,315,236	1,315,236	0.119768484
	Subtotal: Personnel Cost	s	\$7,197,842	\$7,188,342	0.532777638
Direct Si	tudent Costs				
	100 Textbooks/Curriculum		61,000	61,000	0.005554802
	200 Student Supplies and Materials		122,000	122,000	
	Library and Media Center Materials		15,000		0.001365935
	50 Computers and Materials		30,500		0.002777403
	IT Support		22,000		0.002003373
	Other Instructional Equipment		32,000		0.002913994
	3500 Classroom Furnishings and Supplies		21,000		0.001912309
	75 Student Assessment Materials		45,750	45,750	
	6500 Contracted Student Services		604,500		0.055047177
	Summer School Expenses		26,000		0.002367621
			20,000		
	150 Miscellaneous Student Costs **		91,500	91 500	0.008332203

Subtotal: Direct Student Costs		\$1,087,250	\$1,087,250	0.099007516
Occupancy Expenses				
Lease		948,130	948,130	0.086338958
11 Operations including utilities		553,531	553,531	0.050405821
Building Maintenance and Repairs		12,000	12,000	0.001092748
1000 Janitorial Supplies		16,000	16,000	0.001456997
500 Equipment Rental and Maintenance		9,000	9,000	0.000819561
NJ Avenue Lease		154,242	154,242	0.014045636
NJ Ave Operating Expenses		39,160	39,160	0.003566001
NJ Avenue RE Tax		160,991	160,991	0.014660178
Facility Professional Services		175,000	175,000	0.015935907
Modular at NJ Avenue		35,000		
Misc Expenses		25,000	25,000	0.002276558
Contracted Building Services		8,343	8,343	0.000759733
Subtotal: Occupance	1,102,372	\$2,136,397	\$2,101,397	0.191358098
Office Expenses				
30 Office Supplies and Materials		18,300	18,300	0.001666441
Office Furnishings and Equipment		9,000	9,000	0.000819561
Office Equipment Rental and Maintenance		40,848	40,848	0.003719714
1500 Telephone/Telecommunications		18,000	18,000	0.001639122
Professional Services		200,000	200,000	0.018212466
30 Printing and Copying		18,300	18,300	0.001666441
15 Postage and Shipping		9,150	9,150	0.00083322
HR Contract		84,000	84,000	0.017290249
Misc Expenses		5,000	5,000	0.001029181
Marketing		60,000	60,000	0.00546374
Subtotal: Office Expenses		\$462,598	\$462,598	0.042125251
General Expenses				
Insurance		28,728	28,728	0.002616039
Disability		36,000		
4.71 Food Service	442551.6	341,324	341,324	0.031081783
0.76 Before/After Care snacks		21,660	21,660	0.00197241
Administration Fee (to PCSB)		82,361	54,907	0.005
Travel		86,000	86,000	0.00783136
Depreciation		22,124	22,124	0.002014663
Staff Development Costs		79,000	79,000	0.007193924
Travel	15,000			
Conferences	4,000			
Consultants	60,000			
Other General Expense		5,000	5,000	0.000455312
Subtotal: General Expenses		\$702,197	\$638,744	0.058165491
		\$11,586,284	\$11,478,331	1.045243505
TOTAL EXPENSES		411,000,10	,,,	

Capital Budget

Land Loan Construction Loan Land Construction

March 1-June 30

Bank Fees

ASSUMPTION	ONS				
	Student Enro	ollment		610	
	Facility Size (square footage)		62,321	
	Average Teac	cher Salary		52,345	
	Student/Tea	cher Ratio		11.84	
	Other Major	Assumptions		See Notes	
NOTES:	Students		Statistical Analyst	1	52000
	Pre-S	120	Classroom	40	\$1,916,667
	Pre-K	170	Spec Ed	3	\$171,360
	K	150	Resource Tchr	3	\$156,060
	Grade 1-3	170 Librarian	Librarian	2	\$80,151
			Sp/Lang Ther	1	\$81,030
	Total	610	Reading Specialist	2	\$114,000
			Safety Net Teacher	1	\$45,000
			School Psychologist	1	\$79,500
M St Renta	l		total	51.50	\$2,695,768
503	321			average	\$52,345
;	\$18 \$929,54	10			
			Other Professional		
NJ Avenue	Rental		Parent Coordinator	\$52,000	
1543	242		Head Start Coordinator	\$48,000	
			Business Manager	\$80,500	
Pre-S			IT Manager	\$73,000	
Pre-K3		6	IT Tech	\$33,280	
Pre-K4		8	Activities Coor	\$62,782	
K		7	Inspire Fellow	\$42,000	

GRANTS AWARDED TO EAGLE ACADEMY PCS SY 2011 – 2012

Name of Grant	Amount	Award Period	Contact Person
Association of American Medical Colleges	\$4,500.00	8/2011 — 12/31/2011	Leslye Fulwider lfulwider@aamc.org (202) 828-0646
General Mills Foundation and United Way of the National Capital Area in partnership with OSSE – School Physical Fitness and Nutrition Education Grant Year 1	\$16,000.00	8/15/2011 – 4/13/2012	Euniesha Davis edavis@uwnca.org (202) 507-1032
Office of the Deputy Mayor for Planning and Economic Development Neighborhood Investment Fund	\$49,642.86	8/22/2011 – 8/21/2012	LaToyia.Hampton@dc.g ov (202) 724-8111

EAGLE ACADEMY PUBLIC CHARTER SCHOOL STAFF DIRECTORY 2011-2012SY



Roo	n Assignment	Teacher	Grade Level	Highly Qualified
	3	Carla Nichols	PK3	N/A
	4	Maryam Saleem	PK3	Y
	17	Mary Johnson	PK3	N/A
	7	Fonda White Smith	PK3	N/A
	2	Nikki Harris Lead Teacher	PK3	N/A
	1	Alyson Porter	PK3	Υ
	5	Lola Brown	PK3	Y
	6	Eva Thompson	PK3	N/A
	8	Jacqueline Armorer	PK3	Υ
	29	Sharmel Porter Lead Teacher	PK4	Y 2 2 2
	28	Tiajuana Stickland	PK4	Y
	19	Francine Milton	PK4	Y
	15	Mimi Poku	PK4	Υ
	27	Avril Crooks	PK4	Υ
	26	Wanda Holden	PK4	N/A
	31	Mariana Newsome	PK4	Υ
•	30	Leah Pearson	PK4	N/A
	38	Jill Howell Lead Teacher	. K	· Y
	35	Kimberly Hardy	K	Υ
	33	Aisha Anglin	K	Y
10	37	Kimberly Rose		Υ
	36	Danette Dicks	K K 1 2 2 2 2 2 2 2 2 2 2 2 2 2 2 2 2 2	Υ
	16	Hamwattie Singh	K	Υ
	5(NJ)	Genene Pointer	1st	Y
	IC (NJ)	Sabrina O'Gilvie	1st	Υ
	18(NJ)	Adora Hicks	1st	Ϋ́
	16(NJ) IA (NJ)	Alise Grady Lead Teacher	1st	Y

EAGLE ACADEMY PUBLIC CHARTER SCHOOL STAFF DIRECTORY 2011-2012SY



Room Assignment	Teacher	Grade Level	Highly Qualified
2É	Tina Osborne (loop)	2nd	Υ
2F	Anthony Hagler Lead Teacher	2nd	Υ
1 E	Kerisha Dick	2nd	Y
2C	Tina Jean Pierre	3rd	Y
2D	Amy Zapatka Lead Teacher	3rd	Υ
8 18	Adelia Griggs Lead Teacher Terena Swales-Thompkins	SPED SPED	Y Y
·	Daryl Johnson	SPED	Υ
	Marcia Grant	SPED	Υ
•	Miya Jackson	SPED	Y
21	Melody Milford	Speech	N/A
21	Donna Rashad	Speech	N/A
Sport Nest	Eric Valentine	PE Instructor	· N/A
Sport Nest	Chemark White	PE Instructor	N/A
12	Sonya Thomas	Art	Y
Library	Faith Williams	Librarian	Υ
3A	Karen Ezell	Librarian	Υ

Key:

Y – Highly Qualified

N/A - HQ Not required

Note: Only core subject teachers in grade K and above are required to be HQ. PK3 and PK4 teachers are not required to be HQ.



Starting Early, Soaring High...

PARENT INVOLVEMENT MEETINGS/ACTIVITIES SY 2011 – 2012

8/25 & 26/11	Parent Orientation – 500 Participants
9/29/11	Back to School Night – 200 Participants
10/12/11	Pride Assembly – 50 Participants
10/14/11	PTO Skate Night – 200 Participants
10/19/11	Grandparents Day – 100 Participants
11/3/11	Back on My Feet Walk for the Homeless - Grade K-3
11/4/11	Parents / Family and Friends Night - 80 Participants
11/22/11	Gave Out 320 Thanksgiving Baskets to Needy Families
12/16/11	Before amd After Care Performance at Cramton Auditorium 900 Participants
12/19/11	Health Seminar – 30 Participants
1/10/12	Sabaru Library Book Donation 200 books Donated
1/18/12	Recognition of Fathers' Program 65 Participants
2/7/12	Parents, Family and Friends Night – 65 Participants
2/7/12	Black History Program at the Navy Yard – Theme "Black
	History in American Culture" Students performed at the Navy Yard
2/14/12	RIF Distribution
2/27/12	Read Across America
4/12/12	Parents Family and Friends Night – 50 Participants
4/13/12	Groundbreaking Ceremony for Eagle Center
4/23/12	Fourth Annual Fashion Show 300 Participants
5/4/12	Staff Retreat- Entire School Staff
5/9/12	Recognition of Mothers - 98 Participants
5/22/12	World Asthma Day Program – 16 Participants
6/1/12	Before and After Care Performance at Cramton Auditorium – 500 Participants
6/6/12	3 Grade Graduation – 300 participants
6/7/12	End of Year Field Trip – 300 Participants.
	PTO Meeting (6) – Averaged 40 Participants Per Meeting Dental Program – Over 400 Students Participated

Appendix T

	EAGLE ACADEMY: 5 YEAR BALANCE SHEET ANALYSIS											
		2008		2009		2010		2011		2012		
Assets												
Current Assets:												
Cash/Cash equivalents	S	109,725	\$	500,302	\$	954,321	S	650,524	\$	942,034		
Accounts receivable	\$	643,496	\$	619,055	\$	769,058	\$	1,339,976	\$	704,215		
Employee loans	\$	2,229	\$	-	\$	6,397	\$	16,984	\$	36,864		
Prepaid expenses	\$	28,248	\$	37,103	\$	73,035	\$	76,798	\$	151,459		
Total Current Assets	\$	783,698	\$	1,156,460	S	1,802,811	S	2,084,282	\$	1,834,572		
Noncurrent Assets:												
Property and equipment, net	\$	119,349	\$	228,162	\$	425,221	\$	897,107	S	8,380,788		
Security Deposits	S	70,243	\$	95,033	S	96,118	\$	101,118	\$	103,033		
Total Noncurrent Assets	\$	189,592	\$	323,195	\$	521,339	\$	998,225	S	8,483,821		
Total assets	\$	973,290	\$	1,479,655	\$	2,324,150	\$	3,082,507	\$	10,318,393		
Liabilities and Net Assets												
Current liabilities:												
Accounts payable and accrued expenses	s	311,118	S	390,406	\$	628,191	s	675,876	s	3,773,618		
Sublease deposit	s	5,052	S	5,052	S	5,052	S		s			
Deferred revenue	S	-	S	139,767	S	-	S	56,112	S	99,043		
Current portion of long-term debt	S	97,000	S	-	S	-	S	-	S	-		
Total current liabilities	S	413,170	S	535,225	S	633,243	S	731,988	S	3,872,661		
Noncurrent liabilities:												
Long-term debt, net	S	14,916	S	-	\$	-	S	-	S	2,959,387		
Total liabilities	S	428,086	\$	535,225	S	633,243	S	731,988	\$	6,832,048		
Net Assets:												
Net Income	S	455,911	S	399,226	\$	746,477	S	659,612	S	1,135,826		
Beg. Net Assets	S	89,293	S	545,204	\$	944,430	S	1,690,907	S	2,350,519		
Total Net Assets (Ending Net Assets)	S	545,204	S	944,430	S	1,690,907	S	2,350,519	S	3,486,345		
Total liabilities and net assets	S	973,290	S	1,479,655	S	2,324,150	S	3,082,507	\$	10,318,393		
Long-term debt/ Total Equity ratio:		0.03		_		_		_		0.85		
Net-working capital:	s	370,528	s	621,235	s	1,169,568	s	1,352,294	s	(2,038,089)		
Liquidity ratio:	-	1.90		2.16		2.85		2.85		0.47		

		2008		2009		2010		2011		2012
Revenue:										
Support and revenue:										
Fees and grants from government agencies	\$	4,947,795	S	5,944,171	\$	7,992,333	S	9,598,251	S	11,961,814
Sublease revenue	\$	107,450	S	81,970	S	69,767	S	5,052	S	_
Other Income	S	715,572	S	344,153	S	320,495	S	330,576	S	566,219
Total revenue	s	5,770,817	s	6,370,294	S	8,382,595	s	9,933,879	S	12,528,033
Expenses:										
Personnel costs	\$	2,753,178	S	3,449,518	\$	4,738,190	S	6,129,134	\$	7,188,805
Direct student costs	\$	435,385	S	404,943	S	571,207	S	625,471	\$	967,834
Occupancy expenses	S	1,490,213	\$	1,319,513	S	1,501,704	S	1,653,988	\$	1,922,571
General and office expenses	\$	636,130	S	797,094	\$	825,017	\$	865,674	\$	1,312,997
Total expenses	S	5,314,906	S	5,971,068	S	7,636,118	S	9,274,267	S	11,392,207
Net Income	s	455,911	\$	399,226	\$	746,477	S	659,612	\$	1,135,826
Beginning Net Assets	\$	89,293	S	545,204	S	944,430	S	1,690,907	S	2,350,519
Total Net Assets (Year End Balance)	\$	545,204	\$	944,430	S	1,690,907	\$	2,350,519	\$	3,486,345
Profit margin		8%		6%		9%		7%		9%
Personnel Costs/Total Revenue		48%		54%		57%		62%		57%
Direct Student Cost/Total Revenue		8%		6%		7%		6%		8%
Occupancy expenses/Total Revenue		11%		13%		10%		9%		10%
General and office expenses/Total Revenue		11%		13%		10%		9%		10%

Personnel costs (FY2008-FY2012 averages)	55%
Direct student costs (FY2008-FY2012 averages)	7%
Occupancy expenses (FY2008-FY2012 averages)	11%
General and office expenses (FY2008-FY2012 averages)	11%